

B.C. HIV/AIDS Drug Treatment Program

Monthly Report

September 2022





© 2022 BC Centre for Excellence in HIV/AIDS

DISCLAIMER: This document is published by the British Columbia Centre for Excellence in HIV/AIDS (BC-CfE) as an overview of the activities of the BC-CfE's Drug Treatment Program. All information is generated from a live database maintained by the BC-CfE that houses data for clinical and virological outcome studies of patients receiving antiretroviral therapy.

This database is updated on a regular basis. Figures and tables provided in this Monthly Report represent the best estimates available at the time this document was generated.

Please be advised that information provided in this document is provided in good faith and is derived from sources believed to be accurate and up-to-date at the report's date of publication. The BC Centre for Excellence in HIV/AIDS nevertheless reserves the right to update this information at any time.

Information provided here at this time, is being provided freely, and no kind of agreement or contract is created between you and the authors. The authors cannot be responsible for any violations should you reproduce or republish the information contained herein.

Please note that the figures and graphs in this document are best viewed in colour.

BC Centre for Excellence in HIV/AIDS Drug Treatment Program

St. Paul's Hospital 687 - 1081 Burrard Street Vancouver, BC V6Z 1Y6

Tel: 604.806.8515 Fax: 604.806.9044

Physician Drug Hotline: 1.800.665.7677

St. Paul's Hospital Pharmacy Hotline: 1.888.511.6222

Website: www.bccfe.ca Email: info@bccfe.ca

Funding for the BC Centre for Excellence in HIV/AIDS is provided through Pharmacare and the Provincial Health Services Authority (PHSA)







EXECUTIVE SUMMARY

A key component of the BC Centre for Excellence in HIV/AIDS' (BC-CfE) mandate is to monitor the impact of HIV/AIDS in British Columbia. The BC-CfE provides essential information to local health authorities, treating physicians, and the community at large on an ongoing basis. The HIV/AIDS Drug Treatment Program (DTP) Update is one example of the BC-CfE's commitment to HIV-infected persons throughout the Province of British Columbia.

The DTP distributes anti-HIV drugs at no cost to eligible British Columbians. The DTP Update provides an important overview of available anti-HIV drugs, common drug combinations and distribution of active DTP participants throughout the province.

DTP participants are typically followed at three-monthly intervals at which time routine blood sampling is performed. Information from all recipients is entered into a database, providing data for clinical and virological outcome studies of patients receiving antiretroviral therapy. These studies form the basis of ongoing revisions to the BC-CfE's treatment guidelines.







TABLE OF CONTENTS

1. List of Figures

- 1.1 Distribution of males and females on antiretroviral therapy in British Columbia by Health Authority
- 1.2 Distribution of Participants in HIV/AIDS Drug Treatment Program by Regimen Category
- 1.3 Percent Distribution of Participants in HIV/AIDS Drug Treatment Program by Regimen Category
- 1.4 BC-CfE Enrolment: Net Number of New Antiretroviral Participants
- 1.5 BC-CfE Enrolment: New Antiretroviral Participants
- 1.6 Percent Distribution of Active Participants by CD4 Count
- 1.7 Percent Distribution of Inactive Participants by CD4 Count
- 1.8 Active and Inactive Participants
- 1.9 Percent Distribution of Participants on ARV Therapy by Number of Drugs
- 1.10 Distribution of Participants on Nucleoside/Nucleotide Analogues by Ingredient
- 1.11 Distribution of Participants on Nucleoside/Nucleotide Analogues at the time of first start of ARV Therapy by Ingredient
- 1.12 Distribution of Participants on Protease Inhibitor by Ingredient
- 1.13 Distribution of Participants on Protease Inhibitor at the time of first start of ARV Therapy by Ingredient
- 1.14 Distribution of Participants on Non-Nucleosides by Ingredient
- 1.15 Distribution of Participants on Non-Nucleosides at the time of first start of ARV Therapy by Ingredient
- 1.16 Distribution of Participants on Entry/Integrase Inhibitors by Ingredient
- 1.17 Distribution of Participants on Entry/Integrase Inhibitors at the time of first start of ARV Therapy by Ingredient
- 1.18 Baseline CD4 for Antiretroviral First Starts
- 1.19 DTP Participants with PVL Measurement within previous five years, and never on ART
- 1.20 Cumulative Resistance Testing Results by Resistance Category
- 1.21 Percent of Participants ever on ARV Resistance Testing Results by Resistance Category

2. List of Tables

- 2.1 Duration of ARV treatment in the Province of BC, 1987-2022 (for HIV+ persons currently on treatment)
- 2.2 Median Viral Load and CD4 for Active patients in Drug Treatment Program
- 2.3 Median Viral Load and CD4 for Inactive patients in Drug Treatment Program
- 2.4 BC-CfE Enrolment
- 2.5 Percent Distribution of Participants on ARV Therapy by Number of Drugs
- 2.6 Number of Participants on Nucleoside/Nucleotide Analogues by Ingredient
- 2.7 Number of Participants on Protease Inhibitor by Ingredient
- 2.8 Number of Participants on Non-Nucleosides by Ingredient
- 2.9 Number of Participants on Entry/Integrase Inhibitors by Ingredient
- 2.10 Distribution of Participants in HIV/AIDS Drug Treatment Program by Regimen Category
- 2.11 Baseline CD4 for Antiretroviral First Starts
- 2.12 DTP Participants with PVL Measurement within previous five years, and never on ART







Table of Contents, cont'd...

3. Health Authority Maps

- 3.1 Distribution of HIV/AIDS Drug Treatment Program Active Participants
- 3.2 Interior Health Authority & Kelowna
- 3.3 Fraser Health Authority & Surrey
- 3.4 Vancouver Coastal Health Authority & Vancouver
- 3.5 Vancouver Island Health Authority & Victoria
- 3.6 Northern Health Authority & Prince George

4. Health Authority Tables

INTERIOR HEALTH

- 4.1 Distribution of Participants in BC-CfE Registries by Age and Sex at birth
- 4.2 Distribution of Participants in BC-CfE Registries by Treatment Duration
- 4.3 Distribution of ARV Prescribers in BC-CfE Registries

FRASER HEALTH

- 4.4 Distribution of Participants in BC-CfE Registries by Age and Sex at birth
- 4.5 Distribution of Participants in BC-CfE Registries by Treatment Duration
- 4.6 Distribution of ARV Prescribers in BC-CfE Registries

VANCOUVER COASTAL

- 4.7 Distribution of Participants in BC-CfE Registries by Age and Sex at birth
- 4.8 Distribution of Participants in BC-CfE Registries by Treatment Duration
- 4.9 Distribution of ARV Prescribers in BC-CfE Registries

VANCOUVER ISLAND

- 4.10 Distribution of Participants in BC-CfE Registries by Age and Sex at birth
- 4.11 Distribution of Participants in BC-CfE Registries by Treatment Duration
- 4.12 Distribution of ARV Prescribers in BC-CfE Registries

NORTHERN HEALTH

- 4.13 Distribution of Participants in BC-CfE Registries by Age and Sex at birth
- 4.14 Distribution of Participants in BC-CfE Registries by Treatment Duration
- 4.15 Distribution of ARV Prescribers in BC-CfE Registries

ABORIGINAL

4.16 Distribution of Indigenous Participants in BC-CfE Registries by Health Service Delivery Area and Sex at birth

5. Appendix

5.1 Drug Names and Definitions



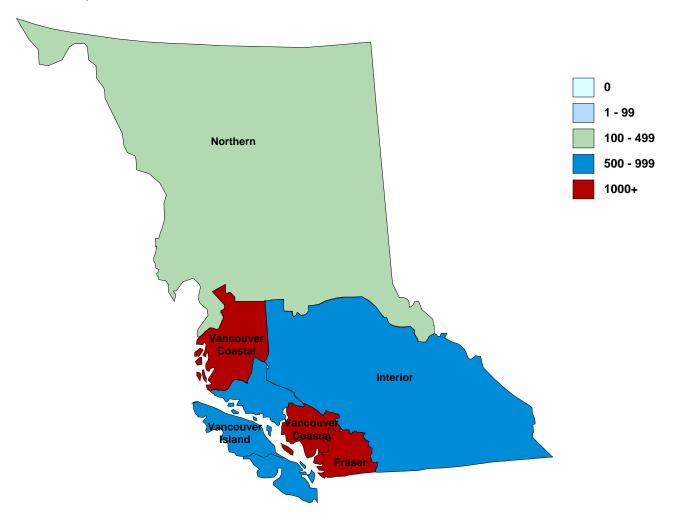




1.1 Distribution of males and females on antiretroviral therapy in British Columbia by Health Authority

September 2022

N = 7451



Health Authority	Male	Female	All	
FRASER	1479	445	1924	
INTERIOR	439	112	551	
NORTHERN	147	76	223	
VANCOUVER COASTAL	3306	438	3744	
VANCOUVER ISLAND	813	165	978	
	6184	1236	7420	
		Unknown/not stated:	31	
		Total:	7451	

Definitions:

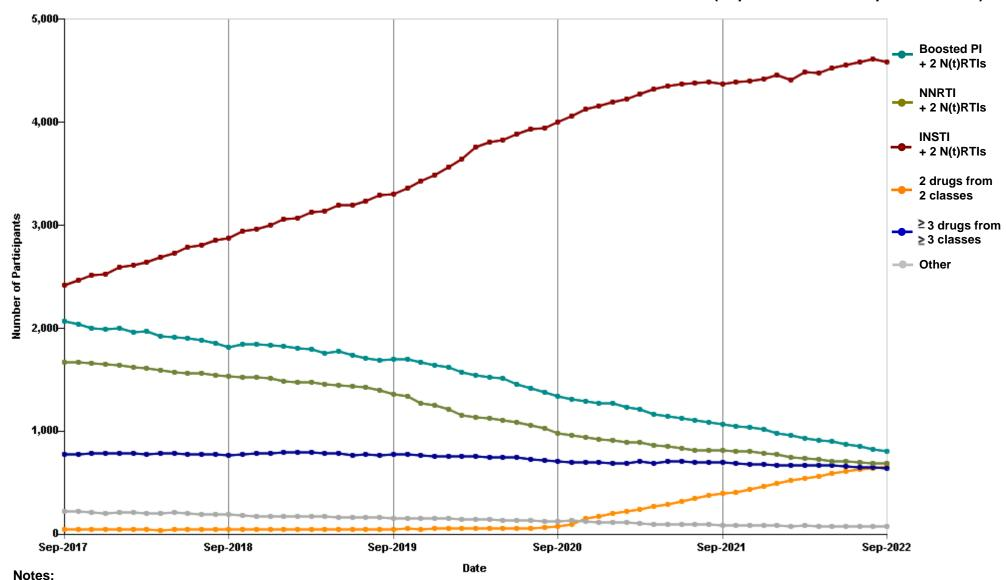
On antiretroviral therapy defined as being on treatment in the current month
Unknown/not stated defined as being on treatment in the current month, and city of residence unknown
Male & Female refer to Sex at birth







1.2 Distribution of Participants in HIV/AIDS Drug Treatment Program by Regimen Category (September 2017 - September 2022)



BRITISH COLUMBIA

in HIV/AIDS

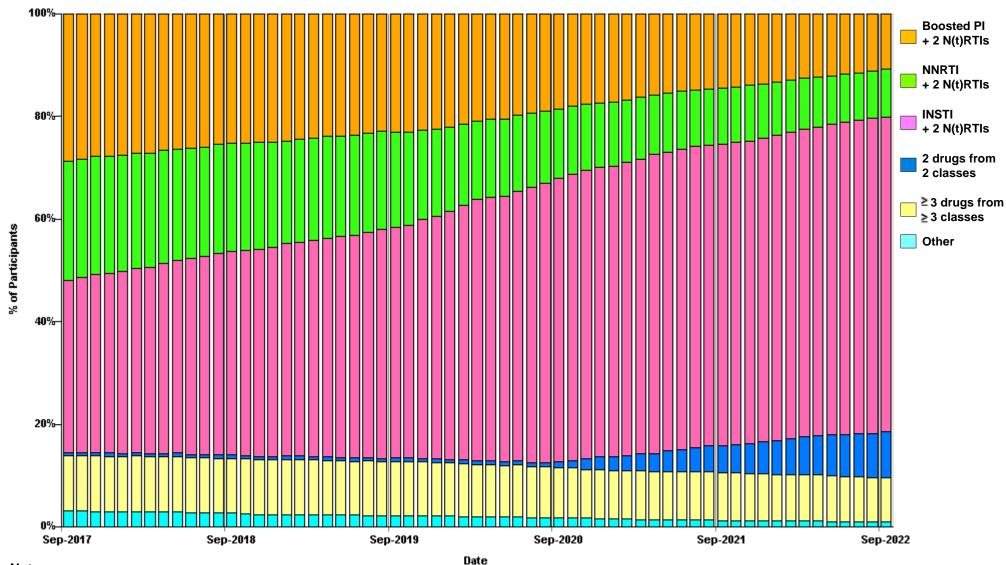
CENTRE for EXCELLENCE

Providence
HEALTH CARE
How you want to be treated.



Regimen categories may contain a small number of participants with undetermined regimen, due to medication change(s) within the month

1.3 Percent Distribution of Participants in HIV/AIDS Drug Treatment Program by Regimen Category (September 2017 - September 2022)



Notes:

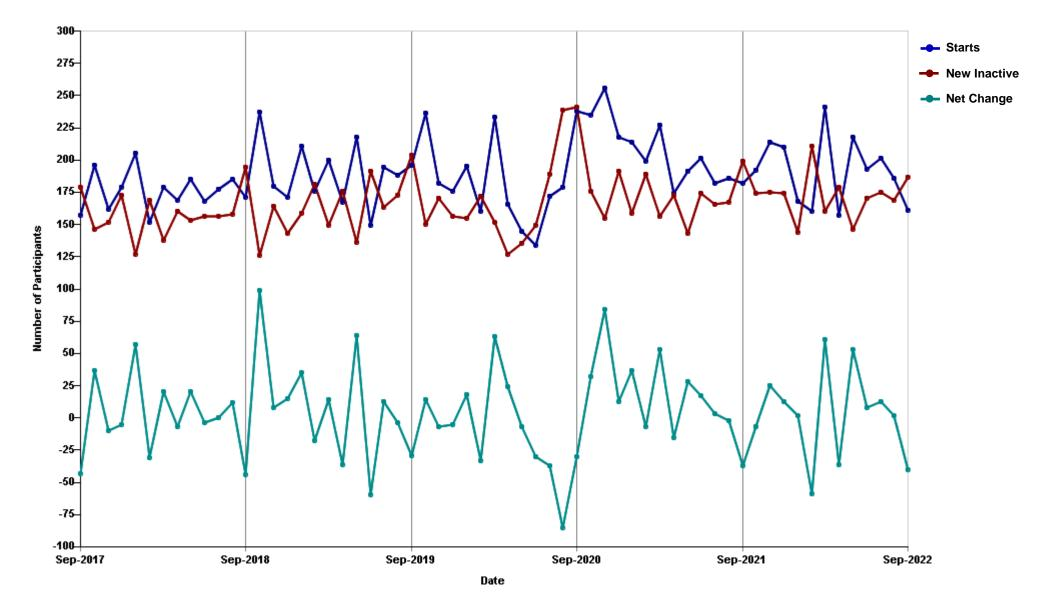
Regimen categories may contain a small number of participants with undetermined regimen, due to medication change(s) within the month







I.4 BC-CfE Enrolment: Net Number of New Antiretroviral Participants (September 2017 - September 2022)

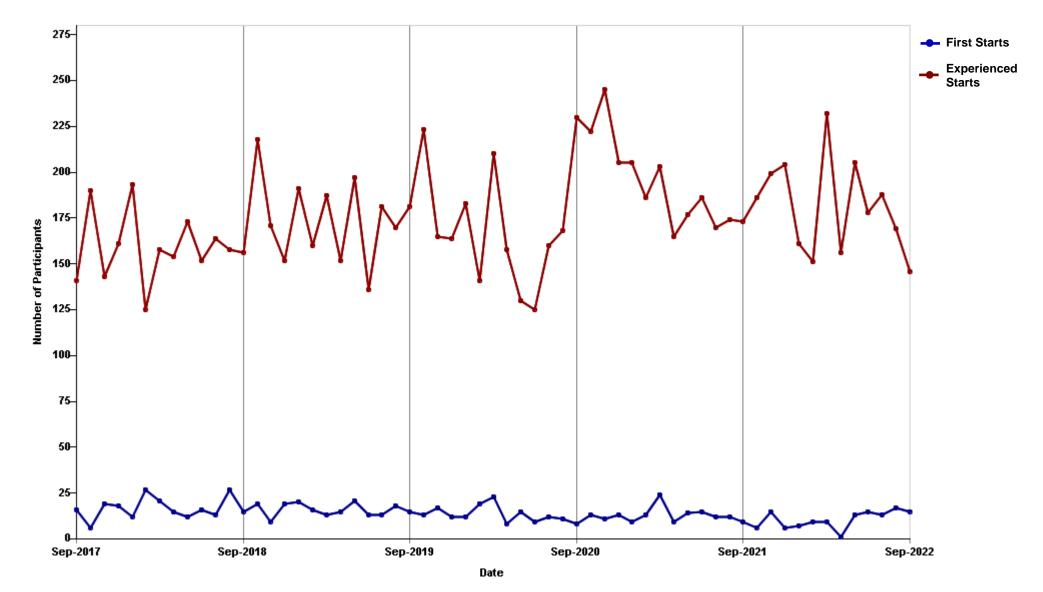








1.5 BC-CfE Enrolment: New Antiretroviral Participants (September 2017 - September 2022)

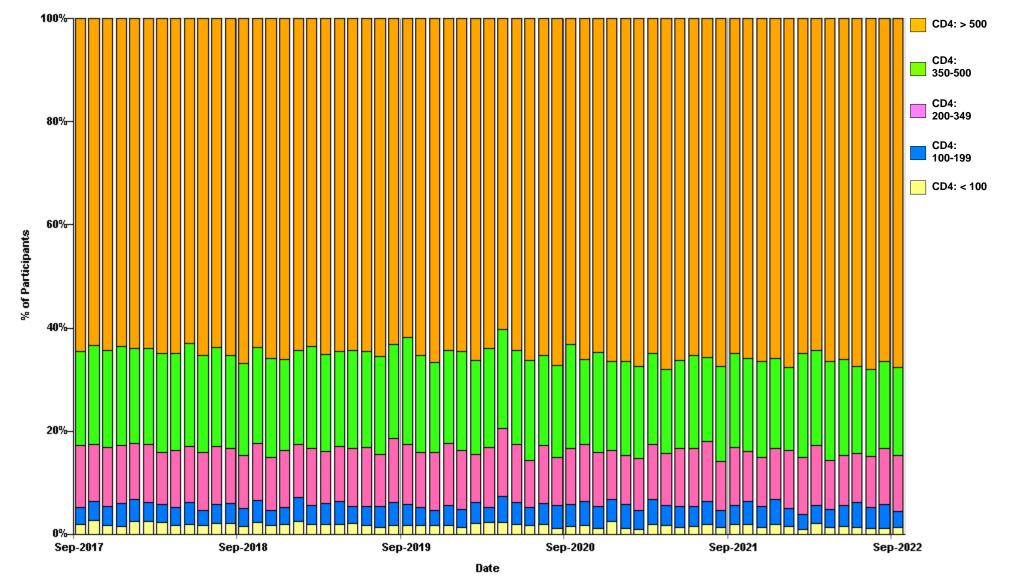








1.6 Percent Distribution of Active Participants by CD4 Count (September 2017 - September 2022)

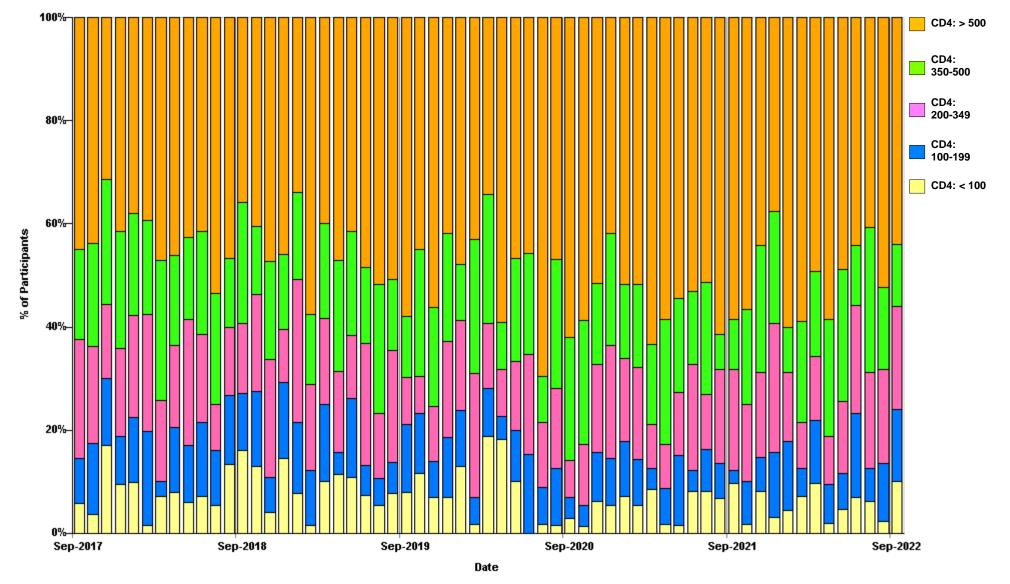








1.7 Percent Distribution of Inactive Participants by CD4 Count (September 2017 - September 2022)

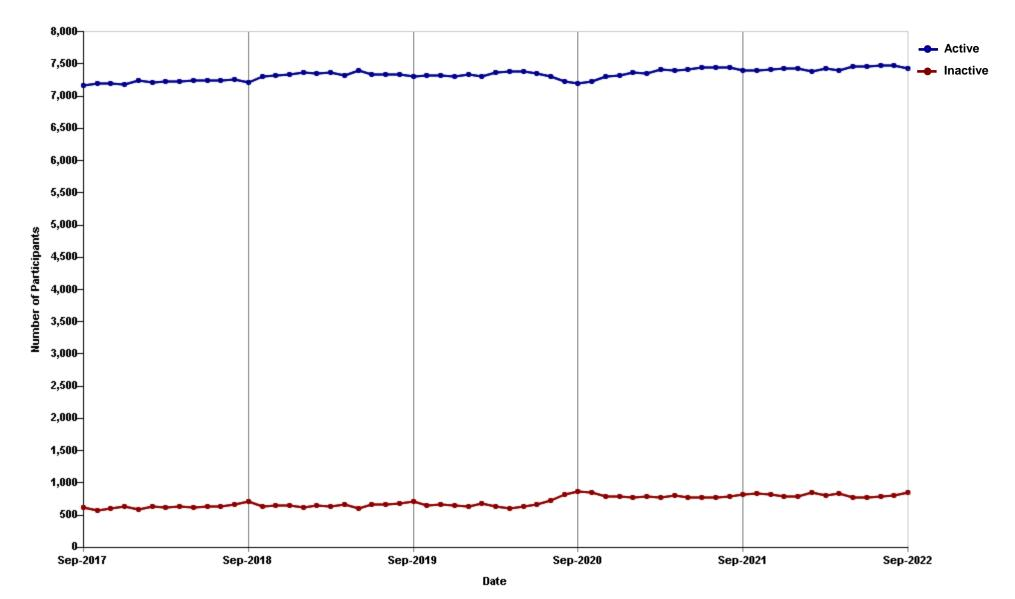








I.8 Active and Inactive Participants (September 2017 - September 2022)

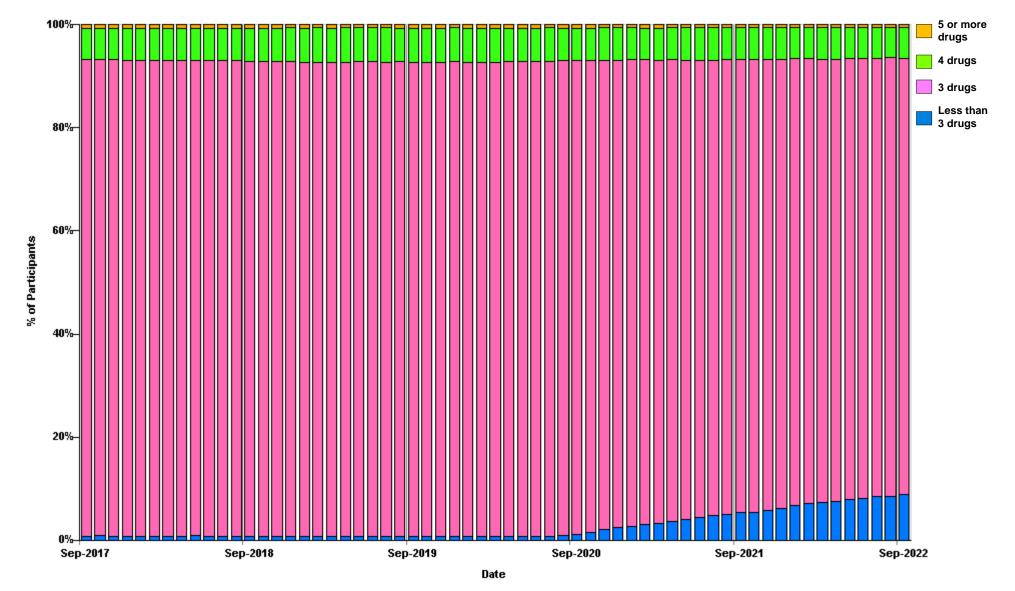








1.9 Percent Distribution of Participants on ARV Therapy by Number of Drugs (September 2017 - September 2022)

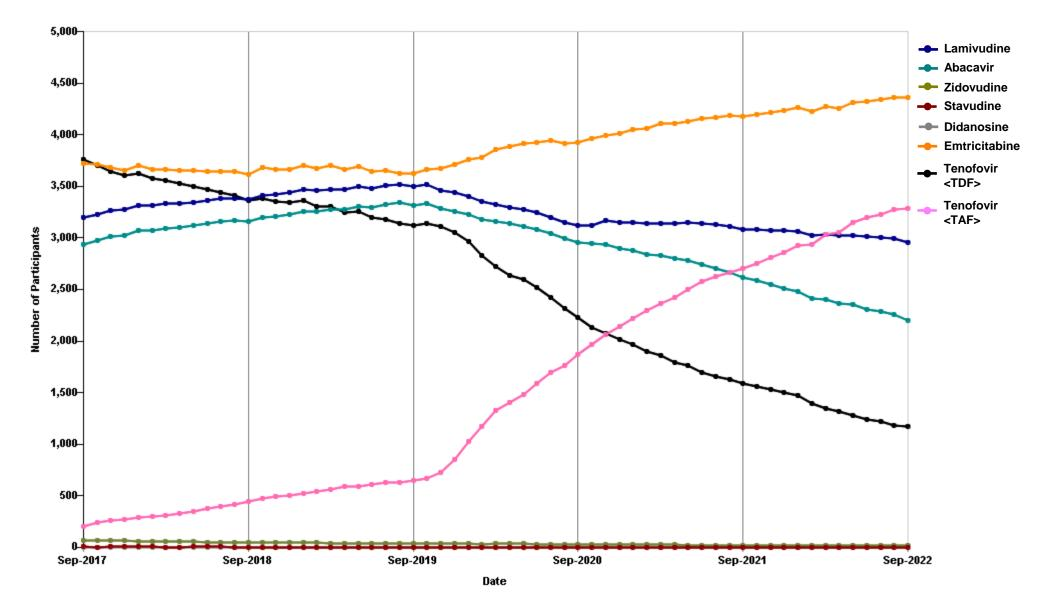








1.10 Distribution of Participants on Nucleoside/Nucleotide Analogues by INGREDIENT (September 2017 - September 2022)



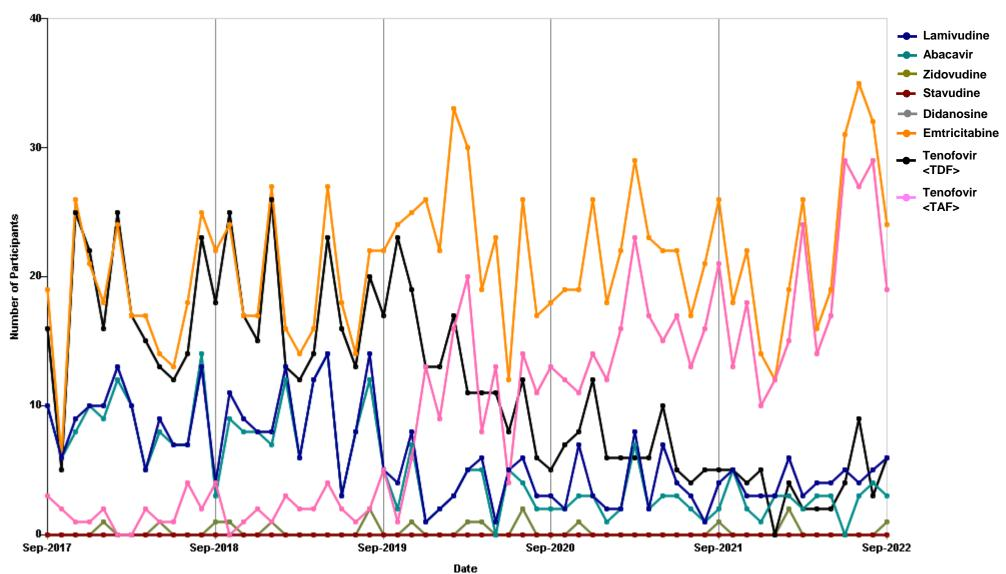






1.11 Distribution of Participants on Nucleoside/Nucleotide Analogues at the time of first start of ARV Therapy by INGREDIENT

(September 2017 - September 2022)

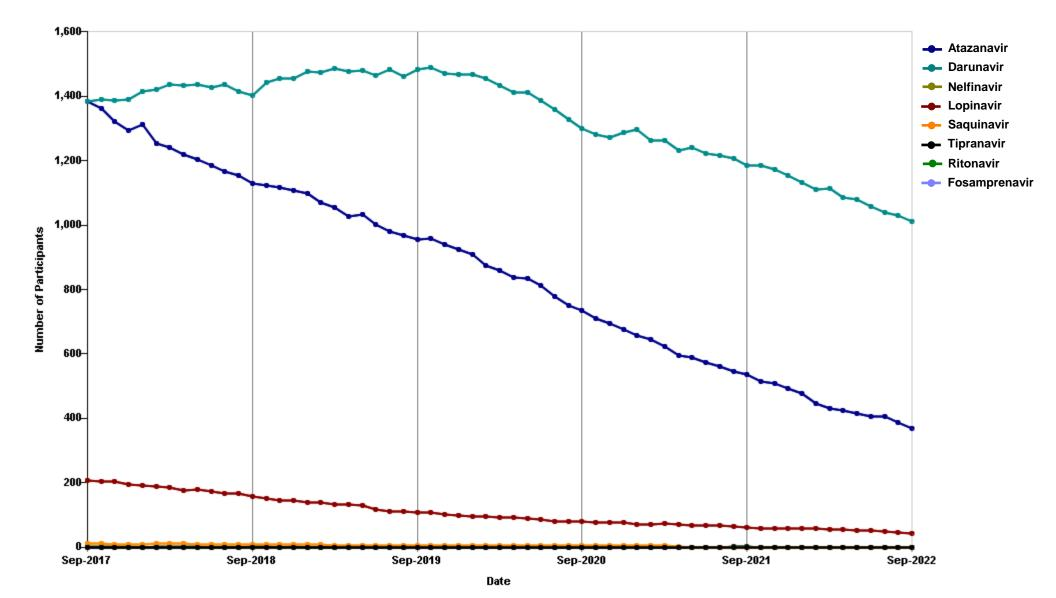








1.12 Distribution of Participants on Protease Inhibitor by INGREDIENT (September 2017 - September 2022)



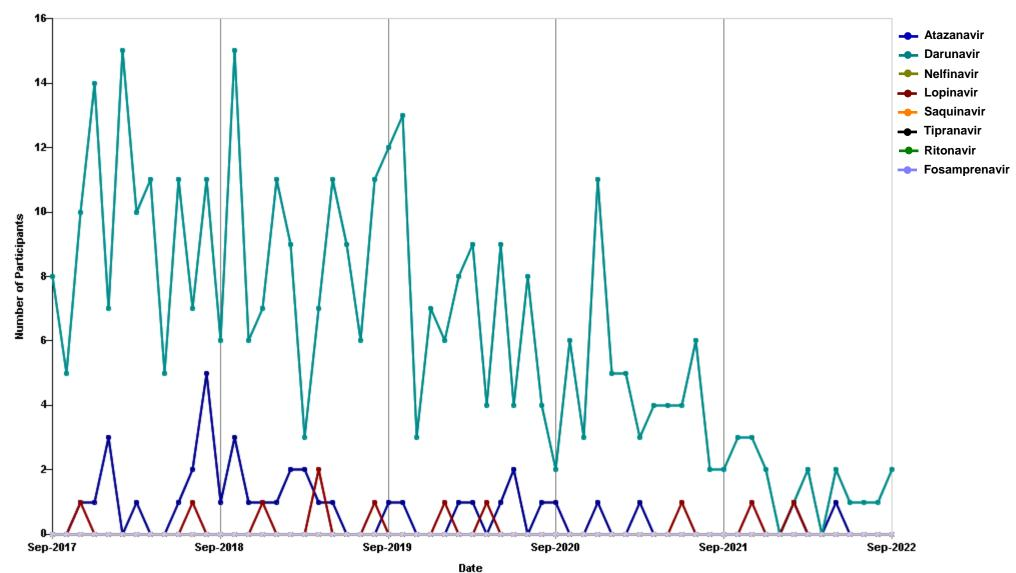






1.13 Distribution of Participants on Protease Inhibitor at the time of first start of ARV Therapy by INGREDIENT

(September 2017 - September 2022)

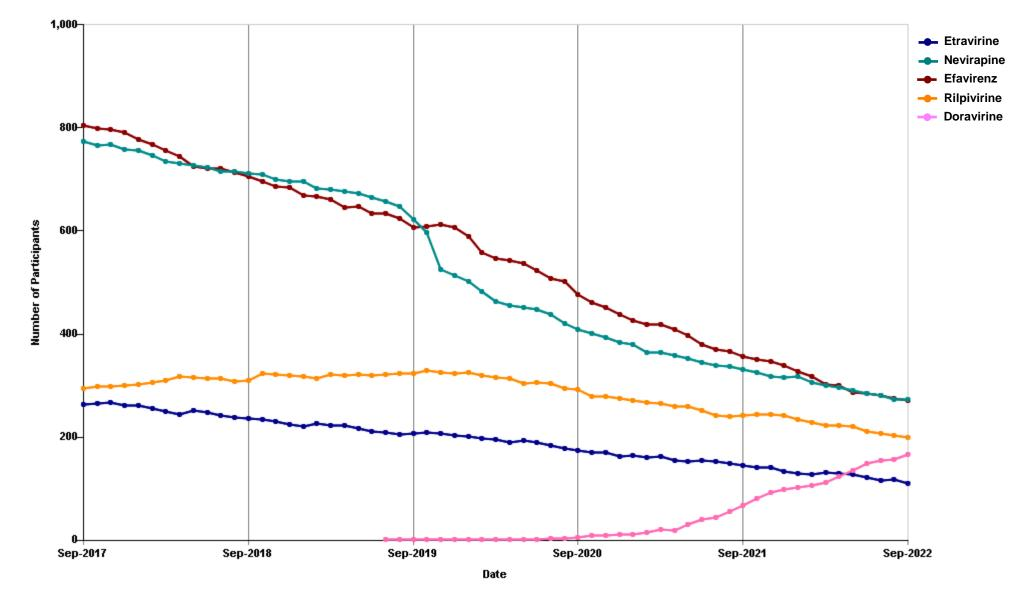








1.14 Distribution of Participants on Non-Nucleosides by INGREDIENT (September 2017 - September 2022)



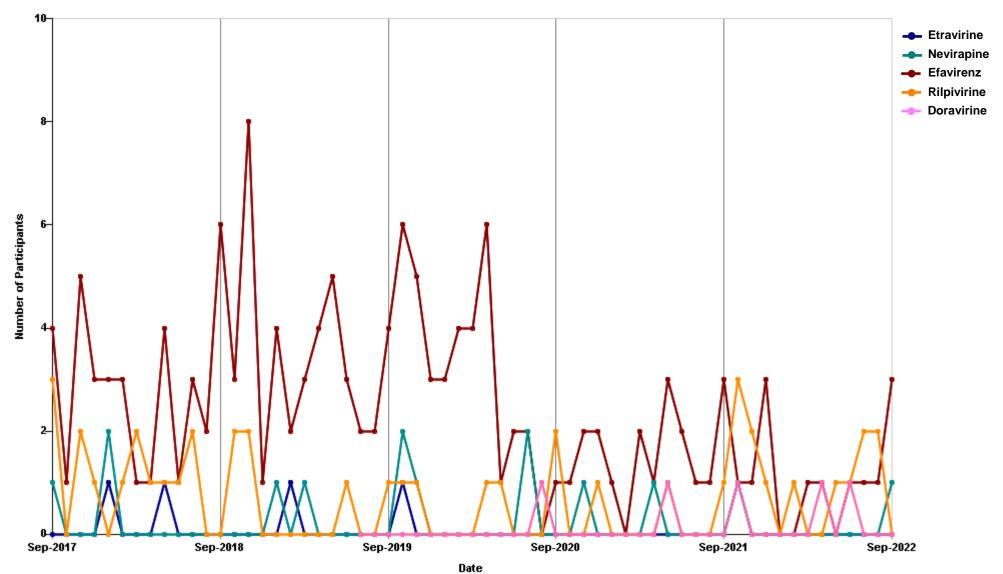






1.15 Distribution of Participants on Non-Nucleosides at the time of first start of ARV Therapy by INGREDIENT

(September 2017 - September 2022)

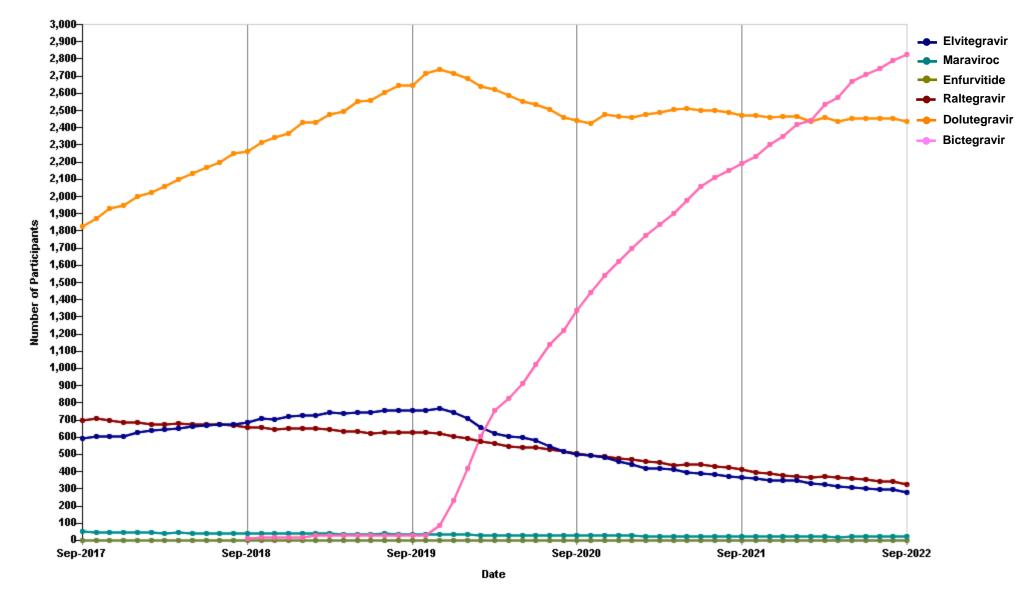








1.16 Distribution of Participants on Entry/Integrase Inhibitors by INGREDIENT (September 2017 - September 2022)



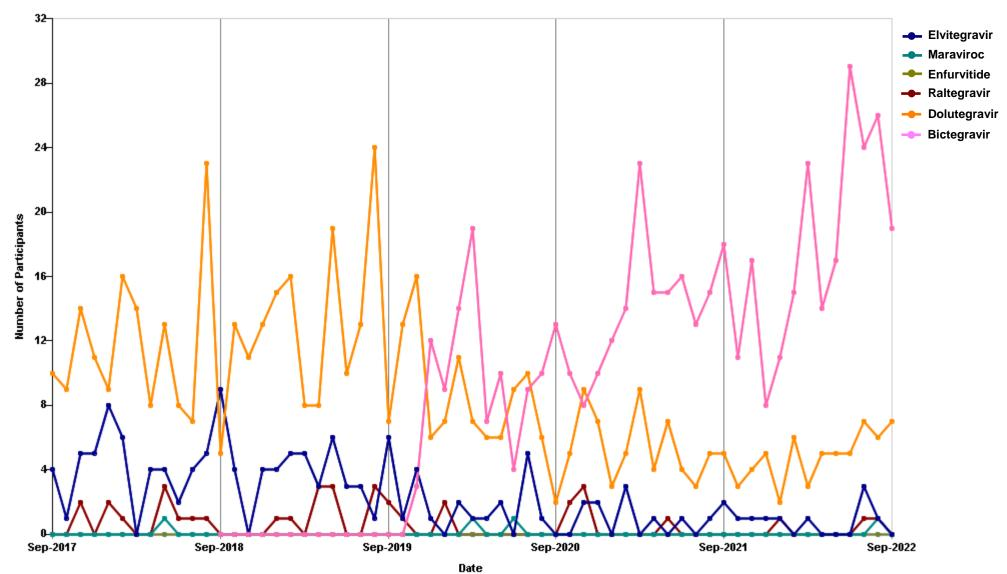






1.17 Distribution of Participants on Entry/Integrase Inhibitors at the time of first ARV Therapy by INGREDIENT

(September 2017 - September 2022)

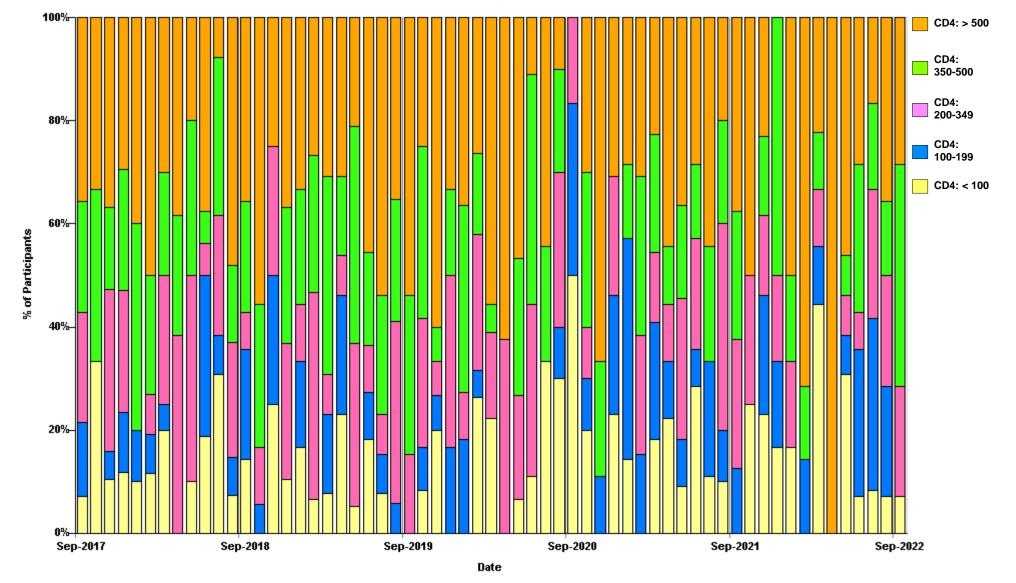








1.18 Baseline CD4 for Antiretroviral First Starts (September 2017 - September 2022)

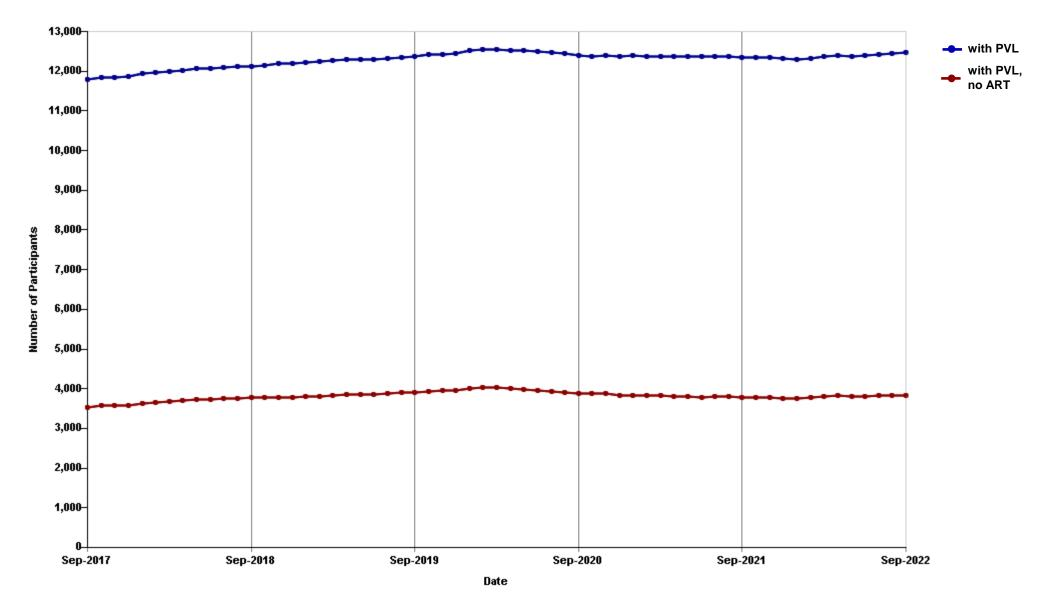








1.19 DTP Participants with PVL Measurement within previous five years, and never on ART (September 2017 - September 2022)

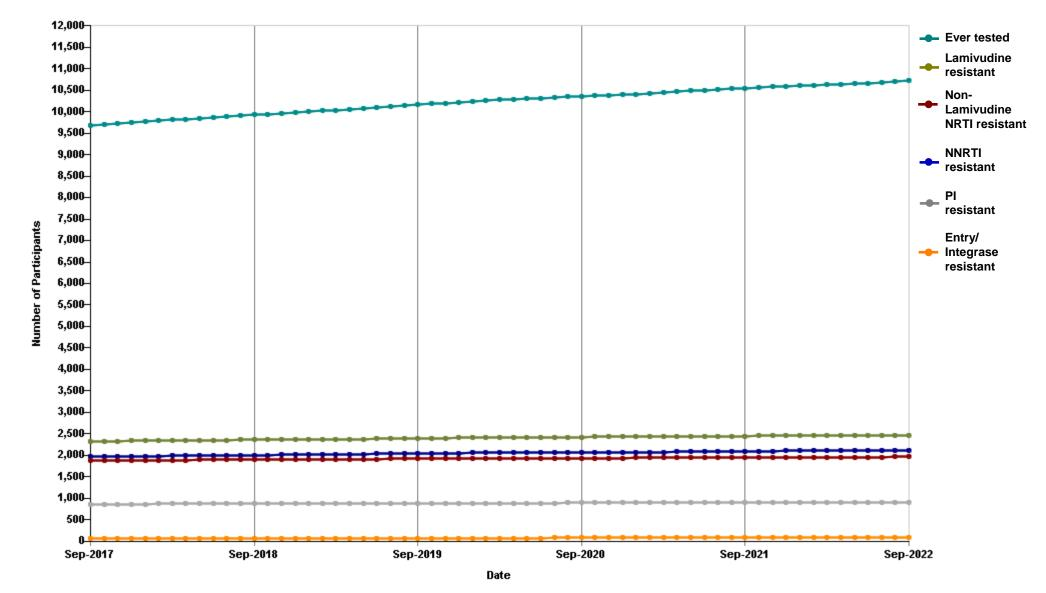








1.20 Cumulative Resistance Testing Results by Resistance Category (September 2017 - September 2022)

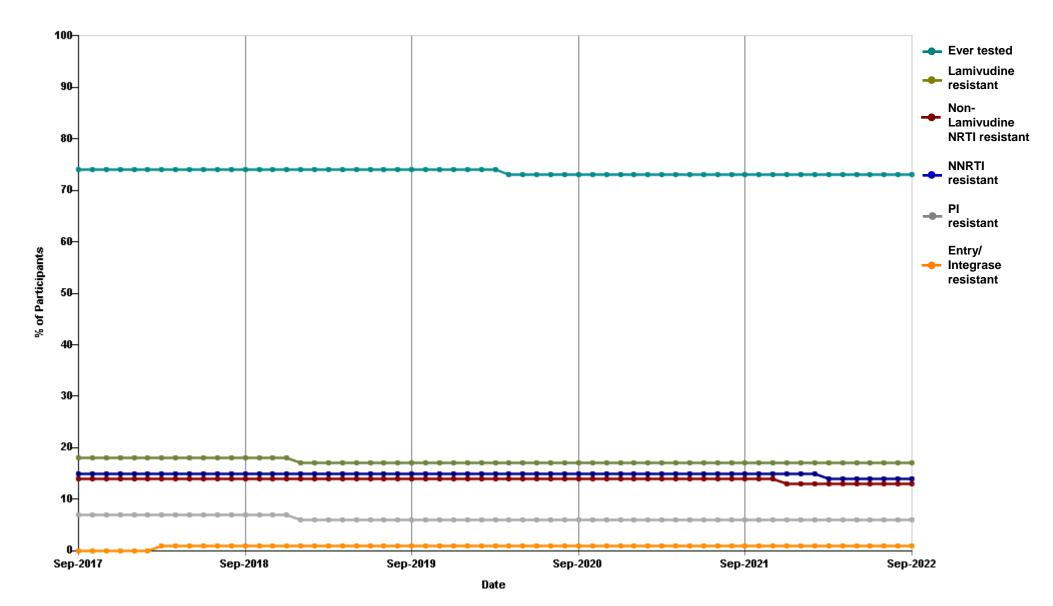








1.21 Percent of Participants ever on ARV - Resistance Testing Results by Resistance Category (September 2017 - September 2022)









2.1 Duration of ARV treatment in the Province of BC, 1987-2022 (for HIV+ persons currently on treatment)

Start Year	Duration (years) Median	Male	Female	All	Curr (n)	rent CD4 Median		nt PVL Median	Current ARV Median
1987	31	4	0	4	1	790	4	<40	4
1988	31	5	0	5	3	340	5	<40	3
1989	29	50	1	51	24	530	50	<40	3
1990	28	52	1	53	32	555	52	<40	3
1991	28	37	2	39	18	540	36	<40	3
1992	28	55	5	60	22	630	56	<40	3
1993	27	119	14	133	77	560	124	<40	3
1994	25	70	13	83	43	460	74	<40	3
1995	26	124	18	142	79	490	130	<40	3
1996	24	300	47	347	189	580	319	<40	3
1997	22	258	31	289	166	630	265	<40	3
1998	21	184	41	225	140	550	205	<40	3
1999	21	148	38	186	114	595	166	<40	3
2000	21	115	30	145	86	600	132	<40	3
2001	20	112	23	135	78	510	126	<40	3
2002	19	121	25	146	94	570	137	<40	3
2003	19	134	25	159	99	630	146	<40	3
2004	18	146	34	180	118	595	165	<40	3
2005	17	175	38	213	128	630	183	<40	3
2006	16	163	41	204	123	630	183	<40	3
2007	15	220	44	264	160	670	235	<40	3
2008	14	272	60	332	213	640	296	<40	3
2009	13	288	64	352	211	630	310	<40	3
2010	12	250	63	313	206	676	289	<40	3
2011	11	307	69	376	237	710	334	<40	3
2012	10	261	60	321	199	720	287	<40	3
2013	9	246	65	311	194	700	277	<40	3
2014	8	269	46	315	184	745	291	<40	3
2015	7	264	41	305	196	690	280	<40	3
2016	6	248	49	297	186	670	257	<40	3
2017	5	210	33	243	159	680	218	<40	3
2018	4	184	51	235	152	760	216	<40	3

Definitions:

On treatment defined as being on ARV therapy in the specified month and not reported deceased **Duration** defined as cumulative years on ARV therapy, excluding periods of treatment interruption **Current CD4 and PVL tests** defined as tests done in the last 6 months (most recent) **Current ARV** defined as number of ARV drugs in the current regimen







2.1 Duration of ARV treatment in the Province of BC, 1987-2022 (for HIV+ persons currently on treatment)

Start Year	Duration (years) Median	Male	Female	All	Curi (n)	rent CD4 Median	Cur (n)	rent PVL Median	Current ARV Median
2019	3	220	41	261	180	650	237	<40	3
2020	2	182	54	236	173	690	212	<40	3
2021	1	201	35	236	151	590	218	<40	3
2022	0	201	37	238	195	610	227	<40	3
Total:		6195	1239	7434					

Definitions:

On treatment defined as being on ARV therapy in the specified month and not reported deceased **Duration** defined as cumulative years on ARV therapy, excluding periods of treatment interruption **Current CD4 and PVL tests** defined as tests done in the last 6 months (most recent) **Current ARV** defined as number of ARV drugs in the current regimen







2.2 Median Viral Load and CD4 for Active patients in Drug Treatment Program

MON-YYYY	# of patients	Median # of therapy days	# of patients with PVL test	Median PVL	# of patients with CD4 test	Median CD4
JAN-2021	7385	745	1942	<40	1393	630
FEB-2021	7378	748	1787	<40	1276	630
MAR-2021	7433	743	2015	<40	1429	620
APR-2021	7417	746	1828	<40	1324	636
MAY-2021	7452	742	1868	<40	1306	630
JUN-2021	7456	738	1880	<40	1355	610
JUL-2021	7460	744	1820	<40	1348	640
AUG-2021	7465	741	1981	<40	1354	630
SEP-2021	7432	750	1763	<40	1248	630
OCT-2021	7432	755	1855	<40	1292	630
NOV-2021	7446	750	2021	<40	1379	630
DEC-2021	7462	757	1543	<40	1043	630
JAN-2022	7465	756	1878	<40	1316	650
FEB-2022	7386	774	1803	<40	1258	620
MAR-2022	7458	766	1904	<40	1248	620
APR-2022	7420	778	1755	<40	1145	620
MAY-2022	7477	763	1998	<40	1300	620
JUN-2022	7482	759	1838	<40	1188	630
JUL-2022	7496	755	1761	<40	1132	643
AUG-2022	7497	758	1989	<40	1207	620
SEP-2022	7451	771	1788	<40	1050	640

Definitions:

Active patient defined as being on ARV treatment in the specified month

Therapy days defined as number of consecutive days on ARV treatment (most recent uninterrupted period)

PVL and CD4 tests defined as tests done in the specified month







2.3 Median Viral Load and CD4 for Inactive patients in Drug Treatment Program

MON-YYYY	# of patients	Median # days of off therapy	# of patients with PVL test	Median PVL	# of patients with CD4 test	Median CD4
JAN-2021	773	196	73	<40	56	525
FEB-2021	785	196	69	<40	56	510
MAR-2021	769	247	89	<40	71	630
APR-2021	803	255	73	<40	58	615
MAY-2021	780	271	73	<40	66	540
JUN-2021	778	261	65	57	49	540
JUL-2021	779	273	52	102	37	530
AUG-2021	785	262	53	<40	44	625
SEP-2021	829	227	64	<40	41	610
OCT-2021	832	240	79	<40	60	540
NOV-2021	816	263	78	<40	61	450
DEC-2021	796	248	48	<40	32	385
JAN-2022	788	273	55	<40	45	580
FEB-2022	858	233	73	<40	56	635
MAR-2022	802	285	94	<40	73	480
APR-2022	838	279	70	<40	53	550
MAY-2022	779	339	60	<40	43	490
JUN-2022	782	324	61	<40	43	400
JUL-2022	785	308	60	<50	32	460
AUG-2022	805	291	59	78	44	550
SEP-2022	860	230	70	<40	50	415

Definitions:

Inactive patient defined as not deceased, not being on ARV treatment in the specified month (but previously treated with ARVs), and had contact with program in past 5 years

Days off therapy defined as number of days elapsed since last ARV treatment

PVL and CD4 tests defined as tests done in the specified month







2.4 BC-CfE Enrolment

MON-YYYY	Currently on ARV Therapy	Currently off ARV Therapy	Deceased	First Starts	Experienced Starts	New Inactive	Net Change	Cumulative Patients
JAN-2021	7359	773	14	9	205	159	37	14210
FEB-2021	7352	785	15	13	186	189	-7	14234
MAR-2021	7405	769	15	24	203	156	53	14271
APR-2021	7390	803	13	9	165	173	-15	14296
MAY-2021	7418	780	14	14	177	143	28	14325
JUN-2021	7435	778	7	15	186	174	17	14351
JUL-2021	7438	779	9	12	170	166	3	14371
AUG-2021	7436	785	16	12	174	167	-2	14393
SEP-2021	7399	829	14	9	173	199	-37	14423
OCT-2021	7392	832	17	6	186	174	-7	14446
NOV-2021	7417	816	11	15	199	175	25	14472
DEC-2021	7430	796	22	6	204	174	13	14490
JAN-2022	7432	788	19	7	161	144	2	14505
FEB-2022	7373	858	8	9	151	211	-59	14530
MAR-2022	7434	802	16	9	232	160	61	14559
APR-2022	7398	838	11	1	156	179	-36	14579
MAY-2022	7451	779	13	13	205	146	53	14603
JUN-2022	7459	782	11	15	178	170	8	14640
JUL-2022	7472	785	10	13	188	175	13	14679
AUG-2022	7474	805	15	17	169	169	2	14717
SEP-2022	7434	860	13	15	146	187	-40	14747

Definitions:

Currently on ARV Therapy defined as being on ARV treatment in the specified month, and not deceased/moved out of BC

Currently off ARV Therapy defined as not being on ARV treatment in the specified month, not deceased/moved out of BC, but on ARVs in the past

Deceased defined as deceased in the specified month, and being on ARV treatment in the previous month

First Starts defined as starting ARV treatment in the specified month for the first time (ARV naive)

Experienced Starts defined as starting ARV treatment in the specified month, but previously being treated with ARVs

New Inactive defined as not being on ARV treatment in the specified month, not deceased/moved out of BC, but on ARV treatment in the previous month, and had contact with the program in the past 5 years

Net Change is defined as difference between ARV starts (First and Experienced) and ARV stops (Deceased/Moved out of BC and New Inactive)







2.5 Percent Distribution of Participants on ARV Therapy by Number of Drugs

MON-YYYY	Less than 3 Drugs	3 Drugs	4 Drugs	5 or more Drugs	All ARV	Less than 3 Drugs%	3 Drugs%	4 Drugs%	5 or more Drugs%	Total%
JAN-2021	205	6681	452	46	7384	2.78%	90.48%	6.12%	0.62%	100.00%
FEB-2021	226	6653	448	51	7378	3.06%	90.17%	6.07%	0.69%	100.00%
MAR-2021	249	6670	463	51	7433	3.35%	89.73%	6.23%	0.69%	100.00%
APR-2021	275	6644	454	44	7417	3.71%	89.58%	6.12%	0.59%	100.00%
MAY-2021	299	6640	465	48	7452	4.01%	89.10%	6.24%	0.64%	100.00%
JUN-2021	326	6613	471	46	7456	4.37%	88.69%	6.32%	0.62%	100.00%
JUL-2021	354	6590	470	46	7460	4.75%	88.34%	6.30%	0.62%	100.00%
AUG-2021	381	6571	471	42	7465	5.10%	88.02%	6.31%	0.56%	100.00%
SEP-2021	398	6525	462	47	7432	5.36%	87.80%	6.22%	0.63%	100.00%
OCT-2021	409	6517	460	46	7432	5.50%	87.69%	6.19%	0.62%	100.00%
NOV-2021	438	6508	457	43	7446	5.88%	87.40%	6.14%	0.58%	100.00%
DEC-2021	468	6492	457	45	7462	6.27%	87.00%	6.12%	0.60%	100.00%
JAN-2022	499	6468	455	43	7465	6.68%	86.64%	6.10%	0.58%	100.00%
FEB-2022	525	6371	445	45	7386	7.11%	86.26%	6.02%	0.61%	100.00%
MAR-2022	550	6408	455	45	7458	7.37%	85.92%	6.10%	0.60%	100.00%
APR-2022	567	6357	450	46	7420	7.64%	85.67%	6.06%	0.62%	100.00%
MAY-2022	597	6381	452	47	7477	7.98%	85.34%	6.05%	0.63%	100.00%
JUN-2022	614	6376	450	42	7482	8.21%	85.22%	6.01%	0.56%	100.00%
JUL-2022	634	6372	445	45	7496	8.46%	85.01%	5.94%	0.60%	100.00%
AUG-2022	643	6369	442	43	7497	8.58%	84.95%	5.90%	0.57%	100.00%
SEP-2022	663	6304	439	45	7451	8.90%	84.61%	5.89%	0.60%	100.00%

Definitions:

Number of Drugs is calculated as number of individual drugs in ARV Therapy (excluding low dose ritonavir used for boosting a protease inhibitor)







2.6 Number of Participants on Nucleoside/Nucleotide Analogues by INGREDIENT

		lamiv	udine			aba	cavir			zidovi	udine		te	nofovi	ir <taf></taf>		te	nofovi	r <tdf< th=""><th>-></th><th></th><th>emtric</th><th>itabine</th><th>)</th></tdf<>	->		emtric	itabine)
	Initia	al	All		Init	ial	All		Initi	al	All		Ini	tial	All		Init	ial	All		Init	ial	All	
JAN-2021	2	10%	3153	44%	1	5%	2880	40%	0	0%	28	0%	12	60%	2220 3	1%	6	30%	1963	27%	18	90%	4046	56%
FEB-2021	2	8%	3135	43%	2	8%	2843	39%	0	0%	27	0%	16	67%	2298 3	2%	6	25%	1900	26%	22	92%	4062	56%
MAR-2021	8	22%	3140	43%	7	19%	2832	39%	0	0%	24	0%	23	62%	2368 3	3%	6	16%	1859	26%	29	78%	4112	57%
APR-2021	2	8%	3137	43%	2	8%	2802	39%	0	0%	25	0%	17	68%	2422 3	3%	6	24%	1791	25%	23	92%	4104	57%
MAY-2021	7	24%	3150	43%	3	10%	2784	38%	0	0%	22	0%	15	52%	2497 3	4%	10	34%	1759	24%	22	76%	4131	57%
JUN-2021	4	15%	3137	43%	3	12%	2741	38%	0	0%	23	0%	17	65%	2574 3	5%	5	19%	1698	23%	22	85%	4153	57%
JUL-2021	3	15%	3126	43%	2	10%	2707	37%	0	0%	23	0%	13	65%	2626 3	6%	4	20%	1655	23%	17	85%	4166	57%
AUG-2021	1	5%	3109	43%	1	5%	2667	37%	0	0%	23	0%	16	73%	2660 3	6%	5	23%	1631	22%	21	95%	4182	57%
SEP-2021	4	13%	3078	42%	2	7%	2614	36%	1	3%	22	0%	21	70%	2707 3	7%	5	17%	1587	22%	26	87%	4178	57%
OCT-2021	5	22%	3082	42%	5	22%	2591	36%	0	0%	20	0%	13	57%	2755 3	8%	5	22%	1563	21%	18	78%	4196	58%
NOV-2021	3	12%	3071	42%	2	8%	2552	35%	0	0%	19	0%	18	72%	2812 3	9%	4	16%	1534	21%	22	88%	4216	58%
DEC-2021	3	18%	3067	42%	1	6%	2514	34%	0	0%	19	0%	10	59%	2861 3	9%	5	29%	1503	21%	14	82%	4237	58%
JAN-2022	3	20%	3064	42%	3	20%	2480	34%	0	0%	19	0%	12	80%	2922 4	0%	0	0%	1473	20%	12	80%	4262	58%
FEB-2022	6	24%	3019	42%	3	12%	2410	33%	2	8%	19	0%	15	60%	2939 4	1%	4	16%	1395	19%	19	76%	4225	58%
MAR-2022	3	10%	3034	41%	2	7%	2406	33%	0	0%	19	0%	24	83%	3029 4	1%	2	7%	1350	18%	26	90%	4272	58%
APR-2022	4	20%	3019	41%	3	15%	2366	33%	0	0%	19	0%	14	70%	3052 4	2%	2	10%	1313	18%	16	80%	4250	58%
MAY-2022	4	17%	3026	41%	3	13%	2354	32%	0	0%	18	0%	17	74%	3145 4	3%	2	9%	1282	17%	19	83%	4309	59%
JUN-2022	5	14%	3015	41%	0	0%	2309	31%	0	0%	19	0%	29	81%	3199 4	4%	4	11%	1237	17%	31	86%	4320	59%
JUL-2022	4	10%	3007	41%	3	8%	2285	31%	0	0%	19	0%	27	69%	3230 4	4%	9	23%	1218	17%	35	90%	4344	59%
AUG-2022	5	14%	2992	41%	4	11%	2262	31%	0	0%	18	0%	29	78%	3274 4	5%	3	8%	1179	16%	32	86%	4357	59%
SEP-2022	6	20%	2957	40%	3	10%	2198	30%	1	3%	18	0%	19	63%	3287 4	5%	6	20%	1177	16%	24	80%	4357	60%

Definitions:

Initial is defined as number of patients whose first ARV treatment with the BC-CfE DTP contains INGREDIENT; % is calculated as ratio of "Initial" and number of patients whose first treatment is of given CLASS All is defined as number of patients on ARV treatment which contains INGREDIENT; % is calculated as ratio of "All" and number of patients whose treatment is of given CLASS







2.7 Number of Participants on Protease Inhibitor by INGREDIENT

	fo	sampr	enavir			ataza	navir	daru	navir			lopina	avir			riton	avir			saqui	navir			tiprai	navir	
	Initi	al	All		Init	ial	All	Initial	All		Init	tial	All		Initi	ial	All		Initi	al	All		Initi	al	All	
JAN-2021	0	0%	1	0%	0	0%	656 32%	5 100%	1297	64%	0	0%	71	4%	0	0%	1	0%	0	0%	6	0%	0	0%	1	0%
FEB-2021	0	0%	1	0%	0	0%	644 33%	5 100%	1262	64%	0	0%	71	4%	0	0%	1	0%	0	0%	5	0%	0	0%	1	0%
MAR-2021	0	0%	1	0%	1	25%	622 32%	3 75%	1261	64%	0	0%	73	4%	0	0%	1	0%	0	0%	5	0%	0	0%	1	0%
APR-2021	0	0%	1	0%	0	0%	595 31%	4 100%	1230	65%	0	0%	72	4%	0	0%	1	0%	0	0%	2	0%	0	0%	1	0%
MAY-2021	0	0%	1	0%	0	0%	589 31%	4 100%	1239	65%	0	0%	69	4%	0	0%	1	0%	0	0%	1	0%	0	0%	1	0%
JUN-2021	0	0%	1	0%	0	0%	573 31%	4 80%	1221	66%	1	20%	69	4%	0	0%	1	0%	0	0%	1	0%	0	0%	1	0%
JUL-2021	0	0%	1	0%	0	0%	560 30%	6 100%	1216	66%	0	0%	68	4%	0	0%	1	0%	0	0%	0	0%	0	0%	1	0%
AUG-2021	0	0%	0	0%	0	0%	547 30%	2 100%	1205	66%	0	0%	66	4%	0	0%	2	0%	0	0%	0	0%	0	0%	1	0%
SEP-2021	0	0%	1	0%	0	0%	536 30%	2 100%	1184	66%	0	0%	61	3%	0	0%	2	0%	0	0%	0	0%	0	0%	1	0%
OCT-2021	0	0%	1	0%	0	0%	515 29%	3 100%	1183	67%	0	0%	59	3%	0	0%	1	0%	0	0%	0	0%	0	0%	1	0%
NOV-2021	0	0%	1	0%	0	0%	508 29%	3 75%	1171	68%	1	25%	58	3%	0	0%	1	0%	0	0%	0	0%	0	0%	1	0%
DEC-2021	0	0%	1	0%	0	0%	492 29%	2 100%	1152	68%	0	0%	58	3%	0	0%	1	0%	0	0%	0	0%	0	0%	1	0%
JAN-2022	0	0%	1	0%	0	0%	476 29%	0 0%	1132	68%	0	0%	60	4%	0	0%	1	0%	0	0%	0	0%	0	0%	1	0%
FEB-2022	0	0%	1	0%	1	33%	447 28%	1 33%	1110	69%	1	33%	60	4%	0	0%	1	0%	0	0%	0	0%	0	0%	1	0%
MAR-2022	0	0%	1	0%	0	0%	430 27%	2 100%	1113	70%	0	0%	57	4%	0	0%	1	0%	0	0%	0	0%	0	0%	1	0%
APR-2022	0	0%	1	0%	0	0%	424 27%	0 0%	1085	69%	0	0%	56	4%	0	0%	1	0%	0	0%	0	0%	0	0%	1	0%
MAY-2022	0	0%	1	0%	1	33%	417 27%	2 67%	1080	70%	0	0%	53	3%	0	0%	1	0%	0	0%	0	0%	0	0%	1	0%
JUN-2022	0	0%	1	0%	0	0%	407 27%	1 100%	1056	70%	0	0%	52	3%	0	0%	1	0%	0	0%	0	0%	0	0%	1	0%
JUL-2022	0	0%	1	0%	0	0%	405 27%	1 100%	1039	70%	0	0%	50	3%	0	0%	1	0%	0	0%	0	0%	0	0%	1	0%
AUG-2022	0	0%	1	0%	0	0%	386 26%	1 100%	1029	70%	0	0%	45	3%	0	0%	1	0%	0	0%	0	0%	0	0%	1	0%
SEP-2022	0	0%	0	0%	0	0%	368 26%	2 100%	1011	71%	0	0%	44	3%	0	0%	1	0%	0	0%	0	0%	0	0%	1	0%

Definitions:

Initial is defined as number of patients whose first ARV treatment with the BC-CfE DTP contains INGREDIENT; % is calculated as ratio of "Initial" and number of patients whose first treatment is of given CLASS

All is defined as number of patients on ARV treatment which contains INGREDIENT;
% is calculated as ratio of "All" and number of patients whose treatment is of given CLASS

Ritonavir - greater than 400 mg total daily dose







2.8 Number of Participants on Non-Nucleosides by INGREDIENT

		dora	virine			efav	irenz			etrav	/irine			nevira	apine			rilpiv	irine	
	Init	ial	All		Ini	tial	All		Init	ial	All		Ini	tial	All		Ini	tial	All	
JAN-2021	0	0%	11	1%	1	100%	426	34%	0	0%	164	13%	0	0%	379	30%	0	0%	272	22%
FEB-2021	0	0%	15	1%	0	0%	418	34%	0	0%	161	13%	0	0%	365	30%	0	0%	267	22%
MAR-2021	0	0%	21	2%	2	100%	419	34%	0	0%	162	13%	0	0%	365	30%	0	0%	266	22%
APR-2021	0	0%	20	2%	1	50%	409	34%	0	0%	155	13%	1	50%	359	30%	0	0%	260	22%
MAY-2021	1	20%	30	3%	3	60%	397	33%	0	0%	154	13%	0	0%	353	30%	1	20%	259	22%
JUN-2021	0	0%	41	4%	2	100%	379	32%	0	0%	155	13%	0	0%	345	30%	0	0%	251	22%
JUL-2021	0	0%	45	4%	1	100%	371	32%	0	0%	153	13%	0	0%	339	29%	0	0%	243	21%
AUG-2021	0	0%	56	5%	1	100%	366	32%	0	0%	150	13%	0	0%	337	29%	0	0%	241	21%
SEP-2021	0	0%	67	6%	3	75%	357	31%	0	0%	146	13%	0	0%	332	29%	1	25%	242	21%
OCT-2021	1	14%	81	7%	1	14%	350	31%	1	14%	142	12%	1	14%	326	29%	3	43%	244	21%
NOV-2021	0	0%	92	8%	1	33%	346	30%	0	0%	142	13%	0	0%	318	28%	2	67%	244	21%
DEC-2021	0	0%	98	9%	3	75%	340	30%	0	0%	134	12%	0	0%	316	28%	1	25%	243	22%
JAN-2022	0	0%	103	9%	0	0%	328	30%	0	0%	130	12%	0	0%	317	29%	0	0%	235	21%
FEB-2022	0	0%	106	10%	0	0%	317	29%	0	0%	127	12%	0	0%	306	28%	1	100%	228	21%
MAR-2022	0	0%	113	11%	1	100%	303	28%	0	0%	132	12%	0	0%	301	28%	0	0%	222	21%
APR-2022	1	50%	124	12%	1	50%	301	28%	0	0%	130	12%	0	0%	297	28%	0	0%	223	21%
MAY-2022	0	0%	136	13%	0	0%	287	27%	0	0%	128	12%	0	0%	290	27%	1	100%	220	21%
JUN-2022	1	33%	149	14%	1	33%	284	27%	0	0%	122	12%	0	0%	285	27%	1	33%	211	20%
JUL-2022	0	0%	155	15%	1	33%	280	27%	0	0%	117	11%	0	0%	280	27%	2	67%	207	20%
AUG-2022	0	0%	157	15%	1	33%	275	27%	0	0%	119	12%	0	0%	274	27%	2	67%	204	20%
SEP-2022	0	0%	167	16%	3	75%	272	27%	0	0%	110	11%	1	25%	274	27%	0	0%	200	20%

Definitions:

Initial is defined as number of patients whose first ARV treatment with the BC-CfE DTP contains INGREDIENT; % is calculated as ratio of "Initial" and number of patients whose first treatment is of given CLASS All is defined as number of patients on ARV treatment which contains INGREDIENT; % is calculated as ratio of "All" and number of patients whose treatment is of given CLASS Doravirine not currently available on BC-CfE Formulary







2.9 Number of Participants on Entry/Integrase Inhibitors by INGREDIENT

		bicte	gravir			dolute	gravir			elvite	gravir			mara	viroc			ralteg	gravir	
	Init	tial	All		Init	ial	All		Init	ial	All		Initi	al	All		Initi	al	All	
JAN-2021	12	80%	1697	34%	3	20%	2461	49%	0	0%	442	9%	0	0%	27	1%	0	0%	469	9%
FEB-2021	14	64%	1774	35%	5	23%	2476	49%	3	14%	420	8%	0	0%	24	0%	0	0%	457	9%
MAR-2021	23	72%	1839	35%	9	28%	2491	48%	0	0%	418	8%	0	0%	24	0%	0	0%	454	9%
APR-2021	15	75%	1901	36%	4	20%	2504	48%	1	5%	412	8%	0	0%	22	0%	0	0%	438	8%
MAY-2021	15	65%	1979	37%	7	30%	2509	47%	0	0%	397	7%	0	0%	22	0%	1	4%	439	8%
JUN-2021	16	76%	2056	38%	4	19%	2498	47%	1	5%	387	7%	0	0%	23	0%	0	0%	440	8%
JUL-2021	13	81%	2111	39%	3	19%	2498	46%	0	0%	382	7%	0	0%	23	0%	0	0%	432	8%
AUG-2021	15	71%	2150	40%	5	24%	2488	46%	1	5%	374	7%	0	0%	23	0%	0	0%	424	8%
SEP-2021	18	72%	2192	40%	5	20%	2470	46%	2	8%	366	7%	0	0%	23	0%	0	0%	411	8%
OCT-2021	11	73%	2234	41%	3	20%	2469	45%	1	7%	363	7%	0	0%	24	0%	0	0%	398	7%
NOV-2021	17	77%	2303	42%	4	18%	2459	45%	1	5%	348	6%	0	0%	24	0%	0	0%	392	7%
DEC-2021	8	57%	2348	42%	5	36%	2463	45%	1	7%	349	6%	0	0%	24	0%	0	0%	380	7%
JAN-2022	11	73%	2421	43%	2	13%	2468	44%	1	7%	347	6%	0	0%	24	0%	1	7%	374	7%
FEB-2022	15	71%	2443	44%	6	29%	2437	44%	0	0%	331	6%	0	0%	21	0%	0	0%	369	7%
MAR-2022	23	85%	2536	45%	3	11%	2460	43%	1	4%	324	6%	0	0%	21	0%	0	0%	370	7%
APR-2022	14	74%	2574	45%	5	26%	2436	43%	0	0%	312	5%	0	0%	20	0%	0	0%	366	6%
MAY-2022	17	77%	2666	46%	5	23%	2455	43%	0	0%	309	5%	0	0%	22	0%	0	0%	360	6%
JUN-2022	29	85%	2710	47%	5	15%	2454	42%	0	0%	300	5%	0	0%	22	0%	0	0%	352	6%
JUL-2022	24	69%	2746	47%	7	20%	2452	42%	3	9%	297	5%	0	0%	22	0%	1	3%	342	6%
AUG-2022	26	76%	2793	48%	6	18%	2453	42%	1	3%	294	5%	1	3%	22	0%	1	3%	340	6%
SEP-2022	19	73%	2823	48%	7	27%	2437	42%	0	0%	281	5%	0	0%	21	0%	0	0%	323	6%

Definitions:

Initial is defined as number of patients whose first ARV treatment with the BC-CfE DTP contains INGREDIENT; % is calculated as ratio of "Initial" and number of patients whose first treatment is of given CLASS All is defined as number of patients on ARV treatment which contains INGREDIENT; % is calculated as ratio of "All" and number of patients whose treatment is of given CLASS







2.10 Distribution of Participants in HIV/AIDS Drug Treatment Program by Regimen Category

MON-YYYY		sted PI (t)RTIs %		NNRTI (t)RTIs %	+ 2 No	INSTI (t)RTIs %	2 drug 2 c n	s from lasses %	≥ 3 drug ≥ 3 cl n	s from asses %	n	Other %
JAN-2021	1273	17.24	912	12.35	4191	56.76	202	2.74	693	9.39	113	1.53
FEB-2021	1233	16.71	894	12.12	4226	57.28	223	3.02	689	9.34	113	1.53
MAR-2021	1210	16.28	890	11.97	4274	57.50	246	3.31	707	9.51	106	1.43
APR-2021	1166	15.72	868	11.70	4319	58.23	273	3.68	690	9.30	101	1.36
MAY-2021	1146	15.38	858	11.51	4348	58.35	296	3.97	704	9.45	100	1.34
JUN-2021	1125	15.09	834	11.19	4370	58.61	324	4.35	705	9.46	98	1.31
JUL-2021	1104	14.80	820	10.99	4383	58.75	352	4.72	702	9.41	99	1.33
AUG-2021	1090	14.60	817	10.94	4384	58.73	377	5.05	700	9.38	97	1.30
SEP-2021	1070	14.40	812	10.93	4370	58.80	394	5.30	694	9.34	92	1.24
OCT-2021	1053	14.17	809	10.89	4387	59.03	406	5.46	685	9.22	92	1.24
NOV-2021	1038	13.94	804	10.80	4396	59.04	435	5.84	682	9.16	91	1.22
DEC-2021	1020	13.67	790	10.59	4416	59.18	464	6.22	682	9.14	90	1.21
JAN-2022	985	13.19	773	10.35	4452	59.64	496	6.64	673	9.02	86	1.15
FEB-2022	958	12.97	750	10.15	4409	59.69	522	7.07	667	9.03	80	1.08
MAR-2022	934	12.52	737	9.88	4482	60.10	548	7.35	673	9.02	84	1.13
APR-2022	908	12.24	725	9.77	4473	60.28	565	7.61	669	9.02	80	1.08
MAY-2022	898	12.01	709	9.48	4527	60.55	595	7.96	668	8.93	80	1.07
JUN-2022	873	11.67	705	9.42	4558	60.92	612	8.18	658	8.79	76	1.02
JUL-2022	857	11.43	698	9.31	4579	61.09	632	8.43	654	8.72	76	1.01
AUG-2022	829	11.06	691	9.22	4613	61.53	641	8.55	649	8.66	74	0.99
SEP-2022	801	10.75	693	9.30	4580	61.47	662	8.88	641	8.60	74	0.99

Definitions:

n is number of participants on the specified regimen class in the specified month
 is ratio of n and total number of participants on ART in the specified month
 Regimen categories may contain a small number of participants with undetermined regimen, due to medication change(s) within the month







2.11 Baseline CD4 for Antiretroviral First Starts

MON-YYYY	# of First Starts	# of Pts with CD4 < 100	# of Pts with CD4: 100-199	# of Pts with CD4: 200-349	# of Pts with CD4: 350-500	# of Pts with CD4 > 500	Median CD4
JAN-2021	9	1	3	0	1	2	170
FEB-2021	13	0	2	3	4	4	360
MAR-2021	24	4	5	3	5	5	280
APR-2021	9	2	1	1	1	4	370
MAY-2021	14	1	1	3	2	4	480
JUN-2021	15	4	1	3	2	4	289
JUL-2021	12	1	2	0	2	4	480
AUG-2021	12	1	1	4	2	2	300
SEP-2021	9	0	1	2	2	3	400
OCT-2021	6	1	0	1	0	2	490
NOV-2021	15	3	3	2	2	3	210
DEC-2021	6	1	1	1	3	0	350
JAN-2022	7	1	0	1	1	3	490
FEB-2022	9	0	1	0	1	5	530
MAR-2022	9	4	1	1	1	2	150
APR-2022	1	0	0	0	0	1	820
MAY-2022	13	4	1	1	1	6	490
JUN-2022	15	1	4	1	4	4	400
JUL-2022	13	1	4	3	2	2	225
AUG-2022	17	1	3	3	2	5	330
SEP-2022	15	1	0	3	6	4	405

Definitions:

First Starts defined as starting ARV treatment in the specified month for the first time (ARV naive) **Baseline CD4** is defined as most recent CD4 test before ARV start







2.12 DTP Participants with PVL Measurement within previous five years, and never on ART

	# of Doublein out-	# of Doubling and
MON-YYYY	# of Participants with PVL test	# of Partcipants with PVL test, and never on ART
JAN-2021	12384	2022
		3833
FEB-2021	12377	3828
MAR-2021	12377	3819
APR-2021	12366	3806
MAY-2021	12361	3794
JUN-2021	12362	3788
JUL-2021	12383	3807
AUG-2021	12379	3815
SEP-2021	12348	3783
OCT-2021	12335	3775
NOV-2021	12339	3767
DEC-2021	12319	3761
JAN-2022	12306	3761
FEB-2022	12330	3776
MAR-2022	12359	3792
APR-2022	12389	3817
MAY-2022	12380	3806
JUN-2022	12394	3808
JUL-2022	12420	3817
AUG-2022	12441	3829
SEP-2022	12461	3838

Definitions:

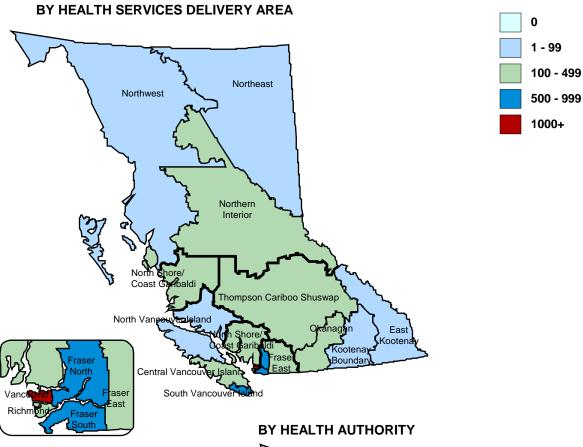
Patients with PVL test are defined as having at leat one PVL test within previous five years, and not reported deceased/moved Never on ART are subset of patients with PVL test, and not being treated with ARVs on or before specified month







3.1 Distribution of HIV/AIDS Drug Treatment Program Active Participants N = 7451 Sep-2022





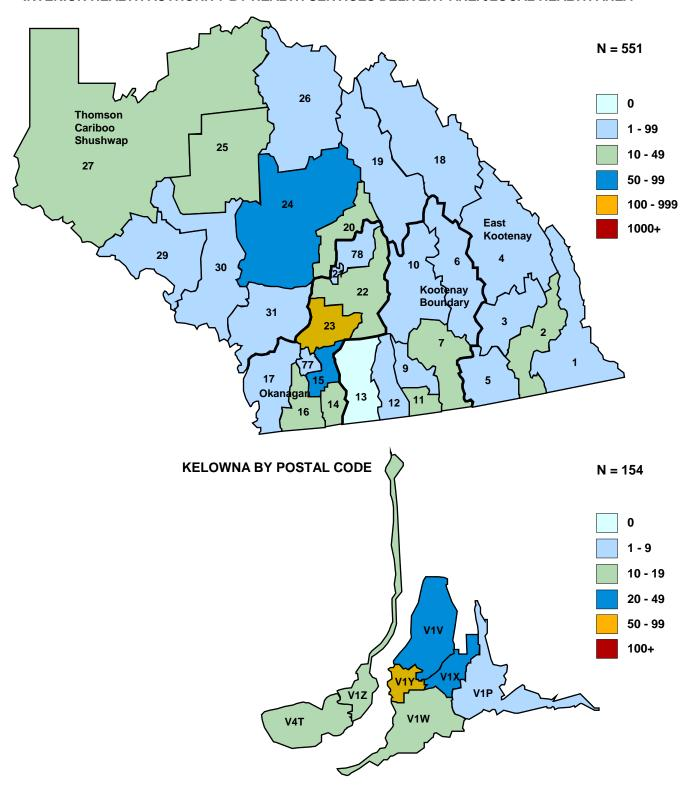






3.2 Distribution of HIV/AIDS Drug Treatment Program Active Participant Sep-2022

INTERIOR HEALTH AUTHORITY BY HEALTH SERVICES DELIVERY AREA/LOCAL HEALTH AREA



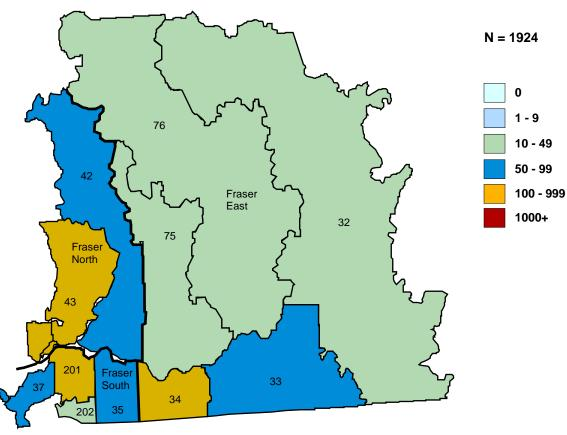


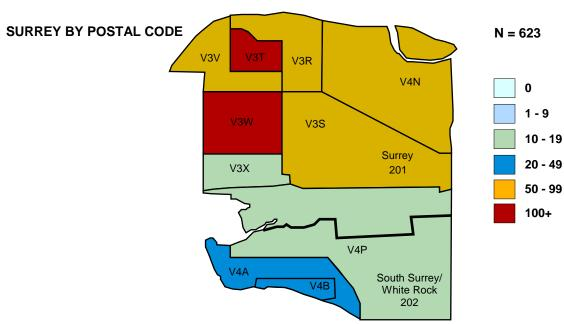




3.3 Distribution of HIV/AIDS Drug Treatment Program Active Participant Sep-2022

FRASER HEALTH AUTHORITY BY HEALTH SERVICES DELIVERY AREA/LOCAL HEALTH AREA





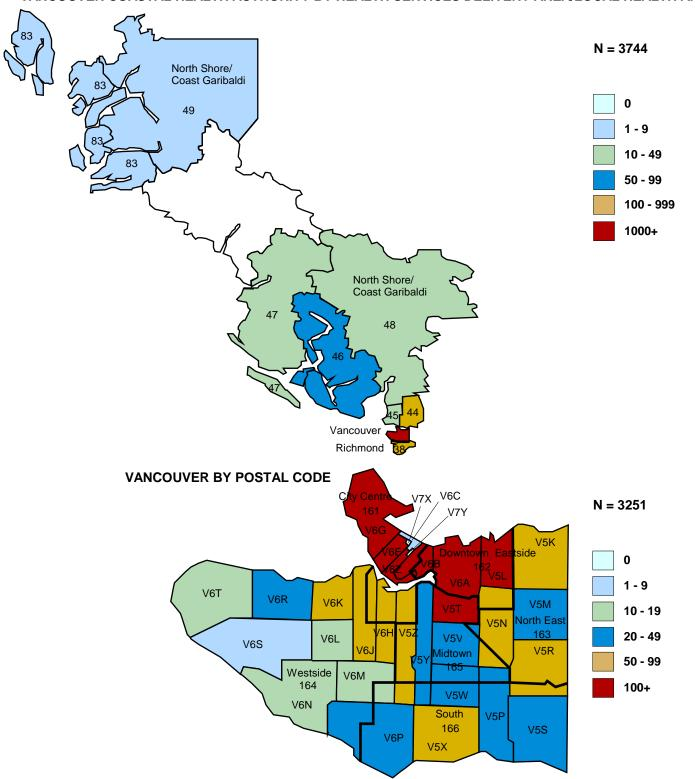






3.4 Distribution of HIV/AIDS Drug Treatment Program Active Participant Sep-2022

VANCOUVER COASTAL HEALTH AUTHORITY BY HEALTH SERVICES DELIVERY AREA/LOCAL HEALTH AREA



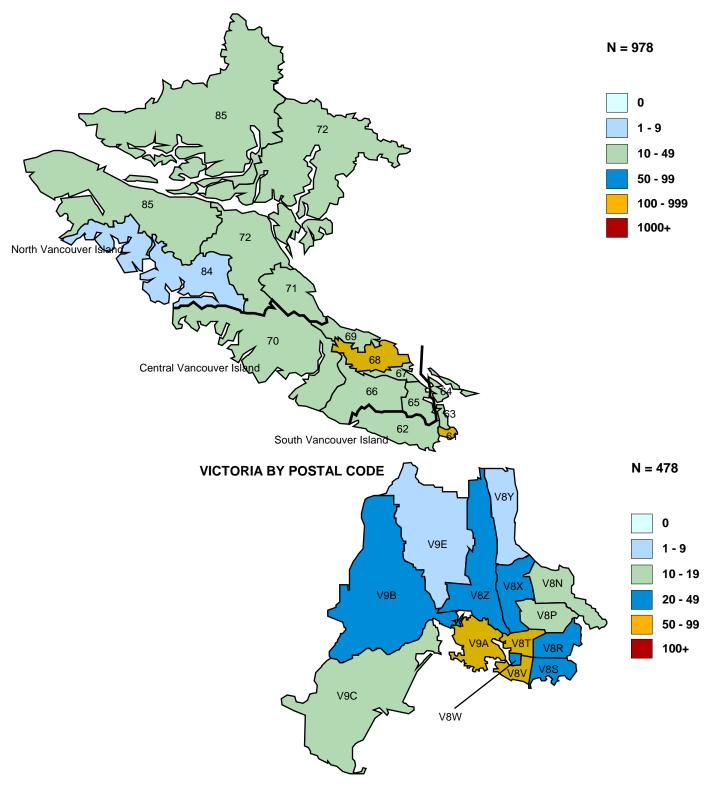






3.5 Distribution of HIV/AIDS Drug Treatment Program Active Participant Sep-2022

VANCOUVER ISLAND HEALTH AUTHORITY BY HEALTH SERVICES DELIVERY AREA/LOCAL HEALTH AREA



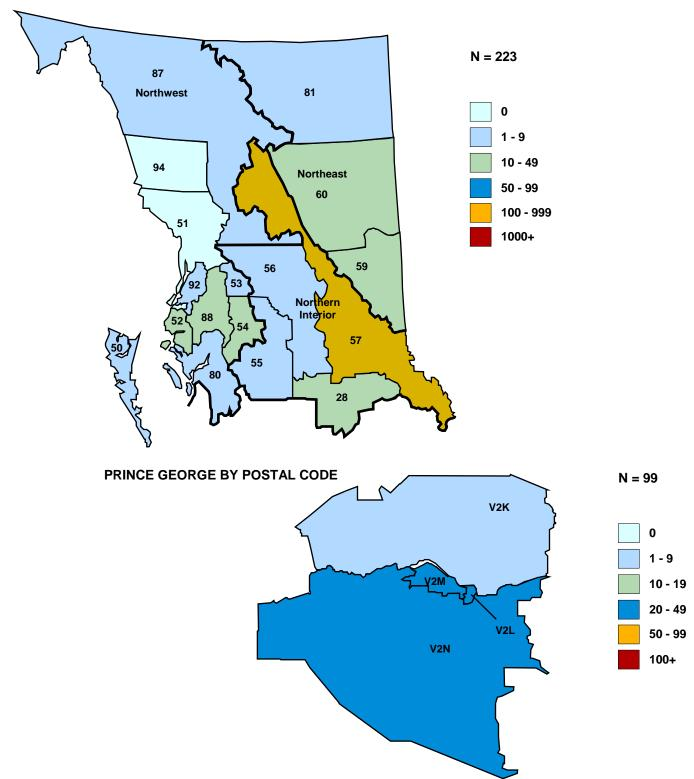






3.6 Distribution of HIV/AIDS Drug Treatment Program Active Participant Sep-2022

NORTHERN HEALTH AUTHORITY BY HEALTH SERVICES DELIVERY AREA/LOCAL HEALTH AREA









4.1 Distribution of Participants in BC-CfE Registries by Age and Sex at Birth INTERIOR Health Authority

HSDA	Age Group	Alive	Ever treated with ARVs	Currently treated with ARVs
EAST	20-34	*	*	*
KOOTENAY	35-49	*	*	*
	50+	*	*	*
	Total HSDA:	43	59	26
KOOTENAY	0-19	*	*	*
BOUNDARY	20-34	*	*	*
	35-49	*	*	*
	50+	*	*	*
	Total HSDA:	78	105	60
OKANAGAN	0-19	*	*	*
	20-34	*	*	*
	35-49	*	*	*
	50+	*	*	*
	Total HSDA:	426	575	315
THOMPSON/CARIBOO/	20-34	22	22	13
SHUSWAP	35-49	59	63	38
	50+	131	206	99
	Total HSDA:	212	291	150
Total HA:	ı	759	1030	551

	Age Group	Alive	Ever treated with ARVs	Currently treated with ARVs
	0-19	*	*	*
	20-34	*	*	*
	35-49	*	*	*
	50+	*	*	*
Total HA:		759	1030	551

Sex at Birth	Alive	Ever treated with ARVs	Currently treated with ARVs
Female	157	214	112
Male	602	816	439

Currently treated with ARVs	# of patients	Med Age	Med CD4	Med PVL
Total HA:	551	57	640	<40

^{*} Patient numbers > 0 and < 5 are suppressed for privacy purposes.

Definitions:







Distribution of Participants in BC-CfE Registries by Treatment Duration 4.2 **INTERIOR Health Authority**

HSDA	Treatment Duration	Alive	Currently treated with ARVs
EAST	10 years or more	22	12
KOOTENAY	5 years or more	11	6
	<5 years	10	8
	Total HSDA:	43	26
KOOTENAY	10 years or more	47	32
BOUNDARY	5 years or more	16	13
	<5 years	15	15
	Total HSDA:	78	60
OKANAGAN	10 years or more	275	197
	5 years or more	82	60
	<5 years	69	58
	Total HSDA:	426	315
THOMPSON/CARIBOO/	10 years or more	136	102
SHUSWAP	5 years or more	46	28
	<5 years	30	20
	Total HSDA:	212	150
Total HA:		759	551

	Treatment Duration	Alive	Currently treated with ARVs
	10 years or more	480	343
	5 years or more	155	107
	<5 years	124	101
Total HA:		759	551

Definitions:

Currently treated with ARVs defined as being on ARV therapy in the specified month Treatment Duration defined as number of years since ARV initiation







^{*} Patient numbers > 0 and < 5 are suppressed for privacy purposes.

4.3 Distribution of ARV Prescribers in BC-CfE Registries INTERIOR Health Authority

HSDA of Prescriber Residency	# of Prescribers ever prescribed ARVs	# of Patients ever treated by Prescribers	# of Prescribers currently prescribing ARVs	# of Patients currently treated by Prescribers
EAST KOOTENAY	51	70	11	20
KOOTENAY BOUNDARY	77	136	24	48
OKANAGAN	234	1044	51	339
THOMPSON/CARIBOO/SHUSWAR	P 149	553	34	135
Total:	511	1803	120	542

	# of Patients	
HSDA of	seeking Prescriber's care	
Patient Residency	out of HA	
EAST KOOTENAY	*	
KOOTENAY BOUNDARY	*	
OKANAGAN	*	
THOMPSON/CARIBOO/SHUS	WAP *	
Total:	111	

Definitions:

Currently prescribing/treated defined as prescribing/being treated in the previous 6 months # of Patients seeking Prescriber out of HA is defined as patients residing in specified HSDA, but their follow-up prescriber(s) reside in another HA







^{*} Patient numbers > 0 and < 5 are suppressed for privacy purposes.

4.4 Distribution of Participants in BC-CfE Registries by Age and Sex at Birth FRASER Health Authority

HSDA	Age Group	Alive	Ever treated with ARVs	Currently treated with ARVs
FRASER EAST	0-19	6	6	6
	20-34	34	36	25
	35-49	98	102	61
	50+	254	353	189
	Total HSDA:	392	497	281
FRASER NORTH	0-19	*	*	*
	20-34	*	*	*
	35-49	*	*	*
	50+	*	*	*
	Total HSDA:	1127	1521	835
FRASER SOUTH	0-19	7	7	6
	20-34	101	103	76
	35-49	291	320	228
	50+	618	932	498
	Total HSDA:	1017	1362	808
Total HA:		2536	3380	1924

	Age Group	Alive	Ever treated with ARVs	Currently treated with ARVs
	0-19	15	15	14
	20-34	253	257	178
	35-49	751	809	560
	50+	1517	2299	1172
Total HA:		2536	3380	1924

		Ever	Currently
Sex at Birth	Alive	treated with ARVs	treated with ARVs
Female	614	784	445
Male	1922	2596	1479

Currently treated with ARVs	# of patients	Med Age	Med CD4	Med PVL
Total HA:	1924	53	645	<40

^{*} Patient numbers > 0 and < 5 are suppressed for privacy purposes.

Definitions:







4.5 Distribution of Participants in BC-CfE Registries by Treatment Duration FRASER Health Authority

	Treatment		Currently
HSDA	Duration	Alive	treated with ARVs
FRASER EAST	10 years or more	256	189
	5 years or more	70	43
	<5 years	66	49
	Total HSDA:	392	281
FRASER NORTH	10 years or more	703	500
	5 years or more	243	185
	<5 years	181	150
	Total HSDA:	1127	835
FRASER SOUTH	10 years or more	631	490
	5 years or more	223	174
	<5 years	163	144
	Total HSDA:	1017	808
Total HA:	1	2536	1924

	Treatment Duration	Alive	Currently treated with ARVs
	10 years or more	1590	1179
	5 years or more	536	402
	<5 years	410	343
Total HA:		2536	1924

Definitions:

Currently treated with ARVs defined as being on ARV therapy in the specified month **Treatment Duration** defined as number of years since ARV initiation







^{*} Patient numbers > 0 and < 5 are suppressed for privacy purposes.

4.6 Distribution of ARV Prescribers in BC-CfE Registries FRASER Health Authority

HSDA of Prescriber Residency	# of Prescribers ever prescribed ARVs	# of Patients ever treated by Prescribers	# of Prescribers currently prescribing ARVs	# of Patients currently treated by Prescribers
FRASER EAST	144	525	28	57
FRASER NORTH	259	1601	43	222
FRASER SOUTH	225	1754	48	474
Total:	628	3880	119	753

HSDA of Patient Residency	# of Patients seeking Prescriber's care out of HA	
FRASER EAST	190	
FRASER NORTH	697	
FRASER SOUTH	461	
Total:	1348	

Definitions:

Currently prescribing/treated defined as prescribing/being treated in the previous 6 months
of Patients seeking Prescriber out of HA is defined as patients residing in specified HSDA, but their follow-up prescriber(s)
reside in another HA







 $^{^{\}star}$ Patient numbers > 0 and < 5 are suppressed for privacy purposes.

4.7 Distribution of Participants in BC-CfE Registries by Age and Sex at Birth VANCOUVER COASTAL Health Authority

			Ever	Currently
HSDA	Age Group	Alive	treated with ARVs	treated with ARVs
NORTH SHORE/	0-19	*	*	*
COAST GARIBALDI	20-34	*	*	*
	35-49	*	*	*
	50+	*	*	*
	Total HSDA:	356	522	277
RICHMOND	20-34	30	31	16
	35-49	47	48	37
	50+	113	168	96
	Total HSDA:	190	247	149
VANCOUVER	0-19	12	12	11
	20-34	442	457	305
	35-49	1256	1397	882
	50+	2969	5244	2120
	Total HSDA:	4679	7110	3318
Total HA:		5225	7879	3744

	Age Group	Alive	Ever treated with ARVs	Currently treated with ARVs	
	0-19	13	13	12	
	20-34	502	518	340	
	35-49	1381	1531	974	
	50+	3329	5817	2418	
Total HA:		5225	7879	3744	

		Ever	Currently
Sex at Birth	Alive	treated with ARVs	treated with ARVs
Female	603	960	438
Male	4620	6917	3306
Unknown	2	2	0

Currently treated with ARVs	# of patients	Med Age	Med CD4	Med PVL
Total HA:	3744	55	660	<40

^{*} Patient numbers > 0 and < 5 are suppressed for privacy purposes.

Definitions:







4.8 Distribution of Participants in BC-CfE Registries by Treatment Duration VANCOUVER COASTAL Health Authority

	Treatment		Currently
HSDA	Duration	Alive	treated with ARVs
NORTH SHORE/	10 years or more	240	186
COAST GARIBALDI	5 years or more	60	50
	<5 years	56	41
	Total HSDA:	356	277
RICHMOND	10 years or more	118	90
	5 years or more	34	26
	<5 years	38	33
	Total HSDA:	190	149
VANCOUVER	10 years or more	3204	2201
	5 years or more	850	618
	<5 years	625	499
	Total HSDA:	4679	3318
Total HA:		5225	3744

	Treatment Duration	Alive	Currently treated with ARVs
	10 years or more	3562	2477
	5 years or more	944	694
	<5 years	719	573
Total HA:		5225	3744

Definitions:

Currently treated with ARVs defined as being on ARV therapy in the specified month **Treatment Duration** defined as number of years since ARV initiation







^{*} Patient numbers > 0 and < 5 are suppressed for privacy purposes.

Distribution of ARV Prescribers in BC-CfE Registries 4.9 **VANCOUVER COASTAL Health Authority**

HSDA of Prescriber Residency	# of Prescribers ever prescribed ARVs	# of Patients ever treated by Prescribers	# of Prescribers currently prescribing ARVs	# of Patients currently treated by Prescribers
NORTH SHORE/COAST GARIBAL	LDI 187	417	48	69
RICHMOND	46	306	9	89
VANCOUVER	671	11419	211	5375
Total:	904	12142	268	5533

	# of Patients king Prescriber's care	
Patient Residency NORTH SHORE/COAST GARIBAL	out of HA	
RICHMOND	*	
VANCOUVER	*	
Total:	80	

Definitions:

Currently prescribing/treated defined as prescribing/being treated in the previous 6 months # of Patients seeking Prescriber out of HA is defined as patients residing in specified HSDA, but their follow-up prescriber(s) reside in another HA







^{*} Patient numbers > 0 and < 5 are suppressed for privacy purposes.

4.10 Distribution of Participants in BC-CfE Registries by Age and Sex at Birth VANCOUVER ISLAND Health Authority

HSDA	Age Group	Alive	Ever treated with ARVs	Currently treated with ARVs
CENTRAL	0-19	*	*	*
VANCOUVER	20-34	*	*	*
ISLAND	35-49	*	*	*
	50+	*	*	*
	Total HSDA:	353	513	280
NORTH	0-19	*	*	0
VANCOUVER	20-34	*	*	8
ISLAND	35-49	*	*	18
	50+	*	*	73
	Total HSDA:	123	173	99
SOUTH	20-34	76	82	56
VANCOUVER	35-49	186	212	139
ISLAND	50+	529	844	404
	Total HSDA:	791	1138	599
Total HA:	1	1267	1824	978

	Age Group	Alive	Ever treated with ARVs	Currently treated with ARVs
	0-19	*	*	*
	20-34	*	*	*
	35-49	*	*	*
	50+	*	*	*
Total HA:		1267	1824	978

		Ever	Currently	
Sex at Birth	Alive	treated with ARVs	treated with ARVs	
Female	218	317	165	
Male	1049	1507	813	

Currently treated with ARVs	# of patients	Med Age	Med CD4	Med PVL
Total HA:	978	56	590	<40

^{*} Patient numbers > 0 and < 5 are suppressed for privacy purposes.

Definitions:







4.11 Distribution of Participants in BC-CfE Registries by Treatment Duration VANCOUVER ISLAND Health Authority

	Treatment		Currently
HSDA	Duration	Alive	treated with ARVs
CENTRAL	10 years or more	211	169
VANCOUVER	5 years or more	84	65
ISLAND	<5 years	58	46
	Total HSDA:	353	280
NORTH	10 years or more	83	70
VANCOUVER	5 years or more	30	20
ISLAND	<5 years	10	9
	Total HSDA:	123	99
SOUTH	10 years or more	477	335
VANCOUVER	5 years or more	166	135
ISLAND	<5 years	148	129
	Total HSDA:	791	599
Total HA:		1267	978

	Treatment Duration	Alive	Currently treated with ARVs
	10 years or more	771	574
	5 years or more	280	220
	<5 years	216	184
Total HA:		1267	978

Definitions:

Currently treated with ARVs defined as being on ARV therapy in the specified month **Treatment Duration** defined as number of years since ARV initiation







^{*} Patient numbers > 0 and < 5 are suppressed for privacy purposes.

4.12 Distribution of ARV Prescribers in BC-CfE Registries VANCOUVER ISLAND Health Authority

HSDA of Prescriber Residency	# of Prescribers ever prescribed ARVs	# of Patients ever treated by Prescribers	# of Prescribers currently prescribing ARVs	# of Patients currently treated by Prescribers
CENTRAL VANCOUVER ISLAND	202	917	72	188
NORTH VANCOUVER ISLAND	156	278	37	68
SOUTH VANCOUVER ISLAND	218	1912	36	576
Total:	576	3107	145	832

HSDA of se	# of Patients eking Prescriber's care	
Patient Residency	out of HA	
CENTRAL VANCOUVER ISLAND	103	
NORTH VANCOUVER ISLAND	40	
SOUTH VANCOUVER ISLAND	128	
Total:	271	

Definitions:

Currently prescribing/treated defined as prescribing/being treated in the previous 6 months
of Patients seeking Prescriber out of HA is defined as patients residing in specified HSDA, but their follow-up prescriber(s) reside in another HA







^{*} Patient numbers > 0 and < 5 are suppressed for privacy purposes.

4.13 Distribution of Participants in BC-CfE Registries by Age and Sex at Birth NORTHERN Health Authority

HSDA	Age Group	Alive	Ever treated with ARVs	Currently treated with ARVs
NORTH EAST	20-34	8	8	5
	35-49	16	19	11
	50+	25	33	12
	Total HSDA:	49	60	28
NORTH WEST	20-34	*	6	0
	35-49	*	38	16
	50+	*	75	37
	Total HSDA:	72	119	53
NORTHERN INTERIOR	0-19	6	6	*
	20-34	20	21	*
	35-49	58	74	*
	50+	113	192	*
	Total HSDA:	197	293	142
Total HA:		318	472	223

	Age Group	Alive	Ever treated with ARVs	Currently treated with ARVs
	0-19	6	6	*
	20-34	32	35	*
	35-49	98	131	*
	50+	182	300	*
Total HA:		318	472	223

Sex at Birth	Alive	Ever treated with ARVs	Currently treated with ARVs
Female	114	173	76
Male	204	299	147

Currently treated with ARVs	# of patients	Med Age	Med CD4	Med PVL	
Total HA:	223	53	570	<40	7

^{*} Patient numbers > 0 and < 5 are suppressed for privacy purposes.

Definitions:







4.14 Distribution of Participants in BC-CfE Registries by Treatment Duration NORTHERN Health Authority

	Treatment		Currently
HSDA	Duration	Alive	treated with ARVs
NORTH EAST	10 years or more	30	*
	5 years or more	6	*
	<5 years	13	*
	Total HSDA:	49	28
NORTH WEST	10 years or more	51	36
	5 years or more	11	9
	<5 years	10	8
	Total HSDA:	72	53
NORTHERN INTERIOR	10 years or more	100	78
	5 years or more	58	38
	<5 years	39	26
	Total HSDA:	197	142
Total HA:		318	223

	Treatment Duration	Alive	Currently treated with ARVs
	10 years or more	181	128
	5 years or more	75	51
	<5 years	62	44
Total HA:		318	223

Definitions:

Currently treated with ARVs defined as being on ARV therapy in the specified month **Treatment Duration** defined as number of years since ARV initiation







^{*} Patient numbers > 0 and < 5 are suppressed for privacy purposes.

Distribution of ARV Prescribers in BC-CfE Registries 4.15 **NORTHERN Health Authority**

HSDA of Prescriber Residency	# of Prescribers ever prescribed ARVs	# of Patients ever treated by Prescribers	# of Prescribers currently prescribing ARVs	# of Patients currently treated by Prescribers
NORTH EAST	40	64	5	7
NORTH WEST	84	169	15	34
NORTHERN INTERIOR	121	496	22	190
Total:	245	729	42	231

HSDA of Patient Residency	# of Patients seeking Prescriber's care out of HA	
NORTH EAST	5	
NORTH WEST	18	
NORTHERN INTERIOR	14	
Total:	37	

Definitions:

Currently prescribing/treated defined as prescribing/being treated in the previous 6 months # of Patients seeking Prescriber out of HA is defined as patients residing in specified HSDA, but their follow-up prescriber(s) reside in another HA







^{*} Patient numbers > 0 and < 5 are suppressed for privacy purposes.

4.16 Distribution of Indigenous Participants in BC-CfE Registries by Health Service Delivery Area and Sex at Birth

HA	HSDA	Alive	Ever treated with ARVs	Currently treated with ARVs
	EAST KOOTENAY	5	11	*
INTERIOR		-	• •	*
	KOOTENAY BOUNDARY	6	9	*
	OKANAGAN	31	50	*
	THOMPSON/CARIBOO/SHUSWAP	27	51	
	Total HA:	69	121	48
FRASER	FRASER EAST	36	49	26
	FRASER NORTH	51	91	40
	FRASER SOUTH	85	120	61
	Total HA:	172	260	127
VANCOUVER	NORTH SHORE/COAST GARIBALDI	28	54	*
COASTAL	RICHMOND	6	11	*
VANC	VANCOUVER	465	903	*
	Total HA:	499	968	389
VANCOUVER	CENTRAL VANCOUVER ISLAND	45	79	37
ISLAND	NORTH VANCOUVER ISLAND	14	27	12
	SOUTH VANCOUVER ISLAND	47	94	37
	Total HA:	106	200	86
NORTHERN	NORTH EAST	9	13	*
	NORTH WEST	31	66	*
	NORTHERN INTERIOR	69	115	*
	Total HA:	109	194	82
Total:		955	1743	732

Sex at Birth	Alive	Ever treated with ARVs	Currently treated with ARVs
Male	607	1120	464
Female	348	623	268

Currently treated with ARVs	# of patients	Med Age	Med CD4	Med PVL
Total:	732	53	520	<40

Definitions:







^{*} Patient numbers > 0 and < 5 are suppressed for privacy purposes.

5.1 Drug Names and Definitions

Abacavir: a NUCLEOSIDE ANALOG from ViiV Healthcare.

Active: persons in the HIV/AIDS Drug Treatment program that are prescribed one or more drugs in this current month

Antiretroviral: a substance that stops or suppresses the activity of a retrovirus, such as HIV. NUCLEOSIDE ANALOGS and PROTEASE INHIBITORS are examples of antiretroviral drugs.

Atazanavir (Reyataz): a PROTEASE INHIBITOR from Bristol-Myers Squibb.

Atovaquone (Mepron): a medication used to treat pneumocystis carinii pneumonia and, in some cases, toxoplasmosis.

Atripla: the Bristol-Myers Squibb and Gilead trade name for a tablet containing EFAVIRENZ, TENOFOVIR DF and EMTRICITABINE.

Azithromycin (Zithromax): an antibiotic used for the prevention of mycobacterium avium complex (MAC) in people with advanced HIV infection.

Bictegravir: an INTEGRASE INHIBITOR from Gilead Sciences.

Boosted PI: a PI and a small (400 mg or less, total daily dose) additional dose or RITONAVIR. The addition of RITONAVIR inhibits metabolism of other PIs and improves their exposure. This may allow for decreased dosing frequency or pill burden and may improve adherence and antiretroviral activity.

CD4 Cell Count: the most commonly used marker for assessing the state of the immune system. As CD4 cell count declines, the risk of developing opportunistic infections increases. Normal CD4 cell counts are greater than 800 per cubic millimeter of blood.

Chemokine Receptor Inhibitor: a type of ENTRY INHIBITOR designed to prevent HIV entry by blocking the binding site of co-receptors, such as CCR5 or CXCR4.

Clarithromycin (Biaxin): an antibiotic used for the treatment of mycobacterium avium complex (MAC). It is also used for preventing MAC in those with advanced HIV infection.

Cobicistat: a pharmacokinetic enhancer ("booster") given with other antiretrovirals to improve drug exposure. Cobistat has no anti-HIV activity. It is currently available as a component of STRIBILD, GENVOYA and PREZCOBIX.

Combination Therapy: initial combination therapy for HIV contains at least three ANTIRETROVIRALS.

Complera: the Gilead trade name for a tablet containing EMTRICITABINE, RILPIVIRINE and TENOFOVIR DF.

Darunavir (Prezista): a PROTEASE INHIBITOR from Janssen that has activity against HIV in treatment-experienced patients.

Deceased: persons enrolled in the HIV/AIDS Drug Treatment program that died in this time period.

Descovy: the Gilead trade name for a tablet containing EMTRICITABINE and TENOFOVIR AF.

Didanosine (Videx): a NUCLEOSIDE ANALOG from Bristol-Myers Squibb.

Dolutegravir (Tivicay): an INTEGRASE INHIBITOR from ViiV Healthcare.







Doravirine: a NON-NUCLEOSIDE REVERSE TRANSCRIPTASE INHIBITOR (NNRTI) from Merck.

Efavirenz (Sustiva, Auro efavirenz): a NON-NUCLEOSIDE REVERSE TRANSCRIPTASE INHIBITOR (NNRTI) from Bristol-Myers Squibb.

Elvitegravir: an INTEGRASE INHIBITOR from Gilead Sciences. It is currently available as a component of STRIBILD.

Emtricitabine: a NUCLEOSIDE ANALOG from Gilead Sciences. It its currently available as a component of TRUVADA and other combinations.

Enfuvirtide (Fuzeon): a FUSION INHIBITOR from Hoffman-La Roche that targets the gp41 protein on the surface of HIV. It is administered as a subcutaneous injection.

Entry Inhibitor: a drug that inhibits the entry of HIV into cells. Entry inhibitors include FUSION INHIBITORS, CHEMOKINE RECEPTOR INHIBITORS, and attachment inhibitors.

Etravirine (Intelence): a NON-NUCLEOSIDE REVERSE TRANSCRIPTASE INHIBITOR from Janssen that has activity against HIV in treatment-experienced patients.

First started program: a person prescribed their first regimen ever in the HIV/AIDS drug treatment program.

Fosamprenavir (Telzir): a PROTEASE INHIBITOR from ViiV Healthcare. Fosamprenavir is a PRODRUG of AMPRENAVIR.

Fusion Inhibitor: a type of ENTRY INHIBITOR designed to prevent HIV from fusing with and thereby infecting CD4 cells.

Genvoya: the Gilead trade name for a tablet containing ELVITEGRAVIR, COBICSTAT, EMTRICITABINE and TENOFOVIR AF.

Health Authority: refers to the five (Interior, Fraser, Northern, Vancouver Coastal, Vancouver Island) health authorities created by the BC Ministry of Health.

Inactive: persons no longer dispensed drugs through the HIV/AIDS Drug Treatment program this current month.

Integrase Inhibitor: a drug that blocks integrase, a protein that HIV needs to enter cells and produce copies of itself, from working.

Kivexa: the ViiV Healthcare's trade name for a tablet containing both ABACAVIR and LAMIVUDINE.

Lamivudine: a NUCLEOSIDE ANALOG from ViiV Healthcare with activity against HIV and hepatitis B.

Lopinavir (Kaletra): a PROTEASE INHIBITOR from Abbott Laboratories. Kaletra is a combination of lopinavir and a low dose of RITONAVIR, a drug that improves blood levels of lopinavir.

Maraviroc (Celsentri): a CHEMOKINE RECEPTOR INHIBITOR from ViiV Healthcare that inhibits HIV entry by blocking the binding site of the CCR5 co-receptor.

Median (MED) age: median age of participants in the HIV/AIDS Drug Treatment program in that time period.

MDRT: see MULTIPLE DRUG RESCUE THERAPY

Moved out of BC: a person in the HIV/AIDS Drug Treatment program that is no longer in the program, because they moved out of BC in this time period.







Multiple Drug Rescue Therapy (MDRT or Mega-HAART): the use of five or more antiretrovirals to treat HIV, typically some or all of which have been used previously by the individual.

Nelfinavir (Viracept): a PROTEASE INHIBITOR from ViiV Healthcare.

Net change: the net increase or decrease in persons enrolled in the HIV/AIDS Drug Treatment Program from the previous time period.

Nevirapine (Viramune): a NON-NUCLEOSIDE REVERSE TRANSCRIPTASE INHIBITOR (NNRTI) from Boehringer Ingelheim.

NNRTI: see NON-NUCLEOSIDE REVERSE TRANSCRIPTASE INHIBITOR.

NNRTI / no PI: a combination therapy regimen of four or fewer antiretroviral drugs, including an NNRTI, but no PIs.

Non-Nucleoside Reverse Transcriptase Inhibitor (NNRTI): a member of a class of compounds, including DELAVIRDINE, NEVIRAPINE, EFAVIRENZ and ETRAVIRINE that acts to directly combine with and block the action of HIV's reverse transcriptase enzyme.

N(t)RTI: a category of drug encompassing both NUCLEOSIDE ANALOG and NUCLEOTIDE ANALOG

Nucleoside Analog (Nucleoside Analog Reverse Transcriptase Inhibitor, NRTI): a type of ANTIVIRAL drug whose structure constitutes a defective version of a natural nucleoside. Nucleoside analogs may take the place of the natural nucleosides, blocking the completion of a viral DNA chain during infection of a new cell by HIV. The HIV enzyme reverse transcriptase is more likely to incorporate nucleoside analogs into the DNA it is constructing than is the DNA polymerase that cells normally use for DNA construction.

Nucleotide Analog: ANTIVIRAL compounds that function exactly like NUCLEOSIDE ANALOGS but are preactivated through the addition of a phosphate group during their synthesis. This phosphorylation is supposed to enhance the drug levels and activity achieved within cells.

Odefsey: the Gilead trade name for a tablet containing RILPIVIRINE, EMTRICITABINE and TENOFOVIR AF.

One or more PI: a combination therapy regimen of four or fewer antiretroviral drugs, including one unboosted PI or 2 or more PIs with or without a small (400 mg or less, total daily dose) additional dose of RITONAVIR.

Other: an antiretroviral regimen in the HIV/AIDS Drug Treatment program other than NNRTI/no PI, boosted PI, 1 or more PIs or MDRT-based regimens (eg. Triple Nucleoside regimens).

Pentamidine: an antiprotozoal drug used in aerosol form as a preventative against pneumocystis carinii pneumonia (PCP).

PI: see PROTEASE INHIBITOR.

Prezcobix: the Janssen trade name for a tablet containing DARUNAVIR and COBICISTAT.

Prodrug: a compound that is converted within the body into the active form that has medical effects.

Protease Inhibitor: a drug that binds to and blocks HIV protease from working, thus preventing the production of new functional viral particles.

Raltegravir (Isentress): an INTEGRASE INHIBITOR from Merck.

Restarted/ changed therapy (Tx): a person in the HIV/AIDS Drug Treatment program that was either CURRENTLY OFF THERAPY and now has been prescribed a new regimen or a person who has changed regimens.







Rifabutin (Mycobutin): an oral drug used to prevent mycobacterium avium complex (MAC) in people with advanced HIV infection. Rifabutin is also used in combination with other drugs for the treatment of active MAC infections.

Rilpivirine (Edurant): a NON-NUCELOSIDE REVERSE TRANSCRIPTASE INHIBITOR (NNRTI) from Janssen.

Ritonavir (Norvir): a PROTEASE INHIBITOR from Abbott. Ritonavir is commonly used to inhibit the liver enzyme metabolism of other protease inhibitors and improve their blood exposure ("booster").

Saquinavir (Invirase): a PROTEASE INHIBITOR from Hoffman-La Roche.

Stavudine (Zerit): a NUCLEOSIDE ANALOG from Bristol-Myers Squibb.

Stopped all therapies (Tx): a person in the HIV/AIDS Drug Treatment program that stopped all therapies in this time period and is now CURRENTLY OFF THERAPY.

Stribild: the Gilead trade name for a tablet containing ELVITEGRAVIR, COBICISTAT, EMTRICITABINE and TENOFOVIR DF.

Tenofovir alafenamide (Tenofovir AF, TAF): a NUCLEOTIDE ANALOG from Gilead Sciences with activity against HIV. It is currently available as a component of DESCOVY and GENVOYA.

Tenofovir disoproxil fumarate (Viread, Tenofovir DF, TDF): a NUCLEOTIDE ANALOG from Gilead Sciences with activity against HIV and hepatitis B.

Tipranavir (Aptivus): a PROTEASE INHIBITOR from Boehringer Ingelheim that has activity against HIV in treatment-experienced patients.

Triple Therapy: the use of three drugs, most often a PROTEASE INHIBITOR or NON-NUCLEOSIDE ANALOG with two NUCLEOSIDE ANALOGS, in the treatment of HIV.

Triumeq: the ViiV Healthcare's trade name for a tablet containing DOLUTEGRAVIR, ABACAVIR and LAMIVUDINE.

Trizivir: the ViiV Healthcare's trade name for a tablet containing ABACAVIR, ZIDOVUDINE and LAMIVUDINE.

Truvada: the Gilead trade name for a tablet containing TENOFOVIR DF and EMTRICITABINE.

Valganciclovir: an antiviral drug used to treat cytomegalovirus (CMV) retinitis.

Viral Load: the amount of HIV RNA per unit of blood plasma. An indicator of virus concentration and reproduction rate. HIV viral load is employed as a measure of the success of antiretroviral therapy.

Zidovudine (Retrovir): a NUCLEOSIDE ANALOG from ViiV Healthcare. AZT is also approved for preventing maternal-fetal HIV transmission.





