

BRITISH COLUMBIA CENTRE for EXCELLENCE in HIV/AIDS

# B.C. HIV/AIDS Drug Treatment Program

Monthly Report April 2021



© 2021 BC Centre for Excellence in HIV/AIDS

DISCLAIMER: This document is published by the British Columbia Centre for Excellence in HIV/AIDS (BC-CfE) as an overview of the activities of the BC-CfE's Drug Treatment Program. All information is generated from a live database maintained by the BC-CfE that houses data for clinical and virological outcome studies of patients receiving antiretroviral therapy.

This database is updated on a regular basis. Figures and tables provided in this Monthly Report represent the best estimates available at the time this document was generated.

Please be advised that information provided in this document is provided in good faith and is derived from sources believed to be accurate and up-to-date at the report's date of publication. The BC Centre for Excellence in HIV/AIDS nevertheless reserves the right to update this information at any time.

Information provided here at this time, is being provided freely, and no kind of agreement or contract is created between you and the authors. The authors cannot be responsible for any violations should you reproduce or republish the information contained herein.

Please note that the figures and graphs in this document are best viewed in colour.

BC Centre for Excellence in HIV/AIDS Drug Treatment Program

St. Paul's Hospital 687 - 1081 Burrard Street Vancouver, BC V6Z 1Y6

Tel: 604.806.8515 Fax: 604.806.9044

Physician Drug Hotline: 1.800.665.7677 St. Paul's Hospital Pharmacy Hotline: 1.888.511.6222 Website: www.bccfe.ca Email: info@bccfe.ca

Funding for the BC Centre for Excellence in HIV/AIDS is provided through Pharmacare and the Provincial Health Services Authority (PHSA)



BRITISH COLUMBIA CENTRE for EXCELLENCE in HIV/AIDS







## **EXECUTIVE SUMMARY**

A key component of the BC Centre for Excellence in HIV/AIDS' (BC-CfE) mandate is to monitor the impact of HIV/AIDS in British Columbia. The BC-CfE provides essential information to local health authorities, treating physicians, and the community at large on an ongoing basis. The HIV/AIDS Drug Treatment Program (DTP) Update is one example of the BC-CfE's commitment to HIV-infected persons throughout the Province of British Columbia.

The DTP distributes anti-HIV drugs at no cost to eligible British Columbians. The DTP Update provides an important overview of available anti-HIV drugs, common drug combinations and distribution of active DTP participants throughout the province.

DTP participants are typically followed at three-monthly intervals at which time routine blood sampling is performed. Information from all recipients is entered into a database, providing data for clinical and virological outcome studies of patients receiving antiretroviral therapy. These studies form the basis of ongoing revisions to the BC-CfE's treatment guidelines.



BRITISH COLUMBIA CENTRE for EXCELLENCE in HIV/AIDS







## TABLE OF CONTENTS

### 1. List of Figures

- 1.1 Distribution of men and women on antiretroviral therapy in British Columbia by Health Authority
- 1.2 Distribution of Participants in HIV/AIDS Drug Treatment Program by Regimen Class
- 1.3 Percent Distribution of Participants in HIV/AIDS Drug Treatment Program by Regimen Class
- 1.4 BC-CfE Enrolment: Net Number of New Antiretroviral Participants
- 1.5 BC-CfE Enrolment: New Antiretroviral Participants
- 1.6 Percent Distribution of Active Participants by CD4 Count
- 1.7 Percent Distribution of Inactive Participants by CD4 Count
- 1.8 Active and Inactive Participants
- 1.9 Percent Distribution of Participants on ARV Therapy by Number of Drugs
- 1.10 Distribution of Participants on Nucleoside/Nucleotide Analogues by Ingredient
- 1.11 Distribution of Participants on Nucleoside/Nucleotide Analogues at the time of first start of ARV Therapy by Ingredient
- 1.12 Distribution of Participants on Protease Inhibitor by Ingredient
- 1.13 Distribution of Participants on Protease Inhibitor at the time of first start of ARV Therapy by Ingredient
- 1.14 Distribution of Participants on Non-Nucleosides by Ingredient
- 1.15 Distribution of Participants on Non-Nucleosides at the time of first start of ARV Therapy by Ingredient
- 1.16 Distribution of Participants on Entry/Integrase Inhibitors by Ingredient
- 1.17 Distribution of Participants on Entry/Integrase Inhibitors at the time of first start of ARV Therapy by Ingredient
- 1.18 Baseline CD4 for Antiretroviral First Starts
- 1.19 DTP Participants with PVL Measurement within previous five years, and never on ART
- 1.20 Cumulative Resistance Testing Results by Resistance Category
- 1.21 Percent of Participants ever on ARV Resistance Testing Results by Resistance Category

#### 2. List of Tables

- 2.1 Duration of ARV treatment in the Province of BC, 1987-2012 (for HIV+ persons currently on treatment)
- 2.2 Median Viral Load and CD4 for Active patients in Drug Treatment Program
- 2.3 Median Viral Load and CD4 for Inactive patients in Drug Treatment Program
- 2.4 BC-CfE Enrolment
- 2.5 Percent Distribution of Participants on ARV Therapy by Number of Drugs
- 2.6 Number of Participants on Nucleoside/Nucleotide Analogues by Ingredient
- 2.7 Number of Participants on Protease Inhibitor by Ingredient
- 2.8 Number of Participants on Non-Nucleosides by Ingredient
- 2.9 Number of Participants on Entry/Integrase Inhibitors by Ingredient
- 2.10 Distribution of Participants in HIV/AIDS Drug Treatment Program by Regimen Class
- 2.11 Baseline CD4 for Antiretroviral First Starts
- 2.12 DTP Participants with PVL Measurement within previous five years, and never on ART



BRITISH COLUMBIA CENTRE for EXCELLENCE in HIV/AIDS





## Table of Contents, cont'd...

### 3. Health Authority Maps

- 3.1 Distribution of HIV/AIDS Drug Treatment Program Active Participants
- 3.2 Interior Health Authority & Kelowna
- 3.3 Fraser Health Authority & Surrey
- 3.4 Vancouver Coastal Health Authority & Vancouver
- 3.5 Vancouver Island Health Authority & Victoria
- 3.6 Northern Health Authority & Prince George

## 4. Health Authority Tables

#### INTERIOR HEALTH

- 4.1 Distribution of Participants in BC-CfE Registries by Age and Gender
- 4.2 Distribution of Participants in BC-CfE Registries by Treatment Duration
- 4.3 Distribution of ARV Prescribing Physicians in BC-CfE Registries

#### FRASER HEALTH

- 4.4 Distribution of Participants in BC-CfE Registries by Age and Gender
- 4.5 Distribution of Participants in BC-CfE Registries by Treatment Duration
- 4.6 Distribution of ARV Prescribing Physicians in BC-CfE Registries

#### VANCOUVER COASTAL

- 4.7 Distribution of Participants in BC-CfE Registries by Age and Gender
- 4.8 Distribution of Participants in BC-CfE Registries by Treatment Duration
- 4.9 Distribution of ARV Prescribing Physicians in BC-CfE Registries

#### VANCOUVER ISLAND

- 4.10 Distribution of Participants in BC-CfE Registries by Age and Gender
- 4.11 Distribution of Participants in BC-CfE Registries by Treatment Duration
- 4.12 Distribution of ARV Prescribing Physicians in BC-CfE Registries

#### NORTHERN HEALTH

- 4.13 Distribution of Participants in BC-CfE Registries by Age and Gender
- 4.14 Distribution of Participants in BC-CfE Registries by Treatment Duration
- 4.15 Distribution of ARV Prescribing Physicians in BC-CfE Registries

#### ABORIGINAL

4.16 Distribution of Aboriginal Participants in BC-CfE Registries by Health Service Delivery Area and Gender

## 5. Appendix

5.1 Drug Names and Definitions





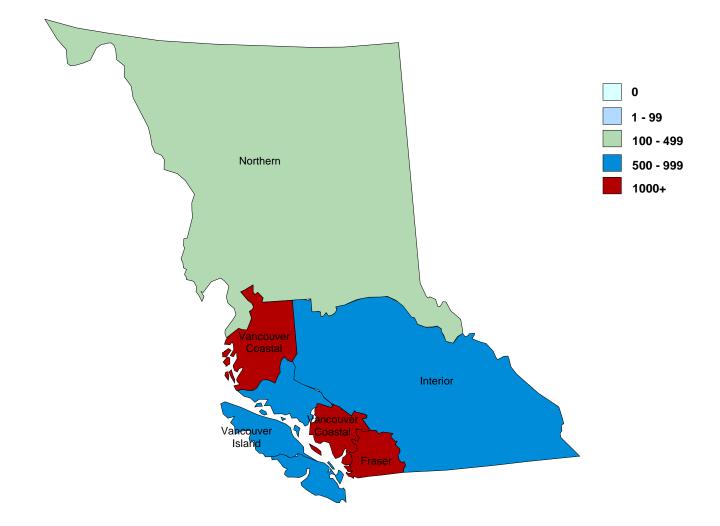




April 2021

## 1.1 Distribution of men and women on antiretroviral therapy in British Columbia by Health Authority

N = 7436



Health Authority	Male	Female	All	
FRASER	1460	447	1907	
INTERIOR	431	100	531	
NORTHERN	137	84	221	
VANCOUVER COASTAL	3352	443	3795	
VANCOUVER ISLAND	794	160	954	
	6174	1234	7408	
		Unknown/not stated:	28	
		Total:	7436	

#### **Definitions:**

On antiretroviral therapy defined as being on treatment in the current month

Unknown/not stated defined as being on treatment in the current month, and city of residence unknown



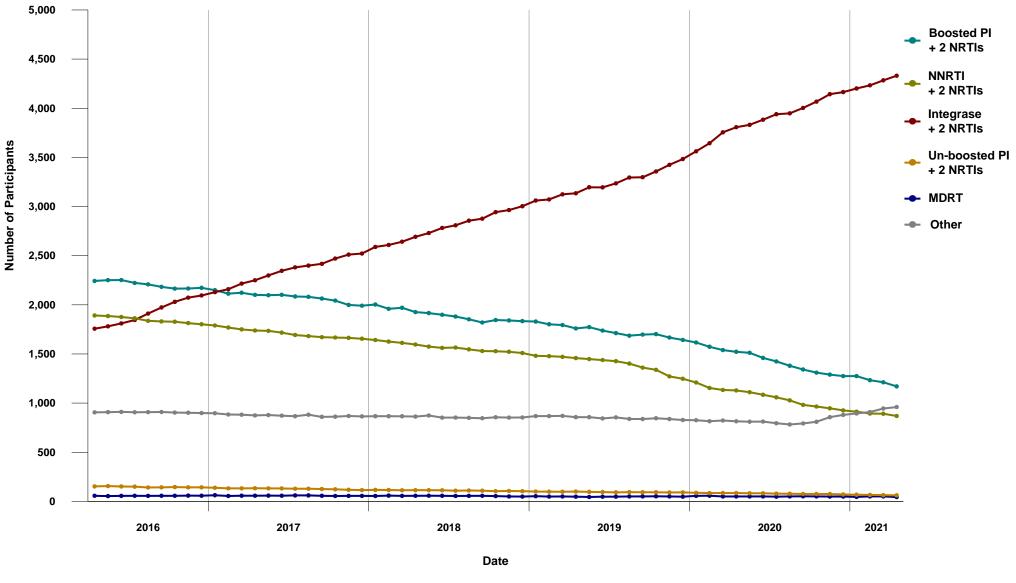
BRITISH COLUMBIA CENTRE for EXCELLENCE in HIV/AIDS





Monthly Report

1.2 Distribution of Participants in HIV/AIDS Drug Treatment Program by Regimen Class (April 2016 - April 2021)



Ministry of Health



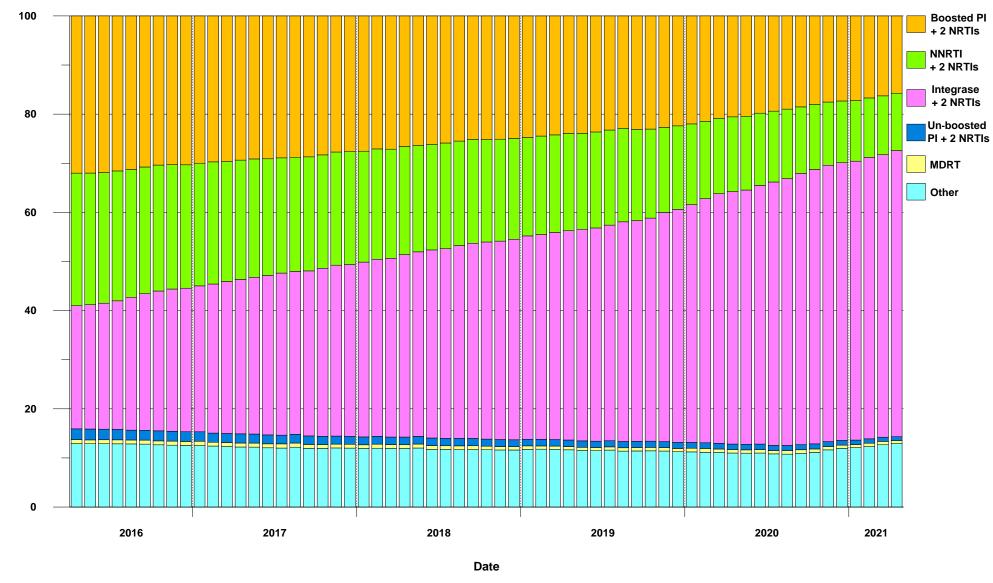
**BRITISH COLUMBIA** 

in HIV/AIDS

**CENTRE** for **EXCELLENCE** 

HEALTH CARE How you want to be treated.

Monthly Report





% of Participants

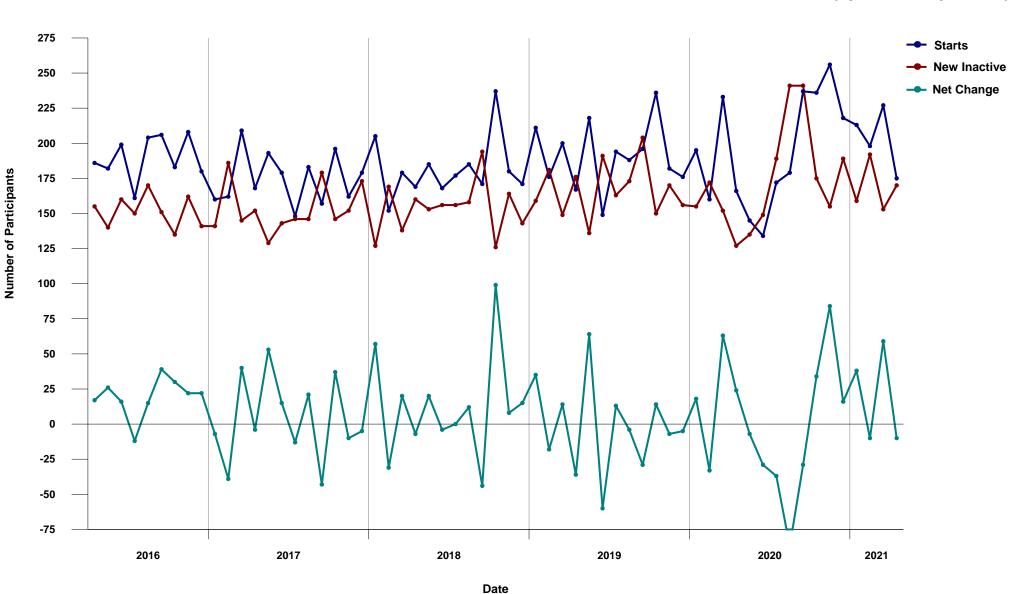


BRITISH COLUMBIA CENTRE for EXCELLENCE in HIV/AIDS





Monthly Report

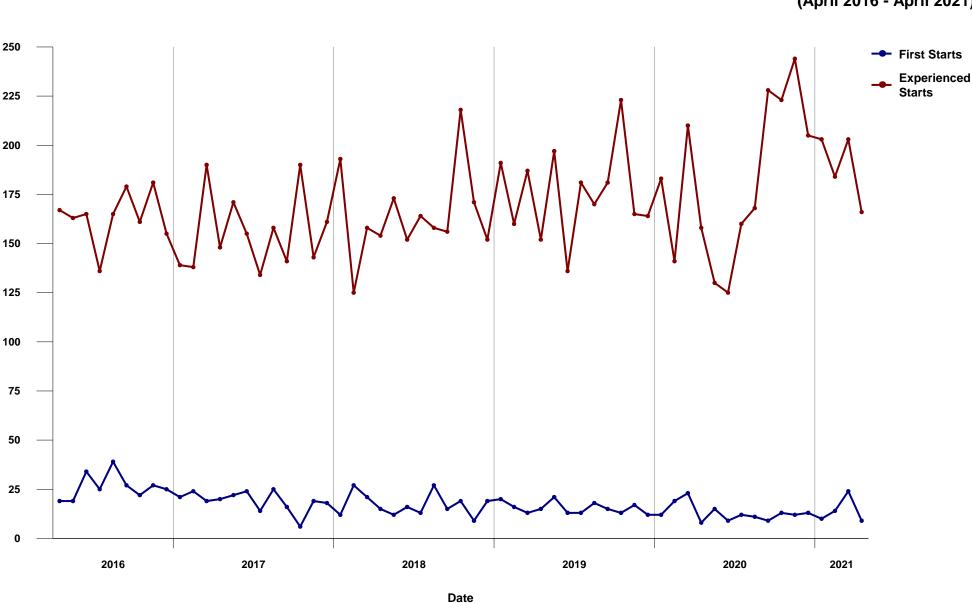


1.4 BC-CfE Enrollment: Net Number of New Antiretroviral Participants (April 2016 - April 2021)

BRITISH COLUMBIA CENTRE for EXCELLENCE in HIV/AIDS



Monthly Report



Number of Participants

BRITISH COLUMBIA CENTRE for EXCELLENCE in HIV/AIDS

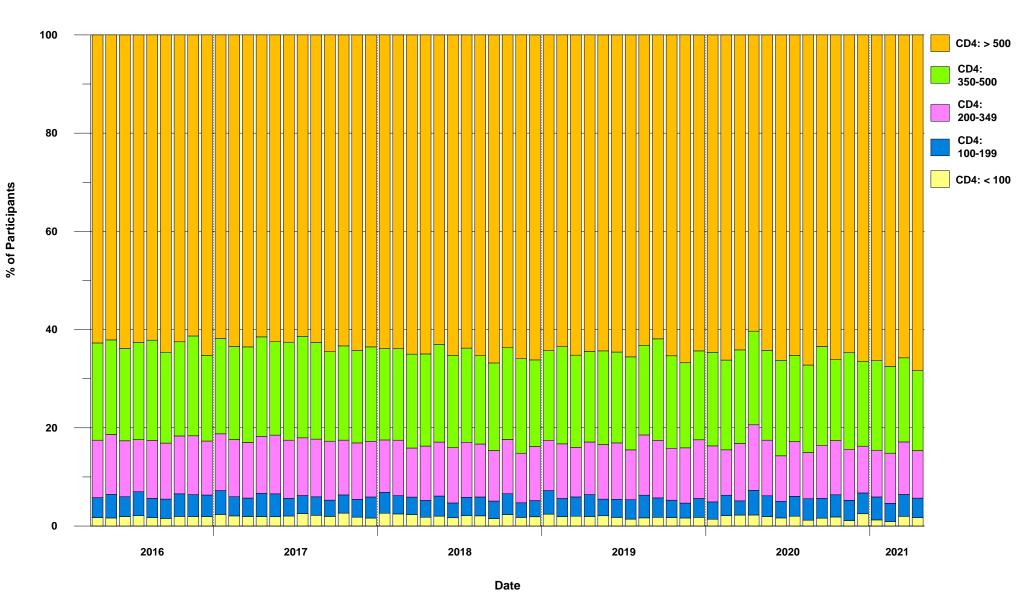
E **Providence** HEALTH CARE How you want to be treated.



This document is best viewed in colour. Drug definitions available in the back.

1.5 BC-CfE Enrollment: New Antiretroviral Participants (April 2016 - April 2021)

Monthly Report

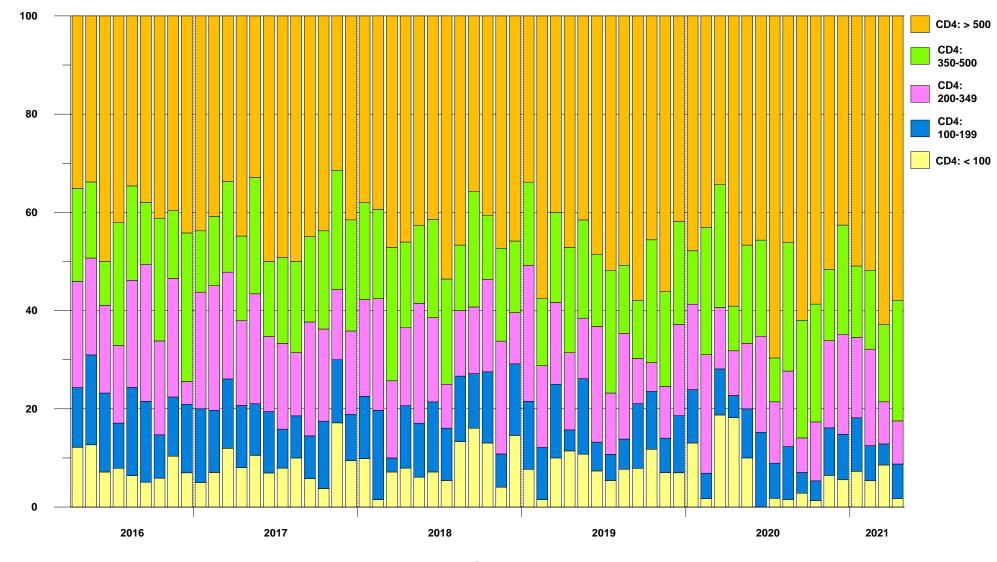


1.6 Percent Distribution of Active Participants by CD4 Count (April 2016 - April 2021)

BRITISH COLUMBIA CENTRE for EXCELLENCE in HIV/AIDS HEALTH CARE How you want to be treated.



Monthly Report



1.7 Percent Distribution of Inactive Participants by CD4 Count (April 2016 - April 2021)



% of Participants

BRITISH COLUMBIA CENTRE for EXCELLENCE in HIV/AIDS



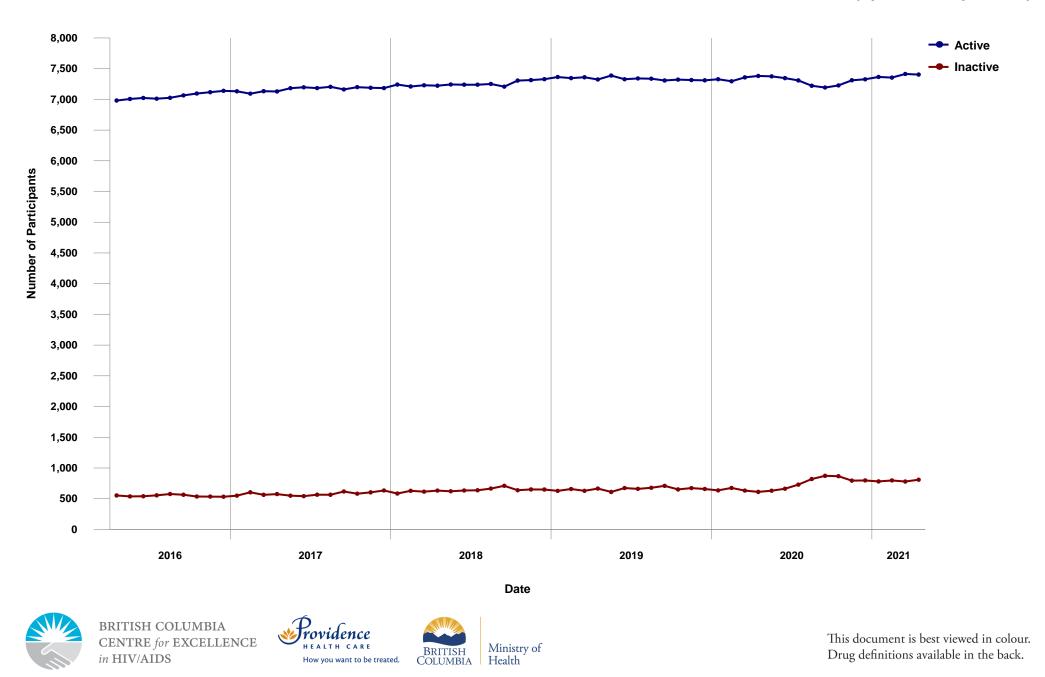


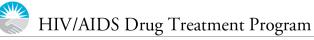
This document is best viewed in colour. Drug definitions available in the back.

Date

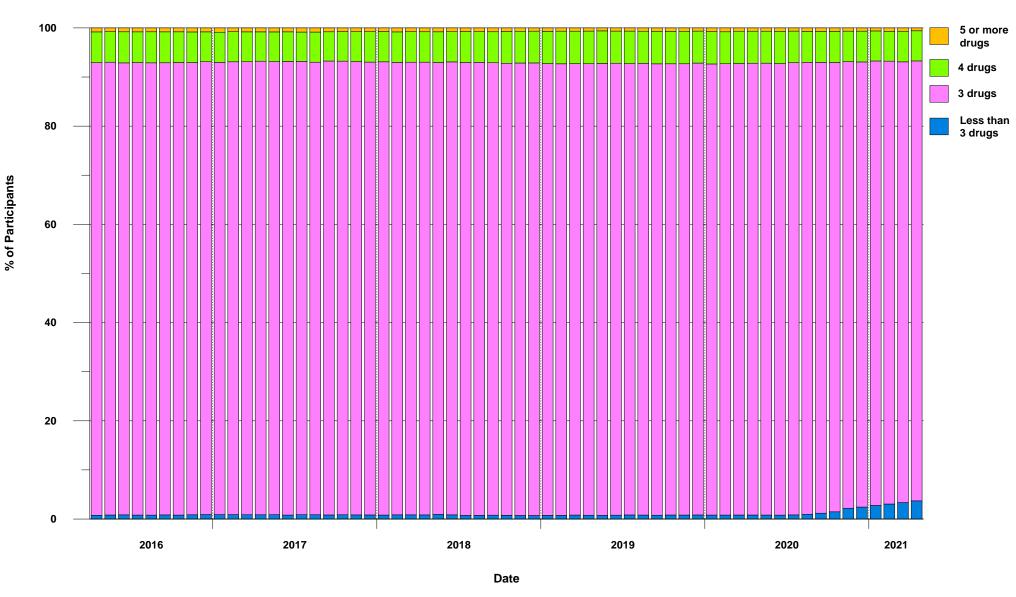
Monthly Report

1.8 Active and Inactive Participants (April 2016 - April 2021)





Monthly Report



1.9 Percent Distribution of Participants on ARV Therapy by Number of Drugs (April 2016 - April 2021)

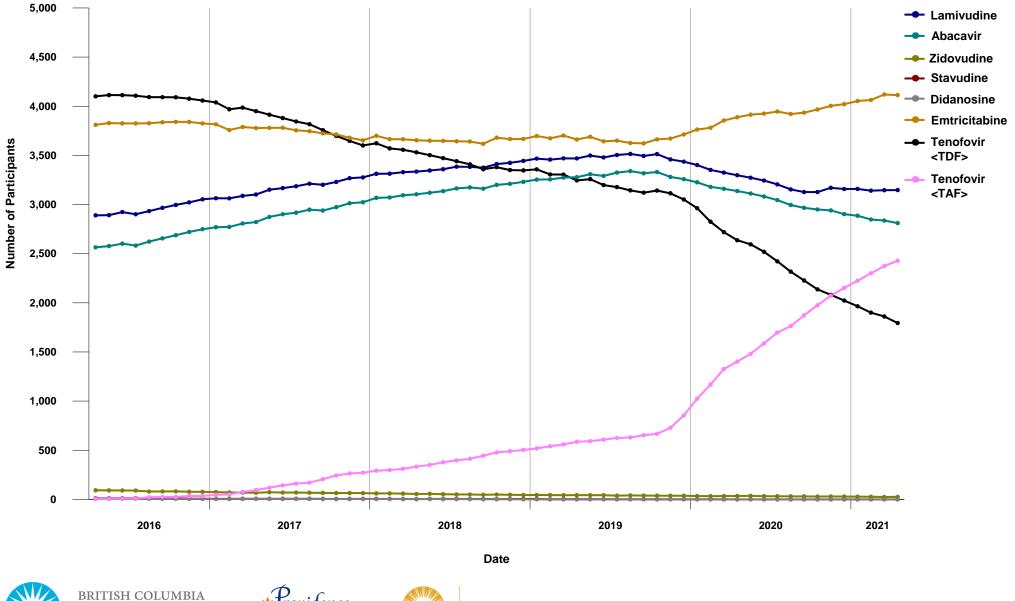
BRITISH COLUMBIA CENTRE for EXCELLENCE in HIV/AIDS

HEALTH CARE How you want to be treated.



Monthly Report





rovidence HEALTH CARE How you want to be treated.



Ministry of

## Monthly Report

60

50

40

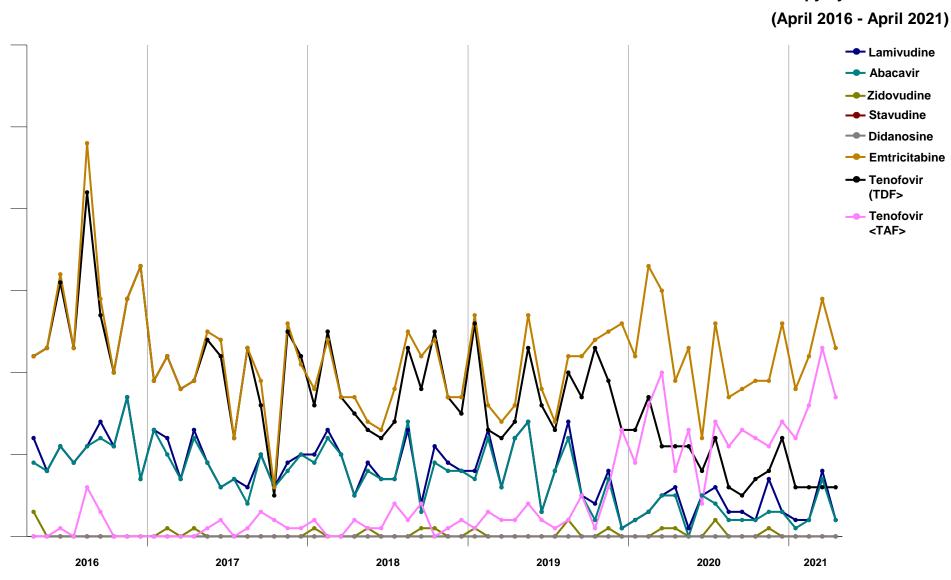
30

20

10

0

Number of Participants



Date

1.11

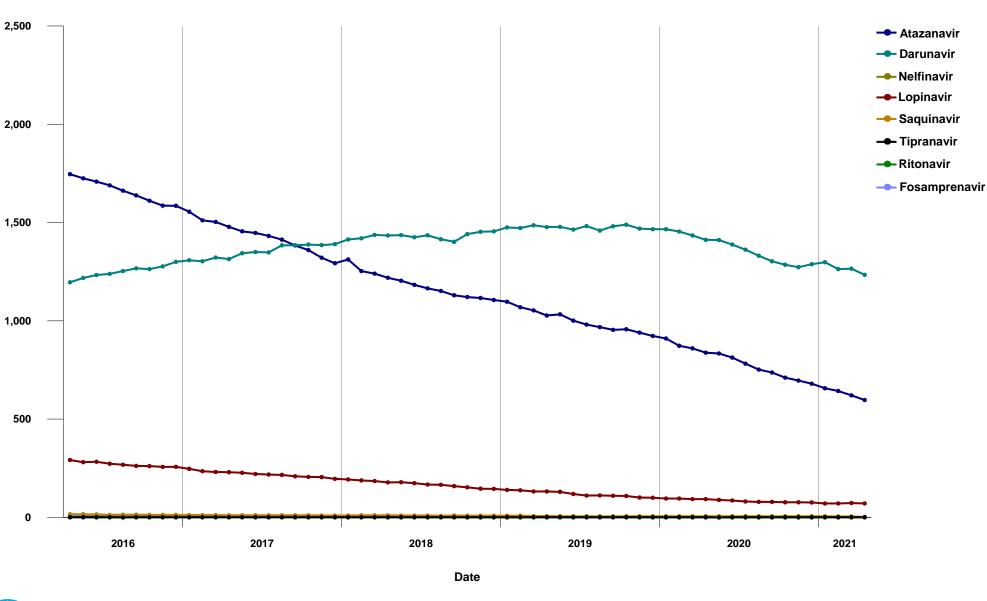
Distribution of Participants on Nucleoside/Nucleotide Analogues at the time of first start of ARV Therapy by INGREDIENT



BRITISH COLUMBIA CENTRE for EXCELLENCE in HIV/AIDS HEALTH CARE How you want to be treated.



## Monthly Report



1.12 Distribution of Participants on Protease Inhibitor by INGREDIENT (April 2016 - April 2021)

Number of Participants

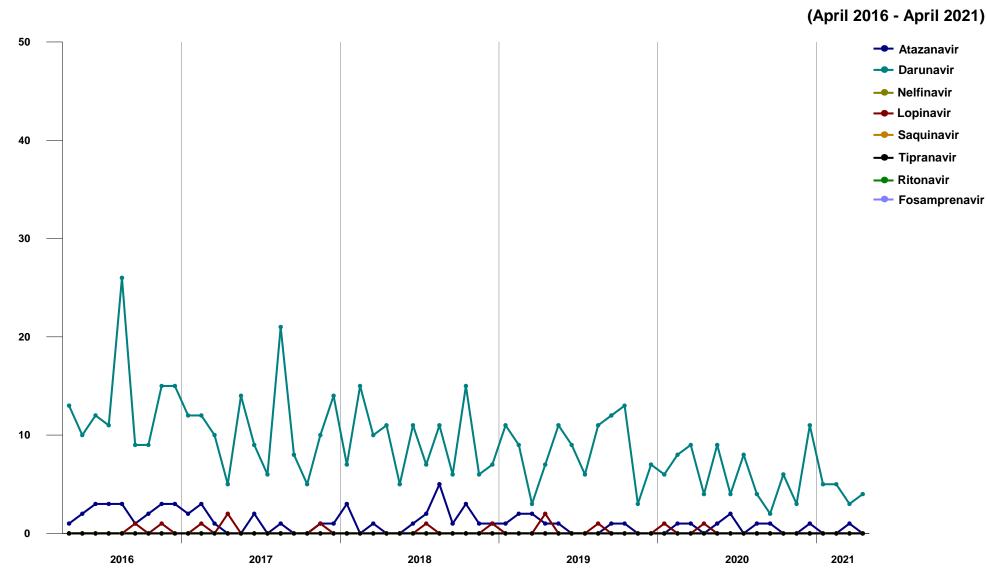
BRITISH COLUMBIA CENTRE for EXCELLENCE in HIV/AIDS







Monthly Report



1.13 Distribution of Participants on Protease Inhibitor at the time of first start of ARV Therapy by INGREDIENT



Number of Participants

Date

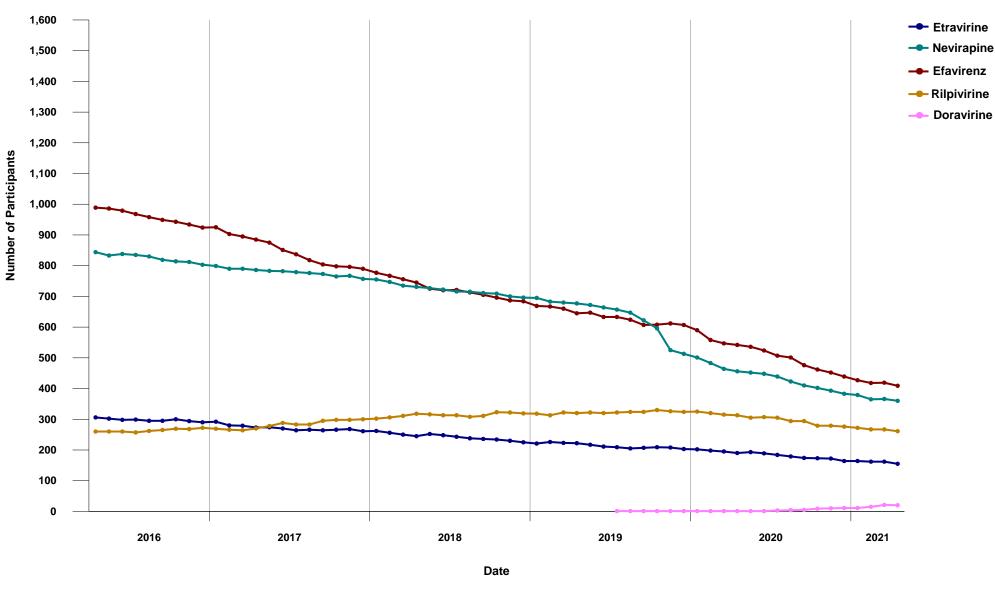


BRITISH COLUMBIA CENTRE for EXCELLENCE in HIV/AIDS





## Monthly Report



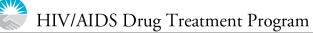
1.14 Distribution of Participants on Non-Nucleosides by INGREDIENT (April 2016 - April 2021)



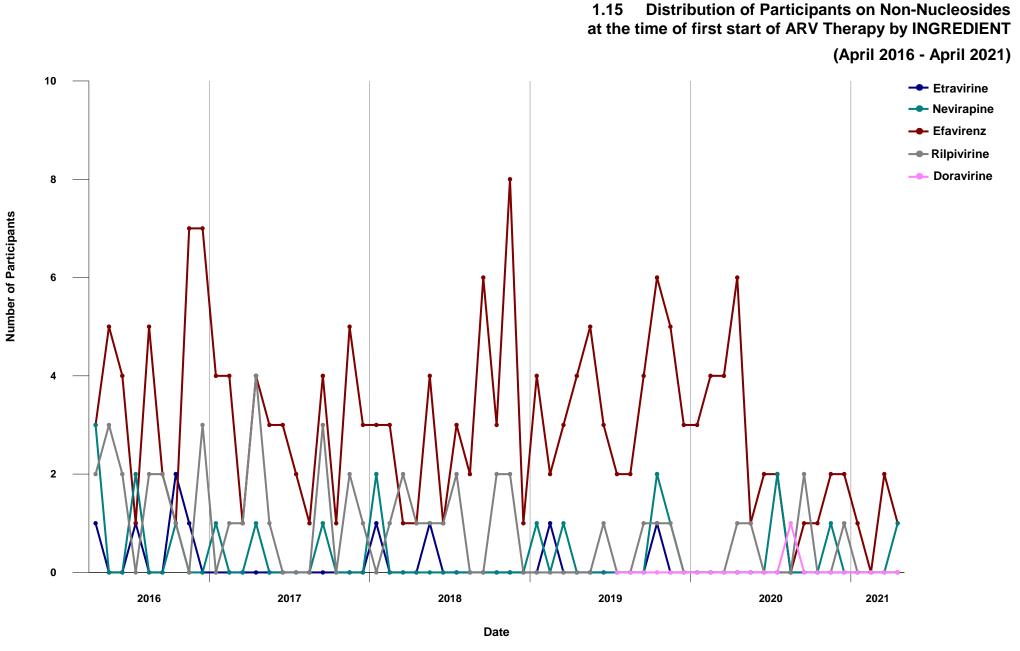
BRITISH COLUMBIA CENTRE for EXCELLENCE in HIV/AIDS







Monthly Report



BRITISH COLUMBIA CENTRE for EXCELLENCE in HIV/AIDS





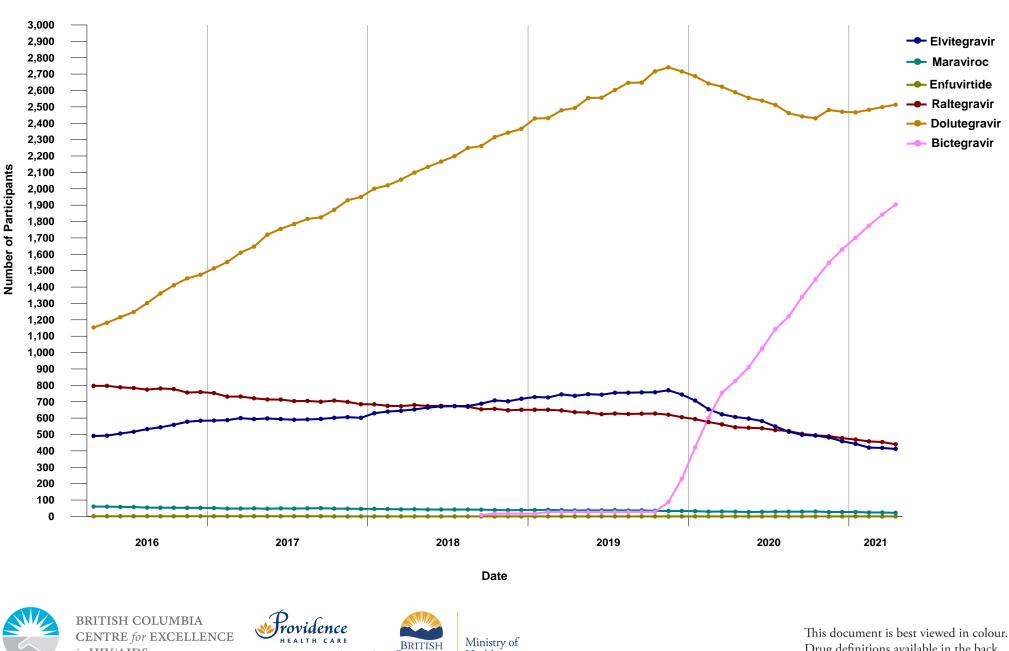
Monthly Report

in HIV/AIDS

How you want to be treated.

COLUMBIA

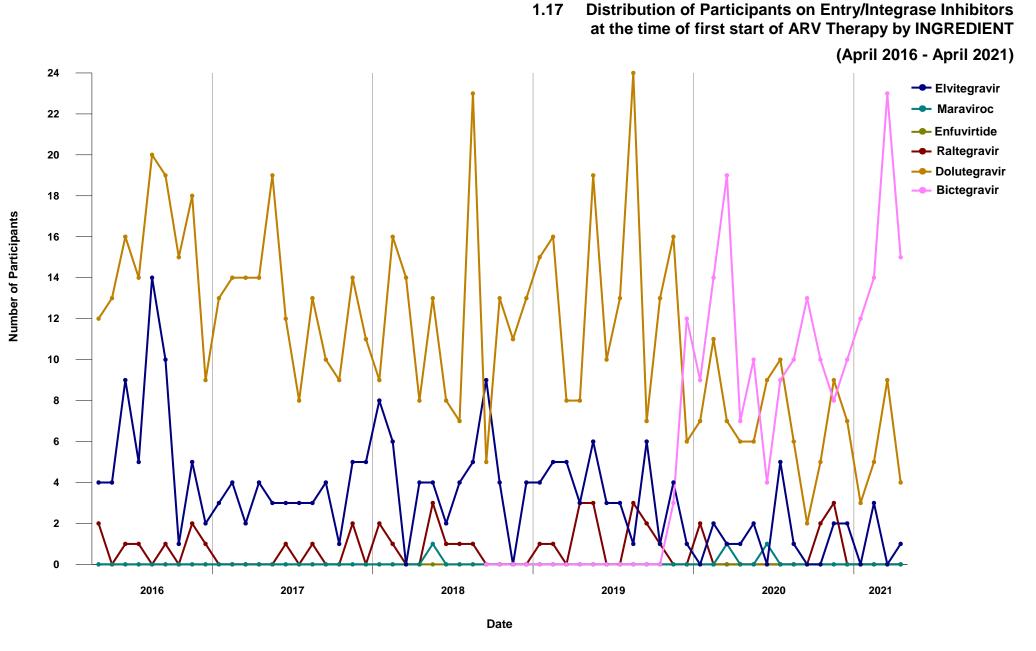
Health



Distribution of Participants on Entry/Integrase Inhibitors by INGREDIENT 1.16 (April 2016 - April 2021)

Drug definitions available in the back.

Monthly Report



1.17



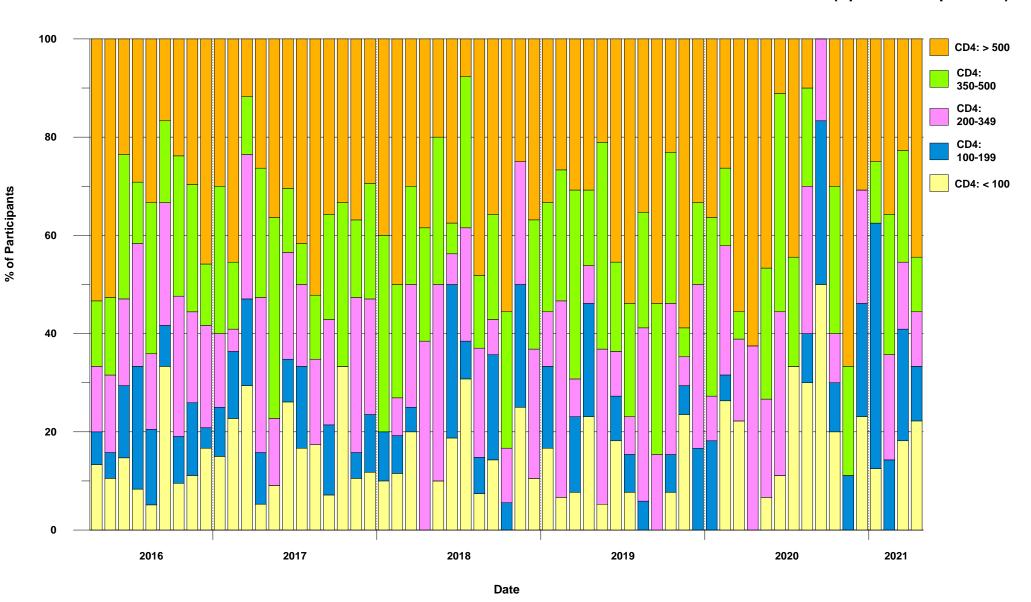
BRITISH COLUMBIA

in HIV/AIDS

**CENTRE** for **EXCELLENCE** 

rovidence HEALTH CARE Ministry of Health BRITISH COLUMBIA How you want to be treated.

Monthly Report



1.18 Baseline CD4 for Antiretroviral First Starts (April 2016 - April 2021)

BRI CEN in H

BRITISH COLUMBIA CENTRE for EXCELLENCE in HIV/AIDS





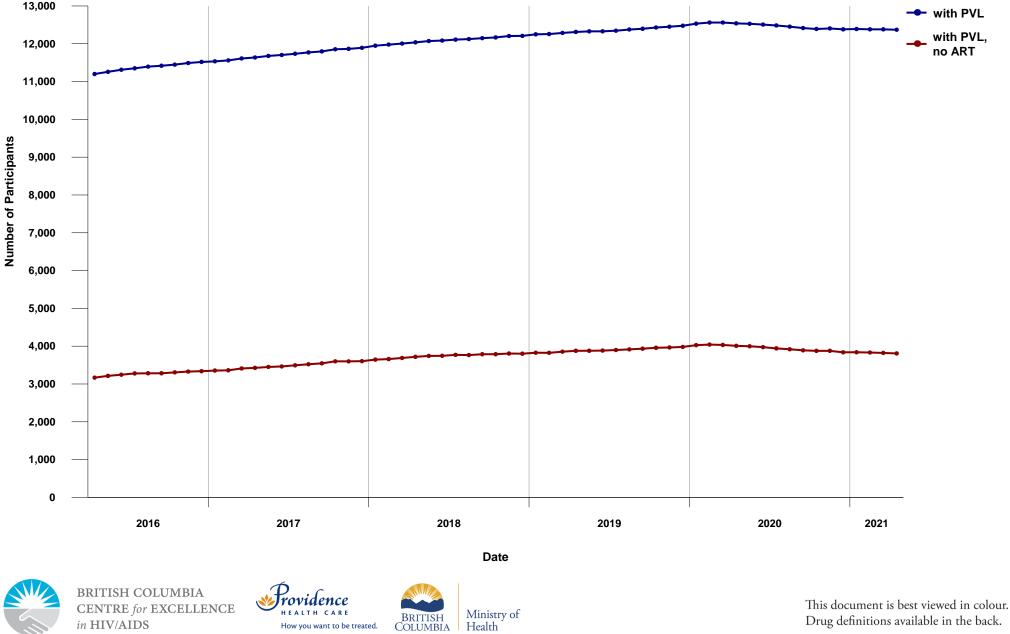
Monthly Report

in HIV/AIDS

How you want to be treated.

COLUMBIA

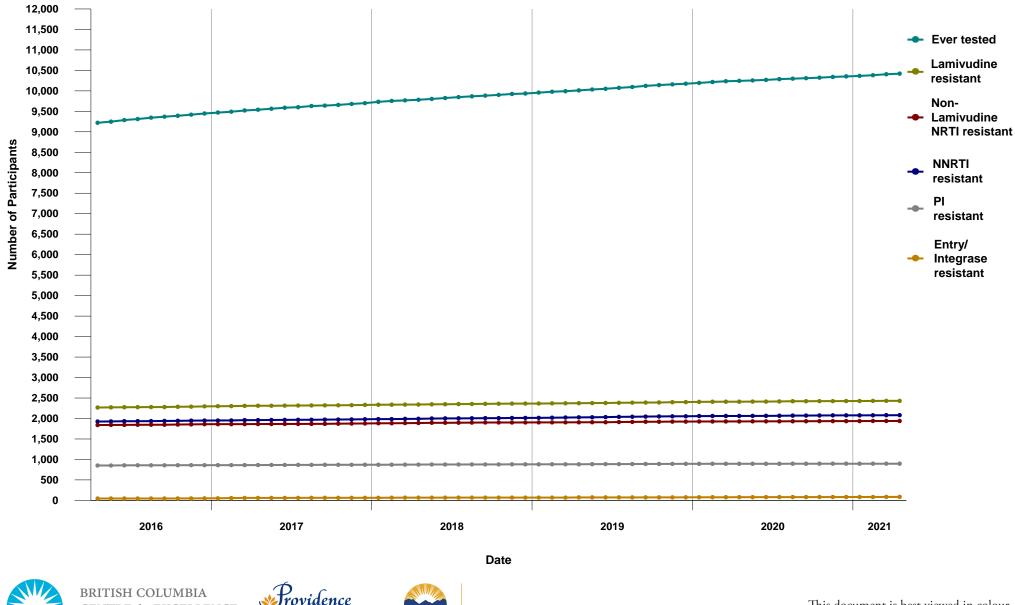




Monthly Report

**CENTRE** for **EXCELLENCE** 

in HIV/AIDS



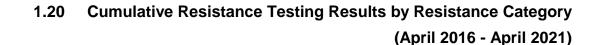
Ministry of Health

BRITISH

COLUMBIA

CARE

How you want to be treated.



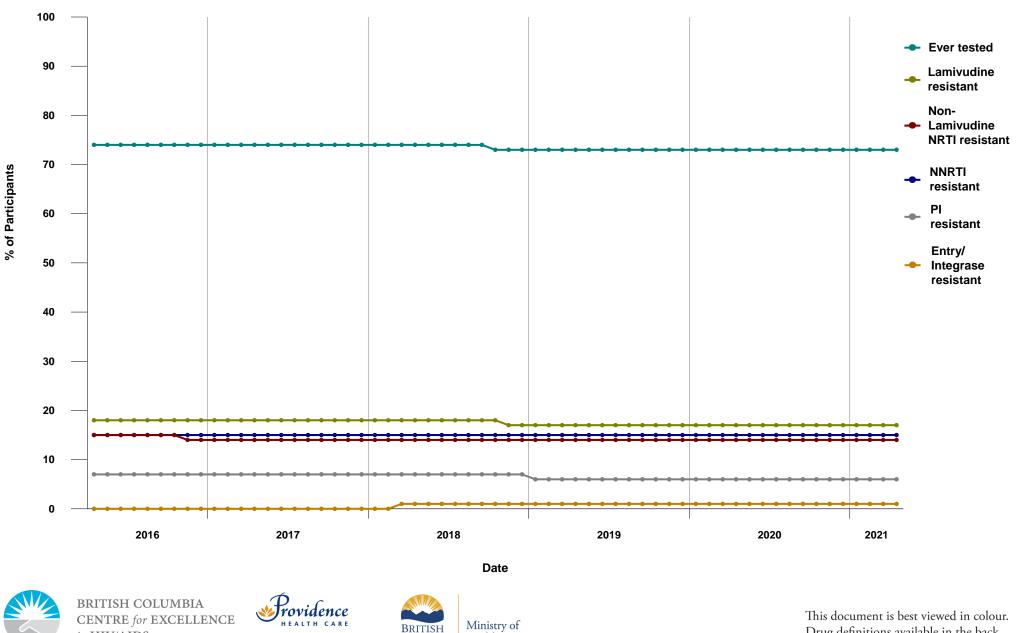
Monthly Report

in HIV/AIDS

How you want to be treated.

COLUMBIA

Health





Drug definitions available in the back.



## 2.1 Duration of ARV treatment in the Province of BC, 1987-2021 (for HIV+ persons currently on treatment)

Start Year	Duration (years) Median	Male	Female	All	Curr (n)	ent CD4 Median		ent PVL Median	Current ARV Median
1987	29	5	0	5	2	615	5	<40	4
1988	30	5	0	5	3	650	5	<40	3
1989	28	53	1	54	26	520	48	<40	3
1990	27	53	1	54	31	540	51	<40	3
1991	27	37	3	40	21	560	37	<40	3
1992	27	60	5	65	33	530	61	<40	3
1993	26	123	14	137	90	520	130	<40	3
1994	24	77	12	89	58	600	81	<40	3
1995	24	128	19	147	101	530	143	<40	3
1996	22	316	45	361	230	590	342	<40	3
1997	20	275	33	308	207	590	282	<40	3
1998	20	195	43	238	161	560	212	<40	3
1999	19	155	39	194	128	575	172	<40	3
2000	20	120	32	152	105	640	139	<40	3
2001	19	118	27	145	95	630	131	<40	3
2002	18	124	24	148	96	595	134	<40	3
2003	18	140	26	166	109	610	152	<40	3
2004	16	149	37	186	118	590	165	<40	3
2005	16	183	41	224	152	645	199	<40	3
2006	15	172	41	213	146	610	195	<40	3
2007	14	236	49	285	189	610	253	<40	3
2008	13	279	67	346	246	660	313	<40	3
2009	12	302	64	366	240	625	324	<40	3
2010	11	261	67	328	228	650	289	<40	3
2011	10	328	70	398	256	700	344	<40	3
2012	9	270	62	332	212	705	291	<40	3
2013	8	260	63	323	216	705	282	<40	3
2014	7	277	50	327	194	692	286	<40	3
2015	6	276	45	321	223	730	294	<40	3
2016	5	262	55	317	203	680	272	<40	3
2017	4	218	32	250	176	670	229	<40	3
2018	3	195	56	251	168	700	229	<40	3

#### **Definitions:**

On treatment defined as being on ARV therapy in the specified month and not reported deceased **Duration** defined as cumulative years on ARV therapy, excluding periods of treatment interruption **Current CD4 and PVL tests** defined as tests done in the last 6 months (most recent) **Current ARV** defined as number of ARV drugs in the current regimen



BRITISH COLUMBIA CENTRE for EXCELLENCE in HIV/AIDS







## 2.1 Duration of ARV treatment in the Province of BC, 1987-2021 (for HIV+ persons currently on treatment)

Start Year	Duration (years) Median	Male	Female	All	Cur (n)	rent CD4 Median	Cur (n)	rent PVL Median	Current ARV Median
2019	2	232	42	274	196	620	244	<40	3
2020	1	195	56	251	189	660	234	<40	3
2021	0	88	16	104	95	500	98	<40	3
Total:		6167	1237	7404					

**Definitions:** 

On treatment defined as being on ARV therapy in the specified month and not reported deceased **Duration** defined as cumulative years on ARV therapy, excluding periods of treatment interruption **Current CD4 and PVL tests** defined as tests done in the last 6 months (most recent) **Current ARV** defined as number of ARV drugs in the current regimen



BRITISH COLUMBIA CENTRE for EXCELLENCE in HIV/AIDS







#### 2.2 Median Viral Load and CD4 for Active patients in Drug Treatment Program

MON-YYYY	# of patients	Median # of therapy days	# of patients with PVL test	Median PVL	# of patients with CD4 test	Median CD4
JAN-2020	7358	774	2227	<40	1727	610
FEB-2020	7330	776	1882	<40	1417	620
MAR-2020	7387	768	1628	<40	1207	620
APR-2020	7408	770	767	<40	577	600
MAY-2020	7398	776	1186	<40	892	600
JUN-2020	7374	783	1558	<40	1147	620
JUL-2020	7344	794	1917	<40	1436	610
AUG-2020	7268	791	1847	<40	1330	630
SEP-2020	7248	784	1735	<40	1239	620
OCT-2020	7279	776	1782	<40	1305	630
NOV-2020	7361	764	1858	<40	1278	610
DEC-2020	7365	752	1542	<40	1082	630
JAN-2021	7398	741	1941	<40	1366	630
FEB-2021	7386	748	1786	<40	1233	630
MAR-2021	7448	743	2017	<40	1366	630
APR-2021	7436	746	1828	<40	1230	640

#### Definitions:

Active patient defined as being on ARV treatment in the specified month

**Therapy days** defined as number of consecutive days on ARV treatment (most recent uninterrupted period) **PVL and CD4 tests** defined as tests done in the specified month









#### 2.3 Median Viral Load and CD4 for Inactive patients in Drug Treatment Program

MON-YYYY	# of patients	Median # days of off therapy	# of patients with PVL test	Median PVL	# of patients with CD4 test	Median CD4
JAN-2020	635	185	70	354	46	435
FEB-2020	675	173	71	<40	58	480
MAR-2020	632	188	50	<40	32	415
APR-2020	611	204	28	116	22	555
MAY-2020	630	187	42	<50	30	490
JUN-2020	662	181	56	<40	46	480
JUL-2020	729	161	72	<40	56	625
AUG-2020	820	142	75	<40	65	470
SEP-2020	872	137	93	<40	71	610
OCT-2020	866	178	87	<40	75	570
NOV-2020	794	192	78	<40	62	510
DEC-2020	797	187	65	<40	54	430
JAN-2021	781	204	73	<40	55	510
FEB-2021	797	199	70	<40	56	510
MAR-2021	779	252	88	<40	70	630
APR-2021	809	262	73	<40	57	610

#### **Definitions:**

**Inactive patient** defined as not deceased, not being on ARV treatment in the specified month (but previously treated with ARVs), and had contact with program in past 5 years

Days off therapy defined as number of days elapsed since last ARV treatment

PVL and CD4 tests defined as tests done in the specified month







Monthly Report

MON-YYYY	Currently on ARV Therapy	Currently off ARV Therapy	Deceased	First Starts	Experienced Starts	New Inactive	Net Change	Cumulative Patients
JAN-2020	7328	635	10	12	183	155	18	13903
FEB-2020	7295	675	12	19	141	172	-33	13939
MAR-2020	7358	632	14	23	210	152	63	13975
APR-2020	7382	611	12	8	158	127	24	14000
MAY-2020	7375	630	10	15	130	135	-7	14025
JUN-2020	7346	662	8	9	125	149	-29	14042
JUL-2020	7309	729	15	12	160	189	-37	14074
AUG-2020	7222	820	18	11	168	241	-87	14094
SEP-2020	7193	872	19	9	228	241	-29	14115
OCT-2020	7227	866	20	13	223	175	34	14136
NOV-2020	7311	794	12	12	244	155	84	14162
DEC-2020	7327	797	10	13	205	189	16	14191
JAN-2021	7365	781	14	10	203	159	38	14211
FEB-2021	7355	797	15	14	184	192	-10	14235
MAR-2021	7414	779	14	24	203	153	59	14272
APR-2021	7404	809	13	9	166	170	-10	14297

#### 2.4 BC-CfE Enrollment

**Definitions:** 

Currently on ARV Therapy defined as being on ARV treatment in the specified month, and not deceased/moved out of BC

Currently off ARV Therapy defined as not being on ARV treatment in the specified month, not deceased/moved out of BC, but on ARVs in the past

Deceased defined as deceased in the specified month, and being on ARV treatment in the previous month

First Starts defined as starting ARV treatment in the specified month for the first time (ARV naive)

Experienced Starts defined as starting ARV treatment in the specified month, but previously being treated with ARVs

New Inactive defined as not being on ARV treatment in the specified month, not deceased/moved out of BC, but on ARV treatment in the previous month, and had contact with the program in the past 5 years

Net Change is defined as difference between ARV starts (First and Experienced) and ARV stops (Deceased/Moved out of BC and New Inactive)



BRITISH COLUMBIA CENTRE for EXCELLENCE in HIV/AIDS





Monthly Report

## 2.5 Percent Distribution of Participants on ARV Therapy by Number of Drugs

MON-YYYY	Less than 3 Drugs	3 Drugs	4 Drugs	5 or more Drugs	AII ARV	Less than 3 Drugs%	3 Drugs%	4 Drugs%	5 or more Drugs%	Total%
JAN-2020	60	6758	484	56	7358	0.82%	91.85%	6.58%	0.76%	100.00%
FEB-2020	59	6736	477	58	7330	0.80%	91.90%	6.51%	0.79%	100.00%
MAR-2020	60	6790	487	50	7387	0.81%	91.92%	6.59%	0.68%	100.00%
APR-2020	61	6814	483	50	7408	0.82%	91.98%	6.52%	0.67%	100.00%
MAY-2020	60	6807	481	50	7398	0.81%	92.01%	6.50%	0.68%	100.00%
JUN-2020	59	6779	485	51	7374	0.80%	91.93%	6.58%	0.69%	100.00%
JUL-2020	62	6762	472	48	7344	0.84%	92.08%	6.43%	0.65%	100.00%
AUG-2020	71	6688	458	51	7268	0.98%	92.02%	6.30%	0.70%	100.00%
SEP-2020	86	6653	457	52	7248	1.19%	91.79%	6.31%	0.72%	100.00%
OCT-2020	107	6659	462	51	7279	1.47%	91.48%	6.35%	0.70%	100.00%
NOV-2020	162	6693	457	49	7361	2.20%	90.93%	6.21%	0.67%	100.00%
DEC-2020	180	6675	461	49	7365	2.44%	90.63%	6.26%	0.67%	100.00%
JAN-2021	205	6695	452	46	7398	2.77%	90.50%	6.11%	0.62%	100.00%
FEB-2021	226	6661	448	51	7386	3.06%	90.18%	6.07%	0.69%	100.00%
MAR-2021	250	6683	464	51	7448	3.36%	89.73%	6.23%	0.68%	100.00%
APR-2021	275	6661	456	44	7436	3.70%	89.58%	6.13%	0.59%	100.00%

#### **Definitions:**

Number of Drugs is calculated as number of individual drugs in ARV Therapy (excluding low dose ritonavir used for boosting a protease inhibitor)





Monthly Report

## 2.6 Number of Participants on Nucleoside/Nucleotide Analogues by INGREDIENT

		lamiv	udine			aba	cavir			zidovu	udine			stavu	dine		te	nofovi	r <taf< th=""><th>&gt;</th><th>te</th><th>nofovi</th><th>r <tdf< th=""><th>-&gt;</th><th></th><th>emtric</th><th>itabine</th><th>;</th></tdf<></th></taf<>	>	te	nofovi	r <tdf< th=""><th>-&gt;</th><th></th><th>emtric</th><th>itabine</th><th>;</th></tdf<>	->		emtric	itabine	;
	Init	ial	All		Initia	al	All		Initia	al	All		Initi	al	All		Init	tial	All		Init	ial	All		Init	ial	All	
JAN-2020	2	8%	3402 47	%	2	8%	3226	45%	0	0%	34	0%	0	0%	1	0%	9	38%	1024	14%	13	54%	2963	41%	22	92%	3763	52%
FEB-2020	3	8%	3352 47	%	3	8%	3180	45%	0	0%	33	0%	0	0%	1	0%	16	44%	1169	16%	17	47%	2825	40%	33	92%	3781	53%
MAR-2020	5	14%	3325 46	%	5	14%	3160	44%	1	3%	34	0%	0	0%	1	0%	20	56%	1326	18%	11	31%	2719	38%	30	83%	3855	54%
APR-2020	6	24%	3298 46	%	5	20%	3137	43%	1	4%	35	0%	0	0%	0	0%	8	32%	1402	19%	11	44%	2637	37%	19	76%	3888	54%
MAY-2020	1	4%	3273 45	%	0	0%	3112	43%	0	0%	36	0%	0	0%	0	0%	13	54%	1481	21%	11	46%	2595	36%	23	96%	3914	54%
JUN-2020	5	29%	3244 45	%	5	29%	3082	43%	0	0%	33	0%	0	0%	0	0%	4	24%	1587	22%	8	47%	2519	35%	12	71%	3925	55%
JUL-2020	6	19%	3205 45	%	4	13%	3045	43%	2	6%	32	0%	0	0%	0	0%	14	44%	1697	24%	12	38%	2422	34%	26	81%	3946	55%
AUG-2020	3	15%	3154 45	%	2	10%	2995	42%	0	0%	31	0%	0	0%	0	0%	11	55%	1763	25%	6	30%	2317	33%	17	85%	3921	55%
SEP-2020	3	14%	3127 44	%	2	10%	2966	42%	0	0%	31	0%	0	0%	0	0%	13	62%	1873	26%	5	24%	2227	32%	18	86%	3935	56%
OCT-2020	2	10%	3127 44	%	2	10%	2950	42%	0	0%	29	0%	0	0%	0	0%	12	57%	1975	28%	7	33%	2137	30%	19	90%	3967	56%
NOV-2020	7	27%	3170 44	%	3	12%	2940	41%	1	4%	30	0%	0	0%	0	0%	11	42%	2073	29%	8	31%	2081	29%	19	73%	4004	56%
DEC-2020	3	10%	3158 44	%	3	10%	2902	40%	0	0%	29	0%	0	0%	0	0%	14	48%	2151	30%	12	41%	2023	28%	26	90%	4021	56%
JAN-2021	2	10%	3159 44	%	1	5%	2886	40%	0	0%	28	0%	0	0%	0	0%	12	60%	2225	31%	6	30%	1965	27%	18	90%	4053	56%
FEB-2021	2	8%	3141 44	%	2	8%	2848	39%	0	0%	27	0%	0	0%	0	0%	16	67%	2300	32%	6	25%	1900	26%	22	92%	4064	56%
MAR-2021	8	22%	3146 43	%	7	19%	2837	39%	0	0%	25	0%	0	0%	0	0%	23	62%	2374	33%	6	16%	1861	26%	29	78%	4120	57%
APR-2021	2	8%	3147 43	%	2	8%	2811	39%	0	0%	26	0%	0	0%	0	0%	17	68%	2428	33%	6	24%	1794	25%	23	92%	4113	57%

**Definitions:** 

Initial is defined as number of patients whose first ARV treatment with the BC-CfE DTP contains INGREDIENT;

% is calculated as ratio of "Initial" and number of patients whose first treatment is of given CLASS

All is defined as number of patients on ARV treatment which contains INGREDIENT;

% is calculated as ratio of "All" and number of patients whose treatment is of given CLASS



BRITISH COLUMBIA CENTRE for EXCELLENCE in HIV/AIDS



Monthly Report

	fo	samp	renavi	r		ataza	navir	daru	navir		lopin	avir			ritona	avir			saqui	inavir			tiprar	navir	
	Initi	al	All		Init	ial	All	Initial	All	Initi	al	All		Init	ial	All		Initi	al	All		Initi	al	All	
JAN-2020	0	0%	2	0%	0	0%	910 37%	6 86%	1466 59%	1	14%	96	4%	0	0%	1	0%	0	0%	6	0%	0	0%	1	0%
FEB-2020	0	0%	2	0%	1	11%	873 36%	8 89%	1454 60%	0	0%	96	4%	0	0%	1	0%	0	0%	6	0%	0	0%	1	0%
MAR-2020	0	0%	2	0%	1	10%	860 36%	9 90%	1434 60%	0	0%	93	4%	0	0%	1	0%	0	0%	6	0%	0	0%	1	0%
APR-2020	0	0%	2	0%	0	0%	838 36%	4 80%	1412 60%	1	20%	93	4%	0	0%	1	0%	0	0%	6	0%	0	0%	1	0%
MAY-2020	0	0%	2	0%	1	10%	834 36%	9 90%	1411 60%	0	0%	89	4%	0	0%	0	0%	0	0%	6	0%	0	0%	0	0%
JUN-2020	0	0%	2	0%	2	33%	813 35%	4 67%	1388 61%	0	0%	86	4%	0	0%	1	0%	0	0%	6	0%	0	0%	1	0%
JUL-2020	0	0%	1	0%	0	0%	782 35%	8 100%	1362 61%	0	0%	81	4%	0	0%	1	0%	0	0%	6	0%	0	0%	1	0%
AUG-2020	0	0%	1	0%	1	20%	752 35%	4 80%	1331 62%	0	0%	79	4%	0	0%	1	0%	0	0%	6	0%	0	0%	1	0%
SEP-2020	0	0%	0	0%	1	33%	737 35%	2 67%	1303 61%	0	0%	79	4%	0	0%	1	0%	0	0%	6	0%	0	0%	1	0%
OCT-2020	0	0%	0	0%	0	0%	711 34%	6 100%	1285 62%	0	0%	77	4%	0	0%	1	0%	0	0%	6	0%	0	0%	1	0%
NOV-2020	0	0%	1	0%	0	0%	696 34%	3 100%	1273 62%	0	0%	77	4%	0	0%	1	0%	0	0%	6	0%	0	0%	1	0%
DEC-2020	0	0%	1	0%	1	8%	680 33%	11 92%	1288 63%	0	0%	76	4%	0	0%	1	0%	0	0%	6	0%	0	0%	1	0%
JAN-2021	0	0%	1	0%	0	0%	657 32%	5 100%	1298 64%	0	0%	71	3%	0	0%	1	0%	0	0%	6	0%	0	0%	1	0%
FEB-2021	0	0%	1	0%	0	0%	643 33%	5 100%	1263 64%	0	0%	71	4%	0	0%	1	0%	0	0%	5	0%	0	0%	1	0%
MAR-2021	0	0%	1	0%	1	25%	621 32%	3 75%	1265 65%	0	0%	73	4%	0	0%	1	0%	0	0%	5	0%	0	0%	1	0%
APR-2021	0	0%	1	0%	0	0%	597 31%	4 100%	1234 65%	0	0%	71	4%	0	0%	1	0%	0	0%	2	0%	0	0%	1	0%

Ministry of

#### 2.7 Number of Participants on Protease Inhibitor by INGREDIENT

**Definitions:** 

**Initial** is defined as number of patients whose first ARV treatment with the BC-CfE DTP contains INGREDIENT;

% is calculated as ratio of "Initial" and number of patients whose first treatment is of given CLASS

All is defined as number of patients on ARV treatment which contains INGREDIENT;

% is calculated as ratio of "All" and number of patients whose treatment is of given CLASS

Ritonavir - greater than 400 mg total daily dose



BRITISH COLUMBIA **CENTRE** for **EXCELLENCE** in HIV/AIDS



Monthly Report

		dora	virine			efav	irenz			etrav	ririne			nevira	apine			rilpiv	irine	
	Initi	al	All		Initi	al	All		Initi	al	All		Init	tial	All		Init	ial	All	
JAN-2020	0	0%	1	0%	3 1	00%	590	36%	0	0%	202	12%	0	0%	501	31%	0	0%	325	20%
FEB-2020	0	0%	1	0%	4 1	00%	558	36%	0	0%	198	13%	0	0%	483	31%	0	0%	320	21%
MAR-2020	0	0%	1	0%	4 1	00%	547	36%	0	0%	195	13%	0	0%	464	31%	0	0%	315	21%
APR-2020	0	0%	1	0%	6	86%	542	36%	0	0%	190	13%	0	0%	456	30%	1	14%	313	21%
MAY-2020	0	0%	1	0%	1	50%	536	36%	0	0%	193	13%	0	0%	452	30%	1	50%	305	21%
JUN-2020	0	0%	1	0%	2 1	00%	524	36%	0	0%	189	13%	0	0%	448	30%	0	0%	307	21%
JUL-2020	0	0%	3	0%	2	50%	507	35%	0	0%	184	13%	2	50%	439	31%	0	0%	305	21%
AUG-2020	11	00%	4	0%	0	0%	501	36%	0	0%	179	13%	0	0%	423	30%	0	0%	294	21%
SEP-2020	0	0%	5	0%	1	33%	476	35%	0	0%	174	13%	0	0%	410	30%	2	67%	294	22%
OCT-2020	0	0%	9	1%	11	00%	462	35%	0	0%	173	13%	0	0%	402	30%	0	0%	279	21%
NOV-2020	0	0%	10	1%	2	67%	452	35%	0	0%	172	13%	1	33%	393	30%	0	0%	279	21%
DEC-2020	0	0%	11	1%	2	67%	439	35%	0	0%	164	13%	0	0%	383	30%	1	33%	276	22%
JAN-2021	0	0%	11	1%	11	00%	427	34%	0	0%	164	13%	0	0%	379	30%	0	0%	272	22%
FEB-2021	0	0%	15	1%	0	0%	418	34%	0	0%	162	13%	0	0%	365	30%	0	0%	267	22%
MAR-2021	0	0%	21	2%	2 1	00%	419	34%	0	0%	162	13%	0	0%	366	30%	0	0%	267	22%
APR-2021	0	0%	20	2%	1	50%	409	34%	0	0%	155	13%	1	50%	360	30%	0	0%	261	22%

### 2.8 Number of Participants on Non-Nucleosides by INGREDIENT

Ministry of

Health

**Definitions:** 

Initial is defined as number of patients whose first ARV treatment with the BC-CfE DTP contains INGREDIENT;

% is calculated as ratio of "Initial" and number of patients whose first treatment is of given CLASS

All is defined as number of patients on ARV treatment which contains INGREDIENT;

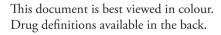
% is calculated as ratio of "All" and number of patients whose treatment is of given CLASS

Doravirine not currently available on BC-CfE Formulary



BRITISH COLUMBIA CENTRE for EXCELLENCE in HIV/AIDS





Monthly Report

[		bicte	gravir			dolute	gravir			elvite	gravir			mara	viroc			ralteg	gravir	
	Init	ial	All		Init	ial	All		Init	ial	All		Initi	ial	All		Init	tial	All	
JAN-2020	9	50%	421	10%	7	39%	2687	62%	0	0%	707	16%	0	0%	32	1%	2	11%	594	14%
FEB-2020	14	52%	602	14%	11	41%	2643	60%	2	7%	654	15%	0	0%	29	1%	0	0%	576	13%
MAR-2020	19	68%	755	17%	7	25%	2623	58%	1	4%	623	14%	1	4%	30	1%	0	0%	562	12%
APR-2020	7	50%	827	18%	6	43%	2589	57%	1	7%	607	13%	0	0%	29	1%	0	0%	544	12%
MAY-2020	10	56%	911	20%	6	33%	2555	56%	2	11%	597	13%	0	0%	27	1%	0	0%	541	12%
JUN-2020	4	31%	1024	22%	9	69%	2538	55%	0	0%	582	13%	1	8%	28	1%	0	0%	538	12%
JUL-2020	9	38%	1142	24%	10	42%	2512	54%	5	21%	549	12%	0	0%	29	1%	0	0%	527	11%
AUG-2020	10	59%	1221	26%	6	35%	2462	52%	1	6%	517	11%	0	0%	29	1%	0	0%	521	11%
SEP-2020	13	87%	1340	28%	2	13%	2442	51%	0	0%	498	10%	0	0%	29	1%	0	0%	504	11%
OCT-2020	10	59%	1447	30%	5	29%	2430	50%	0	0%	493	10%	0	0%	30	1%	2	12%	495	10%
NOV-2020	8	36%	1548	31%	9	41%	2481	50%	2	9%	482	10%	0	0%	27	1%	3	14%	490	10%
DEC-2020	10	53%	1630	33%	7	37%	2470	49%	2	11%	459	9%	0	0%	27	1%	0	0%	478	10%
JAN-2021	12	80%	1701	34%	3	20%	2466	49%	0	0%	443	9%	0	0%	27	1%	0	0%	469	9%
FEB-2021	14	64%	1775	35%	5	23%	2482	49%	3	14%	420	8%	0	0%	24	0%	0	0%	458	9%
MAR-2021	23	72%	1843	35%	9	28%	2499	48%	0	0%	418	8%	0	0%	24	0%	0	0%	454	9%
APR-2021	15	75%	1904	36%	4	20%	2513	48%	1	5%	412	8%	0	0%	22	0%	0	0%	440	8%

## 2.9 Number of Participants on Entry/Integrase Inhibitors by INGREDIENT

**Definitions:** 

Initial is defined as number of patients whose first ARV treatment with the BC-CfE DTP contains INGREDIENT;

% is calculated as ratio of "Initial" and number of patients whose first treatment is of given CLASS

All is defined as number of patients on ARV treatment which contains INGREDIENT;

% is calculated as ratio of "All" and number of patients whose treatment is of given CLASS



BRITISH COLUMBIA CENTRE for EXCELLENCE in HIV/AIDS



# 2.10 Distribution of Participants in HIV/AIDS Drug Treatment Program by Regimen Class

		sted PI NRTIs		NNRTI NRTIS		egrase NRTIs	Un-boos + 2	sted PI NRTIs		MDRT		Other
MON-YYYY	n	%	n	%	n	%	n	%	n	%	n	%
JAN-2020	1617	21.98	1210	16.44	3562	48.41	87	1.18	56	0.76	826	11.23
FEB-2020	1573	21.46	1154	15.74	3644	49.71	85	1.16	58	0.79	816	11.13
MAR-2020	1540	20.85	1134	15.35	3755	50.83	85	1.15	50	0.68	823	11.14
APR-2020	1522	20.55	1129	15.24	3807	51.39	85	1.15	50	0.67	815	11.00
MAY-2020	1512	20.44	1111	15.02	3831	51.78	83	1.12	50	0.68	811	10.96
JUN-2020	1460	19.80	1085	14.71	3883	52.66	83	1.13	51	0.69	812	11.01
JUL-2020	1424	19.39	1059	14.42	3939	53.64	79	1.08	48	0.65	795	10.83
AUG-2020	1380	18.99	1028	14.14	3948	54.32	78	1.07	51	0.70	783	10.77
SEP-2020	1342	18.52	982	13.55	4003	55.23	76	1.05	52	0.72	793	10.94
OCT-2020	1310	18.00	965	13.26	4067	55.87	76	1.04	51	0.70	810	11.13
NOV-2020	1290	17.52	947	12.87	4143	56.28	75	1.02	49	0.67	857	11.64
DEC-2020	1275	17.31	926	12.57	4164	56.54	71	0.96	49	0.67	880	11.95
JAN-2021	1275	17.23	913	12.34	4201	56.79	68	0.92	46	0.62	895	12.10
FEB-2021	1233	16.69	894	12.10	4233	57.31	66	0.89	51	0.69	909	12.31
MAR-2021	1212	16.27	892	11.98	4284	57.52	64	0.86	51	0.68	945	12.69
APR-2021	1170	15.73	869	11.69	4331	58.24	62	0.83	44	0.59	960	12.91

**Definitions:** 

**n** is number of participants on the specified regimen class in the specified month % is ratio of n and total number of participants on ART in the specified month



BRITISH COLUMBIA CENTRE for EXCELLENCE in HIV/AIDS





### 2.11 Baseline CD4 for Antiretroviral First Starts

MON-YYYY	# of First Starts	# of Pts with CD4 < 100	# of Pts with CD4: 100-199	# of Pts with CD4: 200-349	# of Pts with CD4: 350-500	# of Pts with CD4 > 500	Median CD4
JAN-2020	12	0	2	1	4	4	490
FEB-2020	19	5	1	5	3	5	320
MAR-2020	23	4	0	3	1	10	550
APR-2020	8	0	0	3	0	5	686
MAY-2020	15	1	0	3	4	7	400
JUN-2020	9	1	0	3	4	1	380
JUL-2020	12	3	0	0	2	4	500
AUG-2020	11	3	1	3	2	1	225
SEP-2020	9	3	2	1	0	0	71
OCT-2020	13	2	1	1	3	3	381
NOV-2020	12	0	1	0	2	6	710
DEC-2020	13	3	3	3	0	4	260
JAN-2021	10	1	4	0	1	2	170
FEB-2021	14	0	2	3	4	5	365
MAR-2021	24	4	5	3	5	5	280
APR-2021	9	2	1	1	1	4	370

#### Definitions:

**First Starts** defined as starting ARV treatment in the specified month for the first time (ARV naive) **Baseline CD4** is defined as most recent CD4 test before ARV start









# 2.12 DTP Participants with PVL Measurement within previous five years, and never on ART

MON-YYYY	# of Participants with PVL test	# of Partcipants with PVL test, and never on ART	
JAN-2020	12531	4027	
FEB-2020	12561	4043	
MAR-2020	12561	4033	
APR-2020	12539	4009	
MAY-2020	12529	3997	
JUN-2020	12507	3975	
JUL-2020	12484	3942	
AUG-2020	12452	3918	
SEP-2020	12415	3890	
OCT-2020	12391	3876	
NOV-2020	12405	3877	
DEC-2020	12382	3838	
JAN-2021	12390	3839	
FEB-2021	12382	3833	
MAR-2021	12381	3822	
APR-2021	12370	3809	

#### **Definitions:**

Patients with PVL test are defined as having at leat one PVL test within previous five years, and not reported deceased/moved Never on ART are subset of patients with PVL test, and not being treated with ARVs on or before specified month



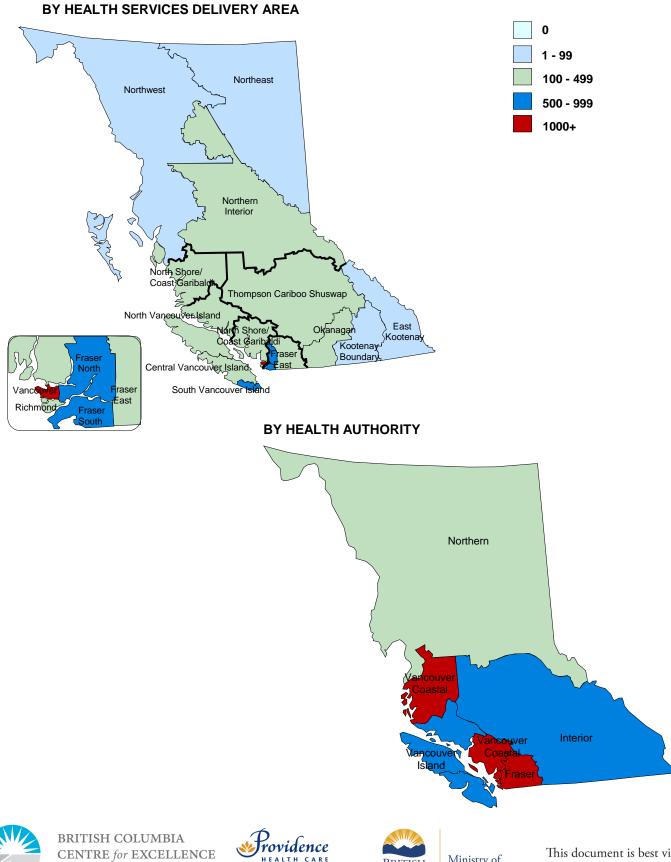
BRITISH COLUMBIA CENTRE for EXCELLENCE in HIV/AIDS







3.1 **Distribution of HIV/AIDS Drug Treatment Program Active Participants** N = 7436 April 2021



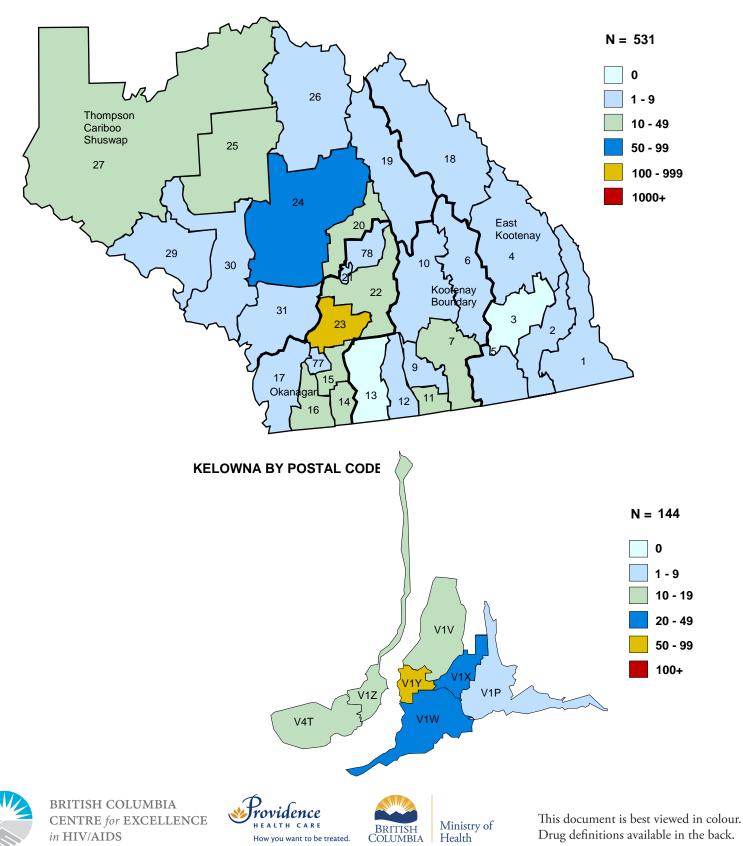
ALTH CARE How you want to be treated.

in HIV/AIDS

Ministry of BRITISH COLUMBIA Health

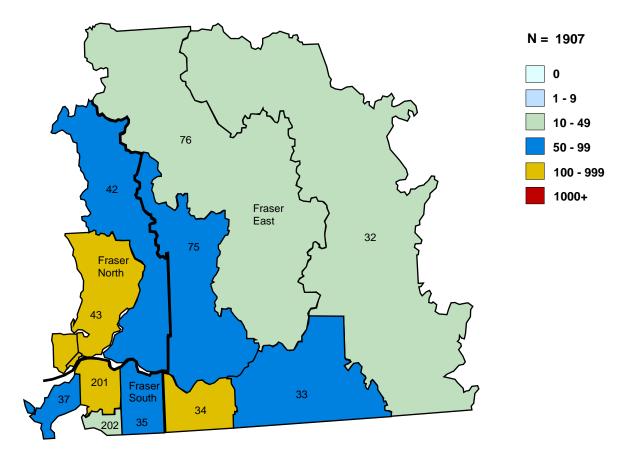
**3.2 Distribution of HIV/AIDS Drug Treatment Program Active Participants** April 2021

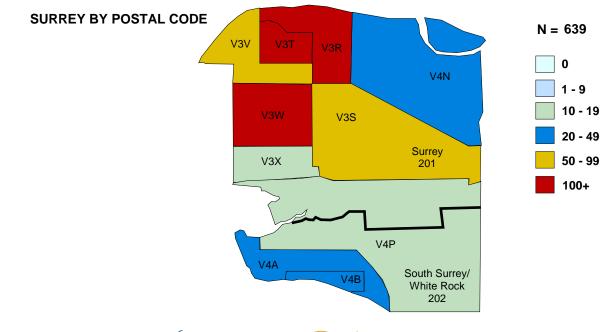
#### INTERIOR HEALTH AUTHORITY BY HEALTH SERVICES DELIVERY AREA/LOCAL HEALTH AREA



3.3 Distribution of HIV/AIDS Drug Treatment Program Active Participants April 2021

FRASER HEALTH AUTHORITY BY HEALTH SERVICES DELIVERY AREA/LOCAL HEALTH AREA







BRITISH COLUMBIA CENTRE for EXCELLENCE in HIV/AIDS

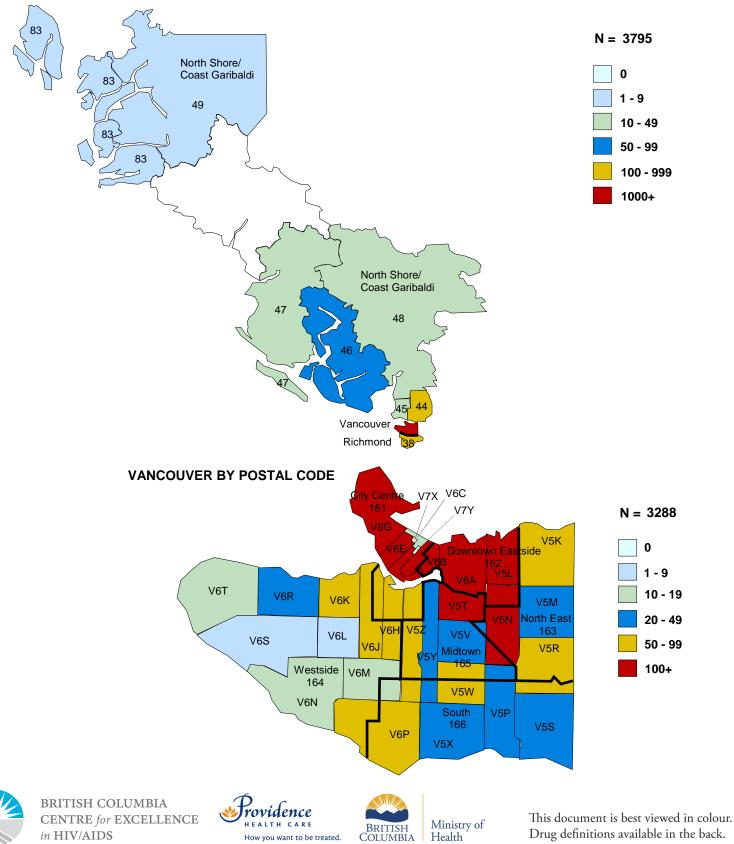




3.4 Distribution of HIV/AIDS Drug Treatment Program Active Participants

April 2021

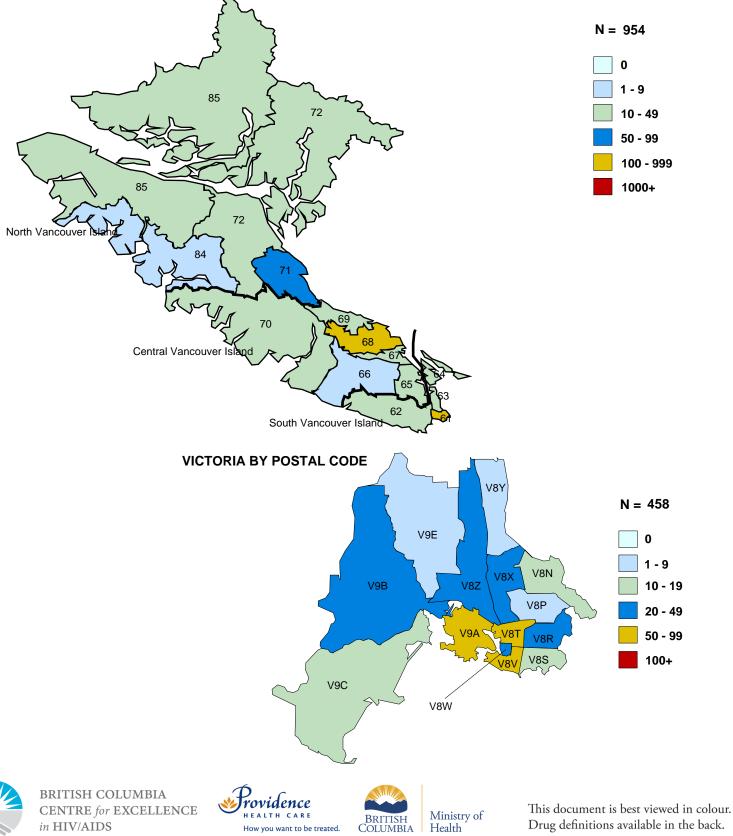
### VANCOUVER COASTAL HEALTH AUTHORITY BY HEALTH SERVICES DELIVERY AREA/LOCAL HEALTH AREA



**Distribution of HIV/AIDS Drug Treatment Program Active Participants** 3.5

April 2021

VANCOUVER ISLAND HEALTH AUTHORITY BY HEALTH SERVICES DELIVERY AREA/LOCAL HEALTH AREA



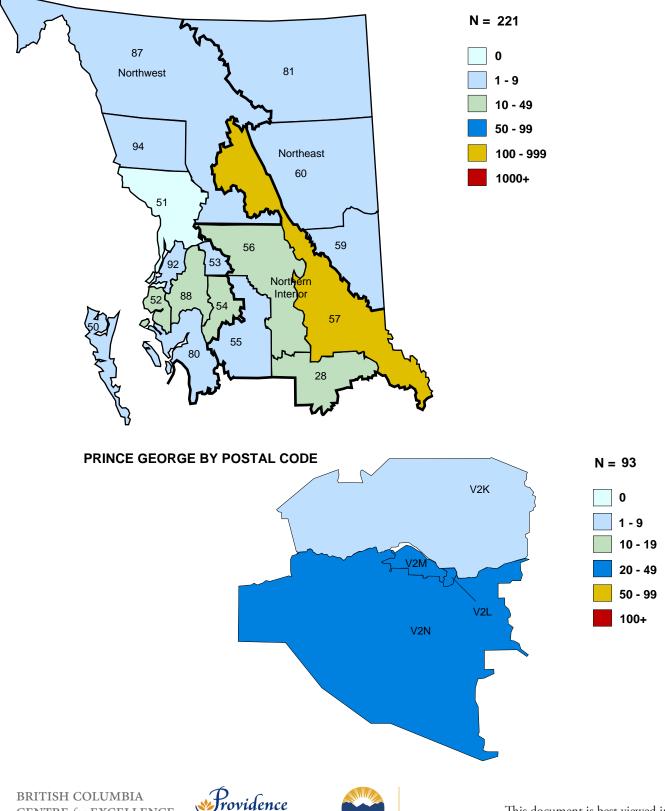
How you want to be treated.

Drug definitions available in the back.

3.6 Distribution of HIV/AIDS Drug Treatment Program Active Participants

April 2021

### NORTHERN HEALTH AUTHORITY BY HEALTH SERVICES DELIVERY AREA/LOCAL HEALTH AREA



BRITISH COLUMBIA CENTRE for EXCELLENCE in HIV/AIDS





## 4.1 Distribution of Participants in BC-CfE Registries by Age and Gender INTERIOR Health Authority

HSDA	Age Group	Alive	Ever treated with ARVs	Currently treated with ARVs
EAST	20-34	6	6	5
KOOTENAY	35-49	10	11	6
	50+	28	40	19
	Total HSDA:	44	57	30
KOOTENAY	0-19	*	*	*
BOUNDARY	20-34	*	*	*
	35-49	*	*	*
	50+	*	*	*
	Total HSDA:	73	98	53
OKANAGAN	0-19	*	*	*
	20-34	*	*	*
	35-49	*	*	*
	50+	*	* * * * * 536 302 19 11	
	Total HSDA:	397	536	treated with ARVs 5 6 19 30 * * * * * * 53 53 * * * 302
THOMPSON/CARIBOO/	20-34	19	19	11
SHUSWAP	35-49	68	74	* * 302 11 47 88 146 531
	50+	111	183	88
	Total HSDA:	198	276	
Total HA:		712	967	531
	Age Group	Alive	Ever treated with ARVs	Currently treated with ARVs
	0-19	*	*	*
	20-34	*	*	*
	35-49	*	*	*
	50+	*	*	*
Total HA:		712	967	531
			Ever	Currently
Gender		Alive	treated with ARVs	treated with ARVs
Male		573	777	
Female		139	190	100
Currently treated with AR	Vs	# of patients	Med Age	Med CD4 Med PVL
Total HA:		531	56	

\* Patient numbers > 0 and < 5 are suppressed for privacy purposes.

#### **Definitions:**

Currently treated with ARVs defined as being on ARV therapy in the specified month Med CD4 and PVL tests defined as most recent tests (as of specified month)



BRITISH COLUMBIA CENTRE for EXCELLENCE in HIV/AIDS





## 4.2 Distribution of Participants in BC-CfE Registries by Treatment Duration INTERIOR Health Authority

	Treatment		Currently
HSDA	Duration	Alive	treated with ARVs
EAST	10 years or more	22	12
KOOTENAY	5 years or more	11	8
	<5 years	11	10
	Total HSDA:	44	30
KOOTENAY	10 years or more	48	32
BOUNDARY	5 years or more	14	10
	<5 years	11	11
	Total HSDA:	73	53
OKANAGAN	10 years or more	245	181
	5 years or more	92	73
	<5 years	60	48
	Total HSDA:	397	302
THOMPSON/CARIBOO/	10 years or more	114	84
SHUSWAP	5 years or more	43	38
	<5 years	41	24
	Total HSDA:	198	146
Total HA:	-	712	531
	Treatment		Currently
	Duration	Alive	treated with ARVs
	10 years or more	429	309
	5 years or more	160	129
	<5 years	123	93
Total HA:		712	531

\* Patient numbers > 0 and < 5 are suppressed for privacy purposes.

**Definitions:** 

**Currently treated with ARVs** defined as being on ARV therapy in the specified month **Treatment Duration** defined as number of years since ARV initiation



BRITISH COLUMBIA CENTRE for EXCELLENCE in HIV/AIDS







## 4.3 Distribution of ARV Prescribing Physicians in BC-CfE Registries INTERIOR Health Authority

HSDA of Physician Residency	# of Physicans ever prescribed ARVs	# of Patients ever treated by Physicians	# of Physicans currently prescribing ARVs	# of Patients currently treated by Physicians
EAST KOOTENAY	50	66	15	25
KOOTENAY BOUNDARY	76	126	26	47
OKANAGAN	226	962	55	288
THOMPSON/CARIBOO/SHUSWAR	D 141	530	37	128
Total:	493	1684	133	488

HSDA of	# of Patients seeking Physician's care	
Patient Residency	out of HA	
EAST KOOTENAY	*	
KOOTENAY BOUNDARY	*	
OKANAGAN	*	
THOMPSON/CARIBOO/SHU	SWAP *	
Total:	108	

\* Patient numbers > 0 and < 5 are suppressed for privacy purposes.

#### **Definitions:**

**Currently prescribing/treated** defined as prescribing/being treated in the previous 6 months **# of Patients seeking Physician out of HA** is defined as patients residing in specified HSDA, but their follow-up physician(s) reside in another HA



BRITISH COLUMBIA CENTRE for EXCELLENCE in HIV/AIDS





## 4.4 Distribution of Participants in BC-CfE Registries by Age and Gender FRASER Health Authority

HSDA	Age Group	Alive	Ever treated with ARVs	Currently treated with ARVs	
FRASER EAST	0-19	6	6	6	
	20-34	31	33	23	
	35-49	96	103	65	
	50+	243	331	187	
	Total HSDA:	376	473	281	
FRASER NORTH	0-19	*	*	*	
	20-34	*	*	*	
	35-49	*	*	*	
	50+	*	*	*	
	Total HSDA:	1068	1448	799	
FRASER SOUTH	0-19	5	5	5	
	20-34	114	116	85	
	35-49	318	354	260	
	50+	579	865	477	
	Total HSDA:	1016	1340	827	
Total HA:		2460	3261	1907	
			Ever	Currently	
	Age Group	Alive	treated with ARVs	treated with ARVs	
	0-19	12	12	12	
	20-34	264	268	182	
	35-49	758	826	583	
	50+	1426	2155	1130	
Total HA:		2460	3261	1907	
			Ever	Currently	
Gender		Alive	treated with ARVs	treated with ARVs	
Male		1857	2492	1460	
Female		603	769	447	
Currently treated with AR	Vs	# of patients	Med Age	Med CD4 Med PV	/L
Total HA:		1907	52	640 35	

#### \* Patient numbers > 0 and < 5 are suppressed for privacy purposes.

**Definitions:** 

Currently treated with ARVs defined as being on ARV therapy in the specified month Med CD4 and PVL tests defined as most recent tests (as of specified month)



BRITISH COLUMBIA CENTRE for EXCELLENCE in HIV/AIDS







## 4.5 Distribution of Participants in BC-CfE Registries by Treatment Duration FRASER Health Authority

	Treatment		Currently
HSDA	Duration	Alive	treated with ARVs
FRASER EAST	10 years or more	229	177
	5 years or more	84	59
	<5 years	63	45
	Total HSDA:	376	281
FRASER NORTH	10 years or more	634	454
	5 years or more	242	196
	<5 years	192	149
	Total HSDA:	1068	799
FRASER SOUTH	10 years or more	608	488
	5 years or more	212	168
	<5 years	196	171
	Total HSDA:	1016	827
Total HA:	1	2460	1907
	Treatment		Currently
	Duration	Alive	treated with ARVs
	10 years or more	1471	1119
	5 years or more	538	423
	<5 years	451	365
Total HA:		2460	1907

#### \* Patient numbers > 0 and < 5 are suppressed for privacy purposes.

**Definitions:** 

**Currently treated with ARVs** defined as being on ARV therapy in the specified month **Treatment Duration** defined as number of years since ARV initiation









### 4.6 Distribution of ARV Prescribing Physicians in BC-CfE Registries FRASER Health Authority

HSDA of Physician Residency	# of Physicans ever prescribed ARVs	# of Patients ever treated by Physicians	# of Physicans currently prescribing ARVs	# of Patients currently treated by Physicians
FRASER EAST	140	508	28	56
FRASER NORTH	254	1591	47	213
FRASER SOUTH	220	1635	50	495
Total:	614	3734	125	764

HSDA of Patient Residency	# of Patients seeking Physician's care out of HA	
FRASER EAST	188	
FRASER NORTH	667	
FRASER SOUTH	457	
Total:	1312	

\* Patient numbers > 0 and < 5 are suppressed for privacy purposes.

#### **Definitions:**

Currently prescribing/treated defined as prescribing/being treated in the previous 6 months

**# of Patients seeking Physician out of HA** is defined as patients residing in specified HSDA, but their follow-up physician(s) reside in another HA



BRITISH COLUMBIA CENTRE for EXCELLENCE in HIV/AIDS





## 4.7 Distribution of Participants in BC-CfE Registries by Age and Gender VANCOUVER COASTAL Health Authority

HSDA	Age Group	Alive	Ever treated with ARVs	Currently treated with ARVs	
NORTH SHORE/	0-19	*	*	*	
COAST GARIBALDI	20-34	*	*	*	
	35-49	*	*	*	
	50+	*	*	*	
	Total HSDA:	343	498	283	
RICHMOND	20-34	35	36	22	
	35-49	45	47	36	
	50+	115	163	90	
	Total HSDA:	195	246	148	
VANCOUVER	0-19	10	10	9	
	20-34	445	460	285	
	35-49	1323	1476	947	
	50+	2911	5050	2123	
	Total HSDA:	4689	6996	3364	
Total HA:		5227	7740	3795	
			Ever	Currently	
	Age Group	Alive	treated with ARVs	treated with ARVs	
	0-19	11	11	10	
	20-34	503	519	323	
	35-49	1449	1613	1047	
	50+	3264	5597	2415	
Total HA:	50+	3264 <b>5227</b>	5597 <b>7740</b>	2415 <b>3795</b>	
Total HA:	50+				
Total HA: Gender	50+		7740	3795	
	50+	5227	7740 Ever	3795 Currently	
Gender	50+	5227 Alive	7740 Ever treated with ARVs	3795 Currently treated with ARVs	
Gender Unknown	50+	5227 Alive 2	7740 Ever treated with ARVs 2	3795 Currently treated with ARVs 0	
Gender Unknown Male		5227 Alive 2 4614	7740 Ever treated with ARVs 2 6790	3795 Currently treated with ARVs 0 3352	

#### \* Patient numbers > 0 and < 5 are suppressed for privacy purposes.

**Definitions:** 

Currently treated with ARVs defined as being on ARV therapy in the specified month Med CD4 and PVL tests defined as most recent tests (as of specified month)



BRITISH COLUMBIA CENTRE for EXCELLENCE in HIV/AIDS







## 4.8 Distribution of Participants in BC-CfE Registries by Treatment Duration VANCOUVER COASTAL Health Authority

	Treatment		Currently
HSDA	Duration	Alive	treated with ARVs
NORTH SHORE/	10 years or more	200	165
COAST GARIBALDI	5 years or more	79	64
	<5 years	64	54
	Total HSDA:	343	283
RICHMOND	10 years or more	115	85
	5 years or more	36	27
	<5 years	44	36
	Total HSDA:	195	148
VANCOUVER	10 years or more	2996	2072
	5 years or more	998	739
	<5 years	695	553
	Total HSDA:	4689	3364
Total HA:	L	5227	3795
	Treatment		Currently
	Duration	Alive	treated with ARVs
	10 years or more	3311	2322
	5 years or more	1113	830
	<5 years	803	643
Total HA:		5227	3795

#### \* Patient numbers > 0 and < 5 are suppressed for privacy purposes.

**Definitions:** 

**Currently treated with ARVs** defined as being on ARV therapy in the specified month **Treatment Duration** defined as number of years since ARV initiation









## 4.9 Distribution of ARV Prescribing Physicians in BC-CfE Registries VANCOUVER COASTAL Health Authority

HSDA of Physician Residency	# of Physicans ever prescribed ARVs	# of Patients ever treated by Physicians	# of Physicans currently prescribing ARVs	# of Patients currently treated by Physicians
NORTH SHORE/COAST GARIBAL	.DI 180	406	53	81
RICHMOND	43	293	8	91
VANCOUVER	638	11113	210	5306
Total:	861	11812	271	5478

HSDA of seek Patient Residency	# of Patients ing Physician's care out of HA	
NORTH SHORE/COAST GARIBALDI	6	
RICHMOND	5	
VANCOUVER	71	
Total:	82	

\* Patient numbers > 0 and < 5 are suppressed for privacy purposes.

#### **Definitions:**

**Currently prescribing/treated** defined as prescribing/being treated in the previous 6 months **# of Patients seeking Physician out of HA** is defined as patients residing in specified HSDA, but their follow-up physician(s) reside in another HA



BRITISH COLUMBIA CENTRE for EXCELLENCE in HIV/AIDS





## 4.10 Distribution of Participants in BC-CfE Registries by Age and Gender VANCOUVER ISLAND Health Authority

			Ever	Currently	
HSDA	Age Group	Alive	treated with ARVs	treated with ARVs	
CENTRAL	0-19	*	*	*	
VANCOUVER	20-34	*	*	*	
ISLAND	35-49	*	*	*	
	50+	*	*	*	
	Total HSDA:	341	487	272	
NORTH	0-19	*	*	*	
VANCOUVER	20-34	*	*	*	
ISLAND	35-49	*	*	*	
	50+	*	*	*	
	Total HSDA:	127	172	103	
SOUTH	20-34	74	78	53	
VANCOUVER	35-49	188	216	149	
ISLAND	50+	494	788	377	
	Total HSDA:	756	1082	579	
Total HA:		1224	1741	954	
			Ever	Currently	
	Age Group	Alive	treated with ARVs	treated with ARVs	
	0-19	*	*	*	
	20-34	*	*	*	
	35-49	*	*	*	
	50+	*	*	*	
Total HA:		1224	1741	954	
			Ever	Currently	
Gender		Alive	treated with ARVs	treated with ARVs	
Male		1011	1437	794	
Female		213	304	160	
Currently treated with	ARVs	# of patients	Med Age	Med CD4 Med P	VL
Total HA:		. 954	55	570 3	5

\* Patient numbers > 0 and < 5 are suppressed for privacy purposes.

**Definitions:** 

Currently treated with ARVs defined as being on ARV therapy in the specified month Med CD4 and PVL tests defined as most recent tests (as of specified month)









## 4.12 Distribution of ARV Prescribing Physicians in BC-CfE Registries VANCOUVER ISLAND Health Authority

HSDA of Physician Residency	# of Physicans ever prescribed ARVs	# of Patients ever treated by Physicians	# of Physicans currently prescribing ARVs	# of Patients currently treated by Physicians
CENTRAL VANCOUVER ISLAND	203	897	78	199
NORTH VANCOUVER ISLAND	151	271	46	74
SOUTH VANCOUVER ISLAND	215	1849	41	557
Total:	569	3017	165	830

HSDA of	# of Patients seeking Physician's care	
Patient Residency	out of HA	
CENTRAL VANCOUVER ISLA	ND 55	
NORTH VANCOUVER ISLAN	D 40	
SOUTH VANCOUVER ISLANI	D 118	
Total:	213	

\* Patient numbers > 0 and < 5 are suppressed for privacy purposes.

#### **Definitions:**

Currently prescribing/treated defined as prescribing/being treated in the previous 6 months

**# of Patients seeking Physician out of HA** is defined as patients residing in specified HSDA, but their follow-up physician(s) reside in another HA



BRITISH COLUMBIA CENTRE for EXCELLENCE in HIV/AIDS





## 4.11 Distribution of Participants in BC-CfE Registries by Treatment Duration VANCOUVER ISLAND Health Authority

	Treatment	<b>.</b>	Currently
HSDA	Duration	Alive	treated with ARVs
CENTRAL	10 years or more	199	161
	5 years or more	75	56
ISLAND	<5 years	67	55
	Total HSDA:	341	272
NORTH	10 years or more	80	66
VANCOUVER	5 years or more	31	21
ISLAND	<5 years	16	16
	Total HSDA:	127	103
SOUTH	10 years or more	445	313
VANCOUVER	5 years or more	157	137
ISLAND	<5 years	154	129
	Total HSDA:	756	579
Total HA:	l.	1224	954
	Treatment		Currently
	Duration	Alive	treated with ARVs
	10 years or more	724	540
	5 years or more	263	214
	<5 years	237	200
Total HA:		1224	954

### \* Patient numbers > 0 and < 5 are suppressed for privacy purposes.

**Definitions:** 

**Currently treated with ARVs** defined as being on ARV therapy in the specified month **Treatment Duration** defined as number of years since ARV initiation







## 4.13 Distribution of Participants in BC-CfE Registries by Age and Gender NORTHERN Health Authority

		Ever	Currently
Age Group	Alive	treated with ARVs	treated with ARVs
20-34	*	*	0
35-49	*	*	10
50+	*	*	12
Total HSDA:	41	52	22
20-34	*	6	0
35-49	*	40	22
50+	*	68	34
Total HSDA:	70	114	56
0-19	6	6	*
20-34	22	24	*
35-49	63	80	*
50+	101	170	*
Total HSDA:	192	280	143
	303	446	221
		Ever	Currently
Age Group	Alive	treated with ARVs	treated with ARVs
0-19	6	6	*
0-19 20-34	6 29	6 33	*
	-		
20-34	29	33	*
20-34 35-49	29 105	33 140	*
20-34 35-49	29 105 163	33 140 267	* * * 221
20-34 35-49	29 105 163	33 140 267 <b>446</b>	* * *
20-34 35-49	29 105 163 <b>303</b>	33 140 267 <b>446</b> Ever	* * * 221 Currently
20-34 35-49	29 105 163 <b>303</b> Alive	33 140 267 <b>446</b> Ever treated with ARVs	* * * 221 Currently treated with ARVs
20-34 35-49	29 105 163 <b>303</b> Alive 187	33 140 267 <b>446</b> Ever treated with ARVs 277	* * 221 Currently treated with ARVs 137
	20-34 35-49 50+ <b>Total HSDA:</b> 20-34 35-49 50+ <b>Total HSDA:</b> 0-19 20-34 35-49 50+ <b>Total HSDA:</b>	20-34       *         35-49       *         50+       *         Total HSDA:       41         20-34       *         35-49       *         50+       *         Total HSDA:       70         0-19       6         20-34       22         35-49       63         50+       101         Total HSDA:       192         35-49       303	20-34       *       *         35-49       *       *         50+       *       *         50+       *       *         Total HSDA:       41       52         20-34       *       6         35-49       *       40         50+       *       68         Total HSDA:       70       114         0-19       6       6         20-34       22       24         35-49       63       80         50+       101       170         Total HSDA:       192       280         303       446       Ever

#### \* Patient numbers > 0 and < 5 are suppressed for privacy purposes.

**Definitions:** 

Currently treated with ARVs defined as being on ARV therapy in the specified month Med CD4 and PVL tests defined as most recent tests (as of specified month)









## 4.14 Distribution of Participants in BC-CfE Registries by Treatment Duration NORTHERN Health Authority

	Treatment		Currently
HSDA	Duration	Alive	treated with ARVs
NORTH EAST	10 years or more	25	*
	5 years or more	10	*
	<5 years	6	*
	Total HSDA:	41	22
NORTH WEST	10 years or more	41	32
	5 years or more	18	14
	<5 years	11	10
	Total HSDA:	70	56
NORTHERN INTERIOR	10 years or more	90	70
	5 years or more	63	44
	<5 years	39	29
	Total HSDA:	192	143
Total HA:		303	221
	Treatment		Currently
	Duration	Alive	treated with ARVs
	10 years or more	156	115
	5 years or more	91	64
	<5 years	56	42
Total HA:		303	221

#### \* Patient numbers > 0 and < 5 are suppressed for privacy purposes.

**Definitions:** 

**Currently treated with ARVs** defined as being on ARV therapy in the specified month **Treatment Duration** defined as number of years since ARV initiation









## 4.15 Distribution of ARV Prescribing Physicians in BC-CfE Registries NORTHERN Health Authority

HSDA of Physician Residency	# of Physicans ever prescribed ARVs	# of Patients ever treated by Physicians	# of Physicans currently prescribing ARVs	# of Patients currently treated by Physicians
NORTH EAST	40	62	3	*
NORTH WEST	81	166	17	*
NORTHERN INTERIOR	117	468	16	*
Total:	238	696	36	226

HSDA of Patient Residency	# of Patients seeking Physician's care out of HA	
NORTH EAST	7	
NORTH WEST	19	
NORTHERN INTERIOR	13	
Total:	39	

\* Patient numbers > 0 and < 5 are suppressed for privacy purposes.

#### **Definitions:**

Currently prescribing/treated defined as prescribing/being treated in the previous 6 months

**# of Patients seeking Physician out of HA** is defined as patients residing in specified HSDA, but their follow-up physician(s) reside in another HA



BRITISH COLUMBIA CENTRE for EXCELLENCE in HIV/AIDS





НА	HSDA	Alive	Ever treated with ARVs	Currently treated with ARVs
INTERIOR	EAST KOOTENAY	6	10	5
	KOOTENAY BOUNDARY	6	9	5
	OKANAGAN	27	43	16
	THOMPSON/CARIBOO/SHUSWAP	25	49	19
	Total HA:	64	111	45
FRASER	FRASER EAST	36	48	26
	FRASER NORTH	54	91	43
	FRASER SOUTH	81	114	62
	Total HA:	171	253	131
VANCOUVER	NORTH SHORE/COAST GARIBALDI	27	50	22
COASTAL	RICHMOND	8	13	5
	VANCOUVER	481	887	382
	Total HA:	516	950	409
VANCOUVER	CENTRAL VANCOUVER ISLAND	51	83	42
ISLAND	NORTH VANCOUVER ISLAND	18	27	14
	SOUTH VANCOUVER ISLAND	40	84	29
	Total HA:	109	194	85
NORTHERN	NORTH EAST	10	14	8
	NORTH WEST	29	62	24
	NORTHERN INTERIOR	73	113	63
	Total HA:	112	189	95
Total:		972	1697	765

### 4.16 Distribution of Aboriginal Participants in BC-CfE Registries by Health Service Delivery Area and Gender

Gender	Alive	Ever treated with ARVs		urrently d with ARVs
Male	613	1089		485
Female	359	608		280
Currently treated with ARVs	# of patients	Med Age	Med CD4	Med PVL
Total:	765	52	510	35

\* Patient numbers > 0 and < 5 are suppressed for privacy purposes.

**Definitions:** 

**Currently treated with ARVs** defined as being on ARV therapy in the specified month **Med CD4 and PVL tests** defined as most recent tests (as of specified month)



BRITISH COLUMBIA CENTRE for EXCELLENCE in HIV/AIDS





### 5.1 Drug Names and Definitions

Abacavir (Ziagen, ABC): a NUCLEOSIDE ANALOG from ViiV Healthcare.

Active: persons in the HIV/AIDS Drug Treatment program that are prescribed one or more drugs in this current month

Amphotericin B (Fungilin): a drug used for treatment of candidiasis and other fungal infections.

Amprenavir (Agenerase, APV): a PROTEASE INHIBITOR from ViiV Healthcare. No longer marketed in Canada.

**Antiretroviral (ARV):** a substance that stops or suppresses the activity of a retrovirus, such as HIV. NUCLEOSIDE ANALOGS and PROTEASE INHIBITORS are examples of antiretroviral drugs.

Atazanavir (Reyataz, ATV): a PROTEASE INHIBITOR from Bristol-Myers Squibb.

**Atovaquone (Mepron):** a medication used to treat pneumocystis carinii pneumonia and, in some cases, toxoplasmosis.

Atripla (ATP): the Bristol-Myers Squibb and Gilead trade name for a tablet containing EFAVIRENZ, TENOFOVIR DF and EMTRICITABINE.

**Azithromycin (Zithromax):** an antibiotic used for the prevention of mycobacterium avium complex (MAC) in people with advanced HIV infection.

Bictegravir: an INTEGRASE INHIBITOR from Gilead Sciences.

**Boosted PI:** a PI and a small (400 mg or less, total daily dose) additional dose or RITONAVIR. The addition of RITONAVIR inhibits metabolism of other PIs and improves their exposure. This may allow for decreased dosing frequency or pill burden and may improve adherence and antiretroviral activity.

**CD4 Cell Count:** the most commonly used marker for assessing the state of the immune system. As CD4 cell count declines, the risk of developing opportunistic infections increases. Normal CD4 cell counts are greater than 800 per cubic millimeter of blood.

**Chemokine Receptor Inhibitor:** a type of ENTRY INHIBITOR designed to prevent HIV entry by blocking the binding site of co-receptors, such as CCR5 or CXCR4.

**Clarithromycin (Biaxin):** an antibiotic used for the treatment of mycobacterium avium complex (MAC). It is also used for preventing MAC in those with advanced HIV infection.

**Cobicistat:** a pharmacokinetic enhancer ("booster") given with other antiretrovirals to improve drug exposure. Cobistat has no anti-HIV activity. It is currently available as a component of STRIBILD, GENVOYA and PREZCOBIX.

**Combination Therapy**: initial combination therapy for HIV contains at least three ANTIRETROVIRALS.

Combivir (CBV): the ViiV Healthcare trade name for a tablet containing both ZIDOVUDINE and LAMIVUDINE.

Complera (CPL): the Gilead trade name for a tablet containing EMTRICITABINE, RILPIVIRINE and TENOFOVIR DF.

**Darunavir (Prezista, DRV):** a PROTEASE INHIBITOR from Janssen that has activity against HIV in treatmentexperienced patients.

**Deceased**: persons enrolled in the HIV/AIDS Drug Treatment program that died in this time period.







Descovy (DSC): the Gilead trade name for a tablet containing EMTRICITABINE and TENOFOVIR AF.

Didanosine (Videx, DDI): a NUCLEOSIDE ANALOG from Bristol-Myers Squibb.

Dolutegravir (Tivicay, DTG): an INTEGRASE INHIBITOR from ViiV Healthcare.

Doravirine: a NON-NUCLEOSIDE REVERSE TRANSCRIPTASE INHIBITOR (NNRTI) from Merck.

**Efavirenz (Sustiva, Auro efavirenz, EFV):** a NON-NUCLEOSIDE REVERSE TRANSCRIPTASE INHIBITOR (NNRTI) from Bristol-Myers Squibb.

**Elvitegravir (EGV):** an INTEGRASE INHIBITOR from Gilead Sciences. It is currently available as a component of STRIBILD.

**Emtricitabine (FTC):** a NUCLEOSIDE ANALOG from Gilead Sciences. It its currently available as a component of TRUVADA and other combinations.

**Enfuvirtide (Fuzeon, T20):** a FUSION INHIBITOR from Hoffman-La Roche that targets the gp41 protein on the surface of HIV. It is administered as a subcutaneous injection.

**Entry Inhibitor:** a drug that inhibits the entry of HIV into cells. Entry inhibitors include FUSION INHIBITORS, CHEMOKINE RECEPTOR INHIBITORS, and attachment inhibitors.

**Etravirine (Intelence, ETV):** a NON-NUCLEOSIDE REVERSE TRANSCRIPTASE INHIBITOR from Janssen that has activity against HIV in treatment-experienced patients.

**Ethambutol (Myambutol):** an antibiotic used in COMBINATION THERAPY for treatment of mycobacterial infections such as tuberculosis and mycobacterium avium complex (MAC).

First started program: a person prescribed their first regimen ever in the HIV/AIDS drug treatment program.

**Fosamprenavir (Telzir, fAPV):** a PROTEASE INHIBITOR from ViiV Healthcare. Fosamprenavir is a PRODRUG of AMPRENAVIR.

Fusion Inhibitor: a type of ENTRY INHIBITOR designed to prevent HIV from fusing with and thereby infecting CD4 cells.

**Genvoya (GNV):** the Gilead trade name for a tablet containing ELVITEGRAVIR, COBICSTAT, EMTRICITABINE and TENOFOVIR AF.

**Granulocyte Colony Stimulating Factor (GCSF, Neupogen):** a natural hormone that stimulates production of granulocytes, a type of white blood cell (leukocyte).

**Health Authority:** refers to the five (Interior, Fraser, Northern, Vancouver Coastal, Vancouver Island) health authorities created by the BC Ministry of Health.

Inactive: persons no longer dispensed drugs through the HIV/AIDS Drug Treatment program this current month.

**Integrase Inhibitor:** a drug that blocks integrase, a protein that HIV needs to enter cells and produce copies of itself, from working.

Kivexa (KIV): the ViiV Healthcare's trade name for a tablet containing both ABACAVIR and LAMIVUDINE.

Lamivudine (3TC): a NUCLEOSIDE ANALOG from ViiV Healthcare with activity against HIV and hepatitis B.

Lopinavir (Kaletra, LPV/r): a PROTEASE INHIBITOR from Abbott Laboratories. Kaletra is a combination of lopinavir and a low dose of RITONAVIR, a drug that improves blood levels of lopinavir.



BRITISH COLUMBIA CENTRE for EXCELLENCE in HIV/AIDS







### Monthly Report

**Maraviroc (Celsentri, MVC):** a CHEMOKINE RECEPTOR INHIBITOR from ViiV Healthcare that inhibits HIV entry by blocking the binding site of the CCR5 co-receptor.

Median (MED) age: median age of participants in the HIV/AIDS Drug Treatment program in that time period.

MDRT: see MULTIPLE DRUG RESCUE THERAPY

**Moved out of BC:** a person in the HIV/AIDS Drug Treatment program that is no longer in the program, because they moved out of BC in this time period.

**Moxifloxacin:** a fluoroquinolone antibiotic that is used for treatment of mycobacterium avium complex which is resistant to clarithromycin.

**Multiple Drug Rescue Therapy (MDRT or Mega-HAART)**: the use of five or more antiretrovirals to treat HIV, typically some or all of which have been used previously by the individual.

Nelfinavir (Viracept, NFV): a PROTEASE INHIBITOR from ViiV Healthcare.

**Net change:** the net increase or decrease in persons enrolled in the HIV/AIDS Drug Treatment Program from the previous time period.

**Nevirapine (Viramune, NVP):** a NON-NUCLEOSIDE REVERSE TRANSCRIPTASE INHIBITOR (NNRTI) from Boehringer Ingelheim.

NNRTI: see NON-NUCLEOSIDE REVERSE TRANSCRIPTASE INHIBITOR.

NNRTI / no PI: a combination therapy regimen of four or fewer antiretroviral drugs, including an NNRTI, but no PIs.

**Non-Nucleoside Reverse Transcriptase Inhibitor (NNRTI):** a member of a class of compounds, including DELAVIRDINE, NEVIRAPINE, EFAVIRENZ and ETRAVIRINE that acts to directly combine with and block the action of HIV's reverse transcriptase enzyme.

#### NRTI: see NUCLEOSIDE ANALOG.

**Nucleoside Analog (Nucleoside Analog Reverse Transcriptase Inhibitor, NRTI):** a type of ANTIVIRAL drug whose structure constitutes a defective version of a natural nucleoside. Nucleoside analogs may take the place of the natural nucleosides, blocking the completion of a viral DNA chain during infection of a new cell by HIV. The HIV enzyme reverse transcriptase is more likely to incorporate nucleoside analogs into the DNA it is constructing than is the DNA polymerase that cells normally use for DNA construction.

**Nucleotide Analog:** ANTIVIRAL compounds that function exactly like NUCLEOSIDE ANALOGS but are preactivated through the addition of a phosphate group during their synthesis. This phosphorylation is supposed to enhance the drug levels and activity achieved within cells.

Octreotide Acetate (Sandostatin): a drug used to treat chronic refractory diarrhea.

Odefsey (ODF): the Gilead trade name for a tablet containing RILPIVIRINE, EMTRICITABINE and TENOFOVIR AF.

**One or more PI:** a combination therapy regimen of four or fewer antiretroviral drugs, including one unboosted PI or 2 or more PIs with or without a small (400 mg or less, total daily dose) additional dose of RITONAVIR.

**Other:** an antiretroviral regimen in the HIV/AIDS Drug Treatment program other than NNRTI/no PI, boosted PI, 1 or more PIs or MDRT-based regimens (eg. Triple Nucleoside regimens).

**Paromomycin (Humatin):** an antibiotic used to treat infections caused by intestinal parasites, including AIDS-related cryptosporidiosis.



BRITISH COLUMBIA CENTRE for EXCELLENCE in HIV/AIDS





**Pentamidine:** an antiprotozoal drug used in aerosol form as a preventative against pneumocystis carinii pneumonia (PCP).

PI: see PROTEASE INHIBITOR.

**Prezcobix (PZC):** the Janssen trade name for a tablet containing DARUNAVIR and COBICISTAT.

Prodrug: a compound that is converted within the body into the active form that has medical effects.

**Protease Inhibitor:** a drug that binds to and blocks HIV protease from working, thus preventing the production of new functional viral particles.

Raltegravir (RGV, Isentress): an INTEGRASE INHIBITOR from Merck.

**Restarted/ changed therapy (Tx):** a person in the HIV/AIDS Drug Treatment program that was either CURRENTLY OFF THERAPY and now has been prescribed a new regimen or a person who has changed regimens.

**Rifabutin (Mycobutin):** an oral drug used to prevent mycobacterium avium complex (MAC) in people with advanced HIV infection. Rifabutin is also used in combination with other drugs for the treatment of active MAC infections.

**Rilpivirine (Edurant, RPV):** a NON-NUCELOSIDE REVERSE TRANSCRIPTASE INHIBITOR (NNRTI) from Janssen.

**Ritonavir (Norvir, RTV):** a PROTEASE INHIBITOR from Abbott. Ritonavir is commonly used to inhibit the liver enzyme metabolism of other protease inhibitors and improve their blood exposure ("booster").

Saquinavir (Invirase, SQV): a PROTEASE INHIBITOR from Hoffman-La Roche.

Stavudine (Zerit, d4T): a NUCLEOSIDE ANALOG from Bristol-Myers Squibb.

**Stopped all therapies (Tx):** a person in the HIV/AIDS Drug Treatment program that stopped all therapies in this time period and is now CURRENTLY OFF THERAPY.

**Stribild (STR):** the Gilead trade name for a tablet containing ELVITEGRAVIR, COBICISTAT, EMTRICITABINE and TENOFOVIR DF.

**Tenofovir alafenamide (Tenofovir AF, TAF):** a NUCLEOTIDE ANALOG from Gilead Sciences with activity against HIV. It is currently available as a component of DESCOVY and GENVOYA.

**Tenofovir disoproxil fumarate (Viread, Tenofovir DF, TDF):** a NUCLEOTIDE ANALOG from Gilead Sciences with activity against HIV and hepatitis B.

**Tipranavir (Aptivus, TPV):** a PROTEASE INHIBITOR from Boehringer Ingelheim that has activity against HIV in treatment-experienced patients.

**Triple Therapy:** the use of three drugs, most often a PROTEASE INHIBITOR or NON-NUCLEOSIDE ANALOG with two NUCLEOSIDE ANALOGS, in the treatment of HIV.

**Triumeq (TRQ):** the ViiV Healthcare's trade name for a tablet containing DOLUTEGRAVIR, ABACAVIR and LAMIVUDINE.

Trizivir (TRZ): the ViiV Healthcare's trade name for a tablet containing ABACAVIR, ZIDOVUDINE and LAMIVUDINE.

Truvada (TRU): the Gilead trade name for a tablet containing TENOFOVIR DF and EMTRICITABINE.









Valganciclovir: an antiviral drug used to treat cytomegalovirus (CMV) retinitis.

**Viral Load:** the amount of HIV RNA per unit of blood plasma. An indicator of virus concentration and reproduction rate. HIV viral load is employed as a measure of the success of antiretroviral therapy.

**Zidovudine (Retrovir, AZT):** a NUCLEOSIDE ANALOG from ViiV Healthcare. AZT is also approved for preventing maternal-fetal HIV transmission.



BRITISH COLUMBIA CENTRE for EXCELLENCE in HIV/AIDS



